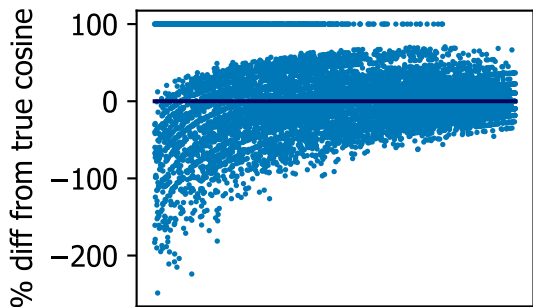


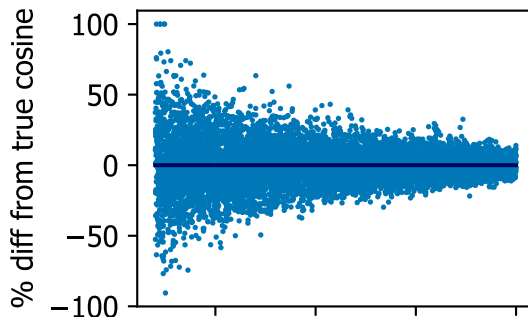
Estimated cosine similarity for various scale factors

FMH Scale Factor 0.0001



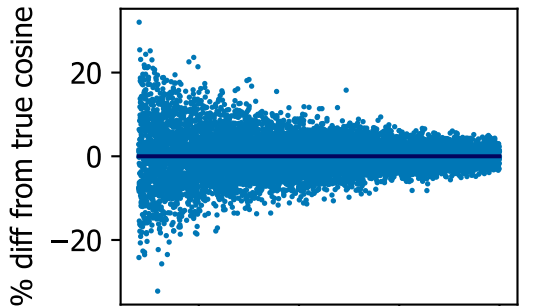
Num elements in one set

FMH Scale Factor 0.001



Num elements in one set

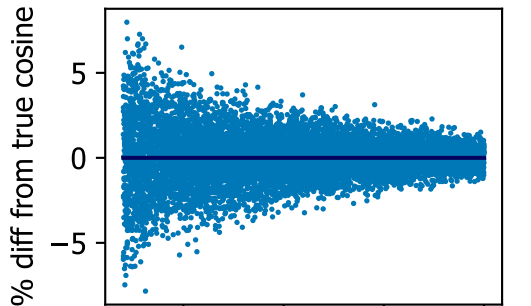
FMH Scale Factor 0.01



25000 50000 75000 100000

Num elements in one set

FMH Scale Factor 0.1



25000 50000 75000 100000

Num elements in one set