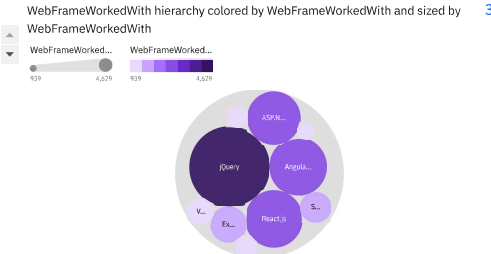
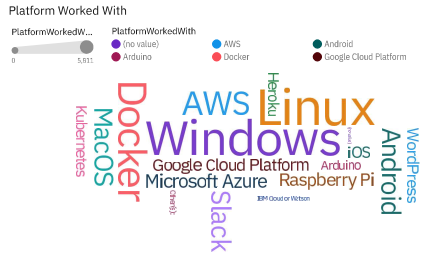
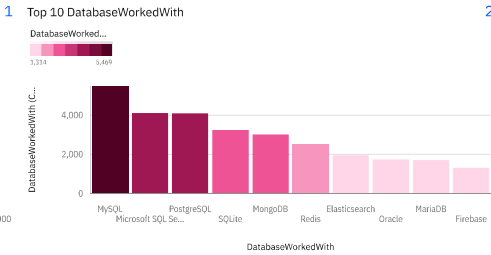
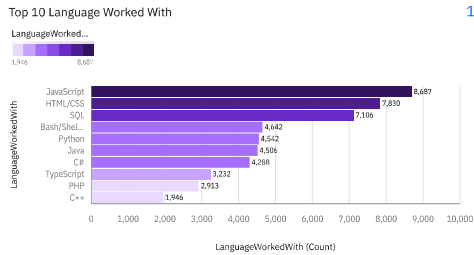
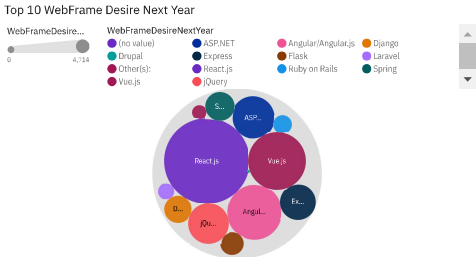
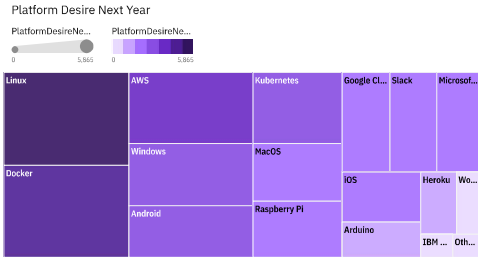
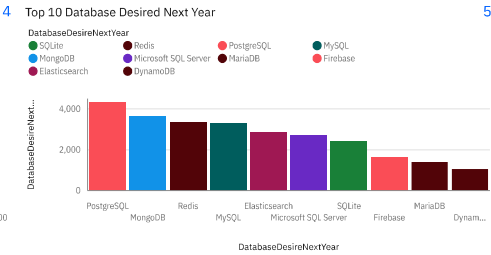
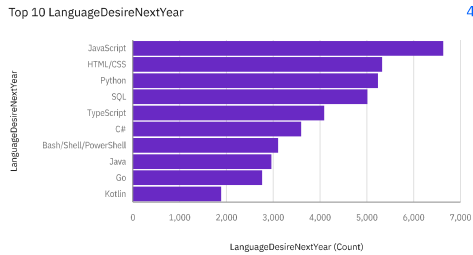


Current Technology Usage



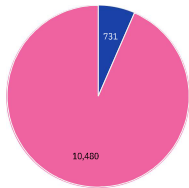
Future Technology Trend



Demographics

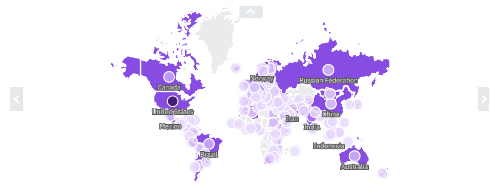
Respondent by Gender

Gender  
Woman Man

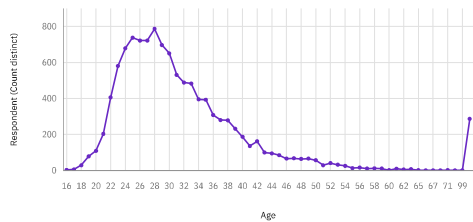


Respondent Count for Countries

Respondent (Count)  
1 1,137

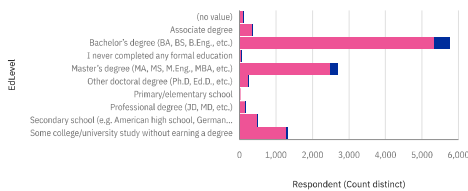


Respondent Count by Age



Respondent Count by Gender and Formal Education Level

Gender  
Man Woman



**Filter(s) applied to the visualization(s):**

- Widget 1**  
LanguageWorkedWith Top 10
- Widget 2**  
DatabaseWorkedWith Top 10
- Widget 3**  
WebFrameWorkedWith Top 10
- Widget 4**  
LanguageDesireNextYear Top 10
- Widget 5**  
DatabaseDesireNextYear Top 10
- Widget 6**  
Gender Includes: Man, Woman
- Widget 7**  
Gender Includes: Man, Woman