

HR Data Analytics Dashboard

Associates
Degree

Bachelor's
Degree

Doctoral
Degree

High School

Master's
Degree

Overall Employees

233

Attrition

37

Attrition

15.88%

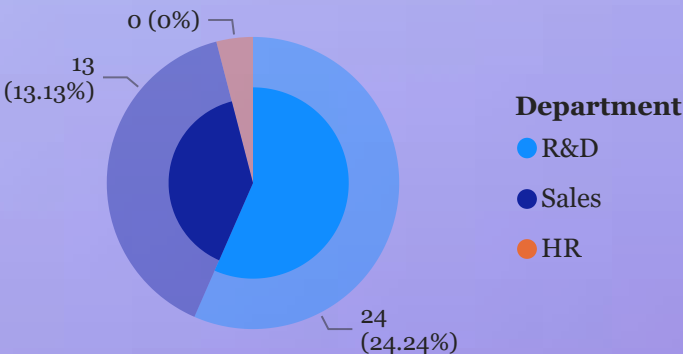
Active Employee

196

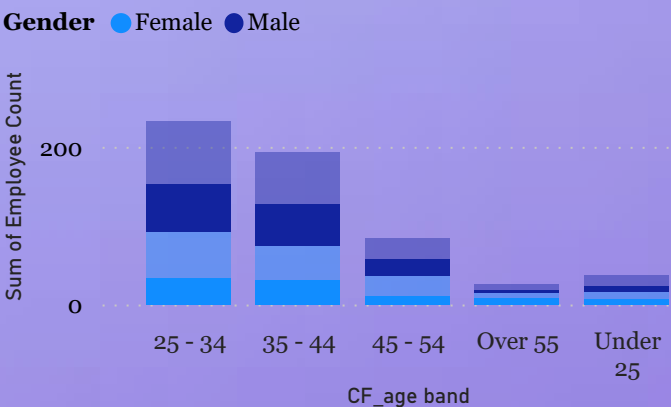
Average Age

37

Department wise Attrition



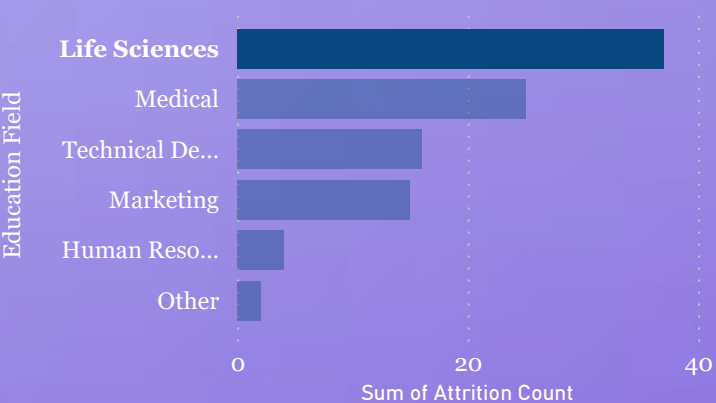
Number of Employee by Age Group



Job Satisfaction Rating

Job Role	1	2	3	4	Total
Healthcare Representative	5	2	6	11	24
Human Resources	1	1	2	3	7
Laboratory Technician	9	8	15	16	48
Manager	2	5	3	6	16
Manufacturing Director	1	10	9	6	26
Research Director	3	3	3	5	14
Research Scientist	9	9	16	17	51
Sales Executive	8	8	15	9	40

Education Field Wise Attrition



Attrition Rate by Gender for Different Age Group

