

UPGRADE

CREATE SURVEY

mairead_manifo...



PAID FEATURE

Export your survey data in .PDF, .XLS, .CSV, .PPTX, or SPSS format.

Upgrade

[Learn more »](#)

Data Analytics Student Survey

0

→ COLLECT RESPONSES → **ANALYZE RESULTS** → PRESENT RESULTS

RESPONDENTS: 18 of 18

ADD TO DASHBOARD ▼

SAVE AS ▼

QUESTION SUMMARIES

INSIGHTS AND DATA TRENDS

INDIVIDUAL RESPONSES

Page 1

Q1

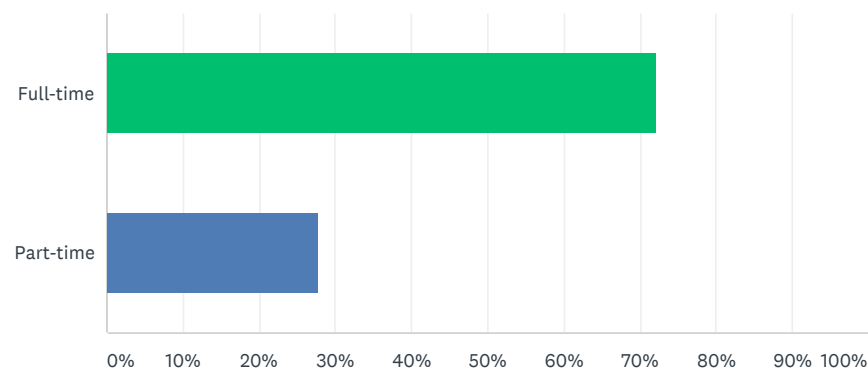


Customize

Save as ▼

Are you working full-time or part-time?

Answered: 18 Skipped: 0



ANSWER CHOICES

▼ Full-time

▼ Part-time

TOTAL

▼ RESPONSES

72.22%

27.78%

18

5

18



EXPORTS



PAID FEATURE

Export your survey data in .PDF, .XLS, .CSV, .PPTX, or SPSS format.

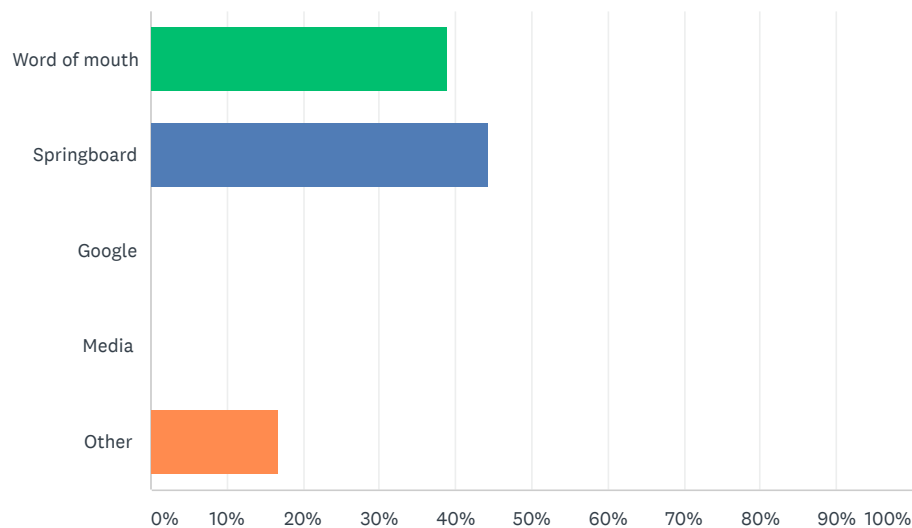
[Upgrade](#)[Learn more »](#)

Q2

[Customize](#)[Save as ▼](#)

How did you hear about the NCIRL online Data Analytics course?

Answered: 18 Skipped: 0



ANSWER CHOICES

RESPONSES

▼ Word of mouth	38.89%	7
▼ Springboard	44.44%	8
▼ Google	0.00%	0
▼ Media	0.00%	0
▼ Other	16.67%	3
TOTAL		18



Q3

[Customize](#)[Save as ▼](#)



EXPORTS



PAID FEATURE

Export your survey data in .PDF, .XLS, .CSV, .PPTX, or SPSS format.

Upgrade

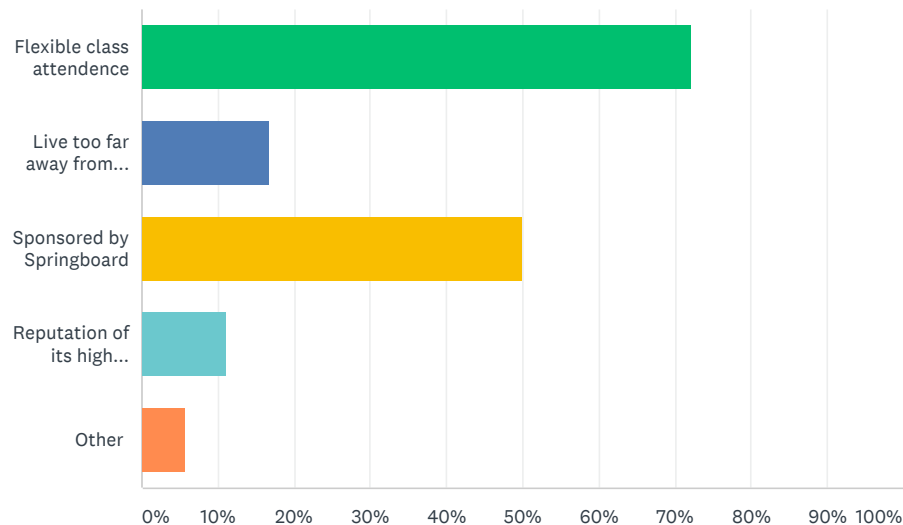
[Learn more »](#)

Customize

Save as

Why did you choose to do this course online

Answered: 18 Skipped: 0



ANSWER CHOICES

RESPONSES

Flexible class attendance	72.22%	13
Live too far away from college to travel, so online was preferable	16.67%	3
Sponsored by Springboard	50.00%	9
Reputation of its high quality	11.11%	2
Other	5.56%	1

Total Respondents: 18

Q4



Save as



What do you like most about doing this course online?



Answered: 1/ Skipped: 1



EXPORTS



PAID FEATURE

Export your survey data in .PDF, .XLS, .CSV, .PPTX, or SPSS format.

[Upgrade](#)[Learn more »](#)**RESPONSES (17)**

WORD CLOUD

TAGS (0)



Sentiments: OFF

NEW!

Introducing Sentiment Analysis

Detect the feeling and sentiment behind written responses.

Try it![Upgrade](#)[Watch a demo](#)

Filter: by tag ▼

Showing **17** responses

5/9/2020 3:28 PM

[View respondent's answers](#)[Add tags ▼](#)

Interesting subjects and professional staff

5/9/2020 3:23 PM

[View respondent's answers](#)[Add tags ▼](#)

Ease of doing it at home

5/9/2020 3:19 PM

[View respondent's answers](#)[Add tags ▼](#)

Flexibility

5/9/2020 3:19 PM

[View respondent's answers](#)[Add tags ▼](#)

Flexibility and convenience of the course

5/9/2020 2:17 PM

[View respondent's answers](#)[Add tags ▼](#)

Q5



Save



What do you not like about doing this course online?

Answered: 17 Skipped: 1

RESPONSES (17)

WORD CLOUD

TAGS (0)

 Sentiments: OFF 

NEW!

Introducing Sentiment Analysis

Detect the feeling and sentiment behind written responses.

Try it!

Upgrade

Watch a demo



Filter: by tag ▼

Search responses



Showing 17 responses

5/9/2020 3:28 PM

[View respondent's answers](#)

Add tags ▼



Group projects

5/9/2020 3:23 PM

[View respondent's answers](#)

Add tags ▼



Difficult to get feedback from lecturers

5/9/2020 3:19 PM

[View respondent's answers](#)

Add tags ▼



The classes - they tended to move slowly and get bogged down in single ppl having problems

5/9/2020 3:19 PM

[View respondent's answers](#)

Add tags ▼



The quality of teaching is variable.

5/9/2020 2:17 PM

[View respondent's answers](#)

Add tags ▼

Q6



Customize

Save as ▼

EXPORTS



PAID FEATURE

Export your survey data in .PDF, .XLS, .CSV, .PPTX, or SPSS format.

Upgrade

[Learn more »](#)



EXPORTS



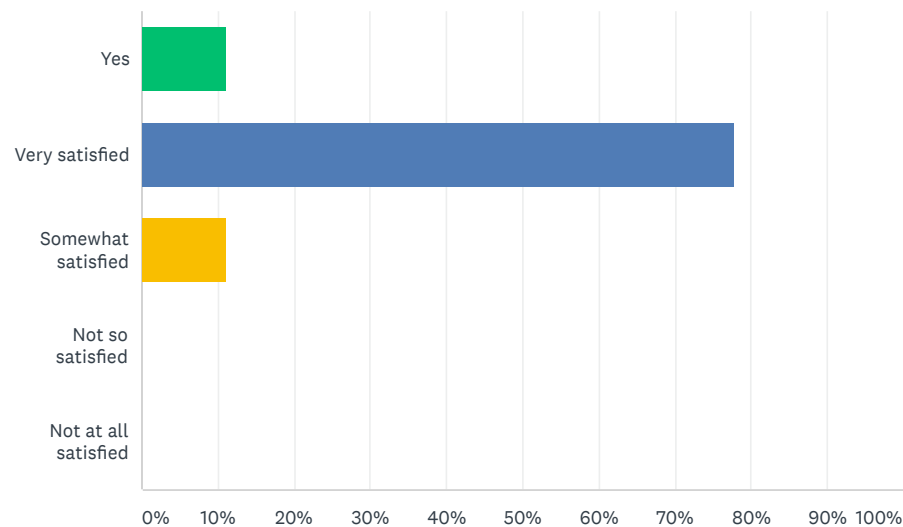
PAID FEATURE

Export your survey data in .PDF, .XLS, .CSV, .PPTX, or SPSS format.

[Upgrade](#)[Learn more »](#)

How satisfied are you with this course?

Answered: 18 Skipped: 0



ANSWER CHOICES

RESPONSES

▼ Yes	11.11%	2
▼ Very satisfied	77.78%	14
▼ Somewhat satisfied	11.11%	2
▼ Not so satisfied	0.00%	0
▼ Not at all satisfied	0.00%	0
TOTAL		18

Q7

[Save as](#)

Anything else you'd like to share?

Answered: 3 Skipped: 15



EXPORTS

PAID FEATURE

Export your survey data in .PDF, .XLS, .CSV, .PPTX, or SPSS format.

Upgrade

Learn more »

NEW!

Introducing Sentiment Analysis

Detect the feeling and sentiment behind written responses.

Watch a demo

Try it!

Upgrade

RESPONSES (3)

WORD CLOUD

TAGS (0)

Sentiments: OFF

Filter: by tag

Search responses

Showing 3 responses

☐

A lot of time is wasted on assessments on non-core tasks, e.g. looking for a dataset. There should be more direct assistance with these elements.

5/10/2020 3:40 PM

View respondent's answers

Add tags

☐

Great course. Eugene was the best.

5/9/2020 5:57 PM

View respondent's answers

Add tags

☐

The pace of the course is quite demanding but well supported by the College

5/9/2020 3:58 PM

View respondent's answers

Add tags



EXPORTS



PAID FEATURE

Export your survey data in .PDF, .XLS, .CSV, .PPTX, or SPSS format.

[Upgrade](#)[Learn more »](#)