

























		Demographic data and estimates						Area, Density, Capital City		
			Population Mid-2002 (millions)	Projected Population (millions) 2025	Percent of Population of Age		Life Expectancy at Birth (years)	Area of Countries (square miles)	Pop. per Square Mile	Capital City
		WORLD	6,215	7,859	30	7	67	51,789,601	120	
		MORE DEVELOPED	1,197	1,249	18	15	76	19,814,584	60	
		LESS DEVELOPED	5.018	6,61	33	5	65	31,975,017	157	
AFRICA		Egypt	71.2	96.1	36	4	66	386,66	184	Cairo
		Nigeria	129.9	204.5	44	3	52	356,668	364	Abuja
		Ethiopia	67.7	117.6	44	3	52	426,371	159	Addis Ababa
		Tanzania	37.2	59.8	45	3	52	364,9	102	Dodoma
		Congo, Dem. Rep. of	55.2	106.0	48	3	49	905,351	61	Kinshasa
		South Africa	43.6	35.1	34	5	51	471,444	93	Pretoria
AMERICA		Canada	31.3	36.0	19	13	79	3,849,670	8	Ottawa
		United States	287.4	346.0	21	13	77	3,717,796	77	Washington, DC
		Mexico	101.7	131.7	33	5	75	756,062	135	Mexico City
		Argentina	36.5	47.2	28	10	74	1,073,514	34	Buenos Aires
		Brazil	173.8	219.0	30	6	69	3,300,154	53	Brasilia
		Colombia	43.8	59.7	33	5	71	439,734	100	Bogota
ASIA	Australia & Oceania		32	40	25	10	75	3,306,741	10	
		Bangladesh	133.6	177.8	40	3	59	55,598	2,403	Dhaka
		India	1,049.5	1,363.0	36	4	63	1,269,340	827	New Delhi
		Pakistan	143.5	242.1	42	4	63	307,375	467	Islamabad
		Indonesia	217.0	281.9	31	5	68	735,355	295	Jakarta
		Philippines	80.0	115.5	37	4	68	115,83	691	Manila
EUROPA		Vietnam	79.7	104.1	31	6	68	128,066	622	Hanoi
		China	1,280.7	1,454.7	23	7	71	3,696,100	347	Beijing
		Japan	127.4	121.1	14	18	81	145,869	873	Tokyo
		United Kingdom	60.2	64.8	19	16	78	94,548	637	London
		France	59.5	64.2	19	16	79	212,934	279	Paris
		Germany	82.4	78.1	16	16	78	137,83	598	Berlin
		Russia	143.5	129.1	18	13	65	6,592,819	22	Moscow
		Italy	58.1	57.5	14	19	80	116,32	499	Rome