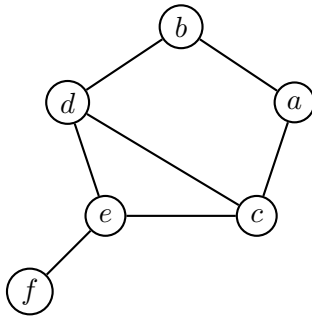
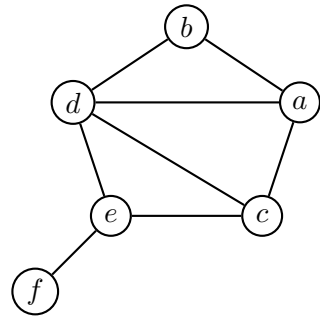




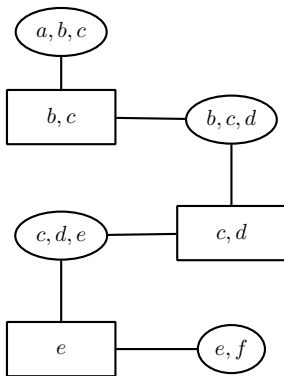
(a) Observational Data



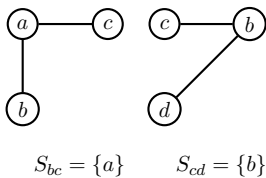
(b) Undirected Independence Graph



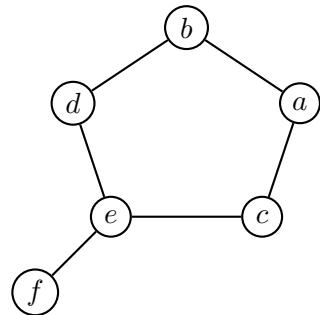
(c) Triangulation



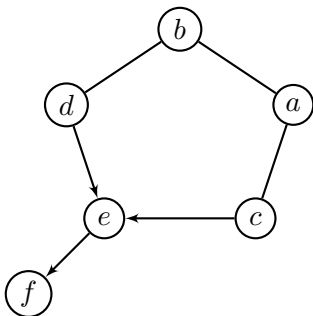
(d) p -Separation Tree



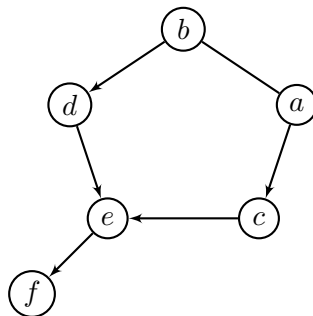
(e) Local Skeleton Recovery



(f) Global Skeleton Recovery



(g) AMP CG Recovery



(h) Largest Deflagged Graph Recovery

Figure 1: An overview of LCD-AMP's steps for learning the structure of the largest deflagged AMP CG from a faithful distribution.