

# Credit Card Transaction Report

Total Revenue

55M

Total Interest

8M

Transaction Count

656K

Amount

45M

Card Category

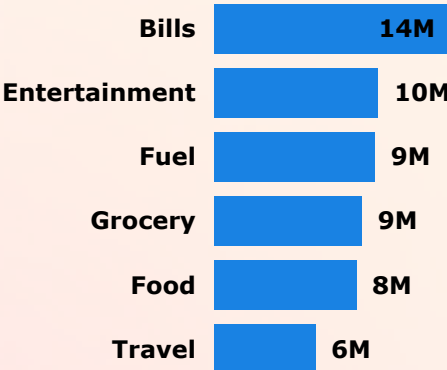
Revenue

Total Transaction Amt

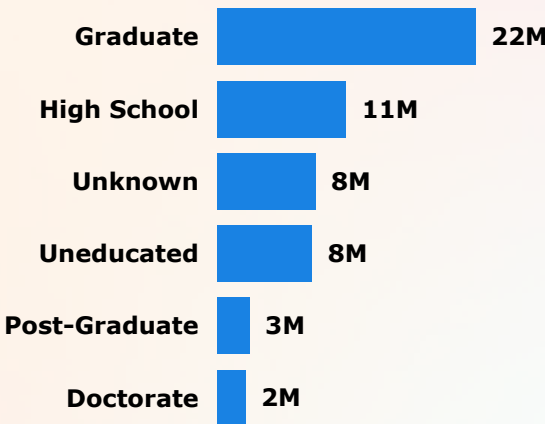
Interest Earned

Platinum	1135608	953314	161629
Gold	2454072	2024078	373784
Silver	5586332	4586746	812081
Blue	46139398	36957875	6495888
Total	55315410	44522013	7843382

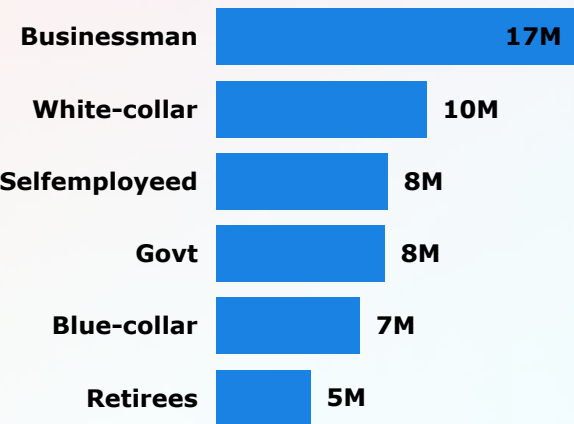
## Revenue by Expenditure type



## Revenue by Education



## Revenue by Job



Week Start Date

All

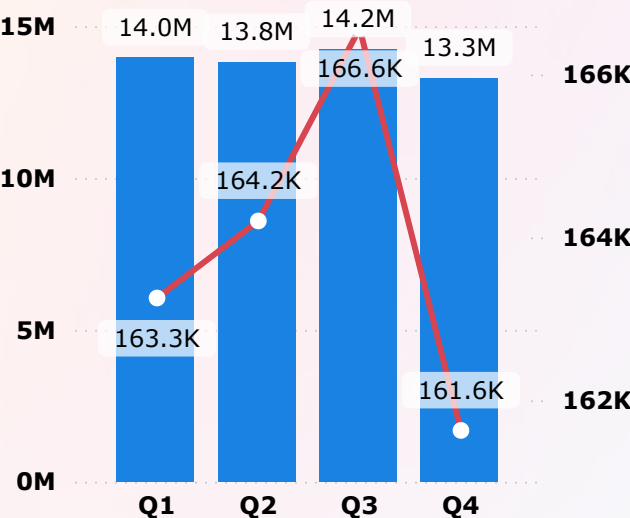
Q4

Q3

Q2

Q1

## QTR and total transaction amount



F

M

Silver

Gold

Blue


Platinum

Medium

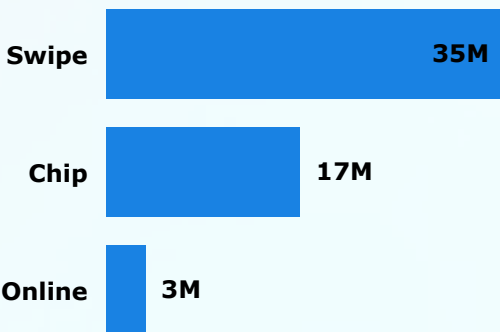
Low

High

## Transaction by Card



## Revenue by Chip



# Credit Card Customer Report

Total  
Revenue

55M

Total Interest

8M

Income

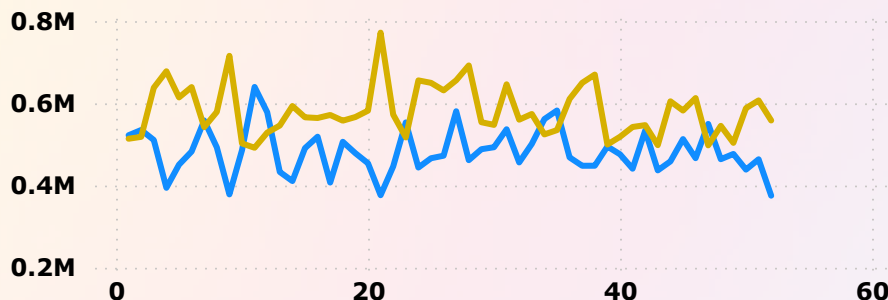
576M

CSS

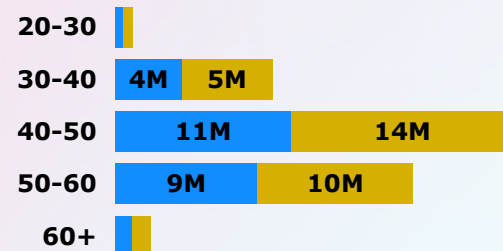
3.19

Customer_Job	Revenue	Income	Interest Earned
Businessman	17387832	186959919	2539390
White-collar	10114656	103930055	1441074
Govt	8111701	88773989	1160016
Selfemployeed	8261758	75313288	1119742
Blue-collar	6904279	72262158	952801
Retirees	4535184	48675030	630359
Total	55315410	575914439	7843382

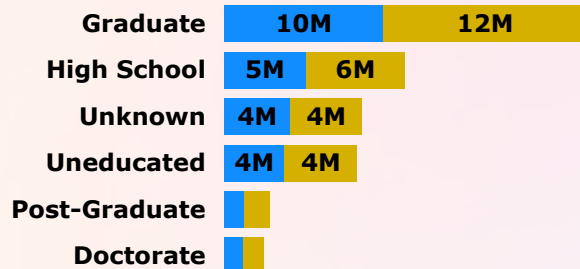
## Revenue by Week



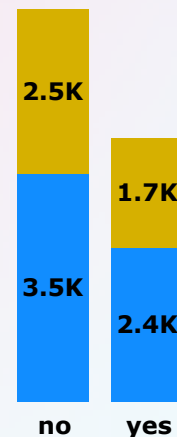
## Revenue by Age Group



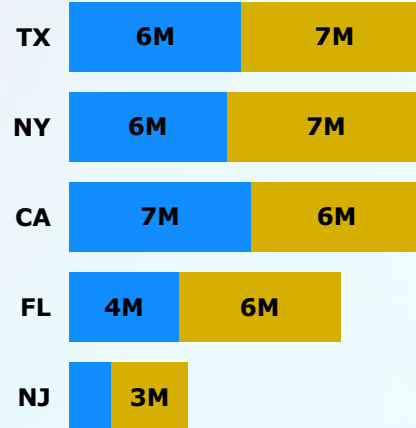
## Revenue by Education Level



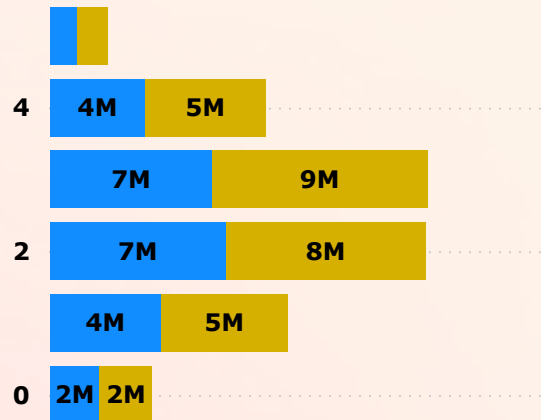
## Client Having car



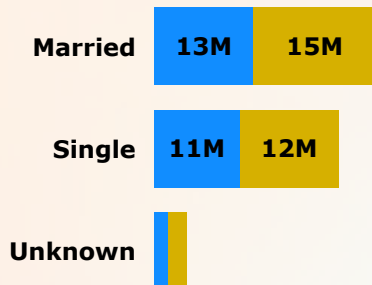
## Revenue by State





## Revenue by Dependent



## Revenue by Marital Status



## Revenue by Income Group



Silver Blue Gold Platinum

Medium Low High