

FAMILY LEAVE CHALLENGE

Select the Gender -->
Get the insight of best industries and company to
work on basis of maternity and paternity leaves.



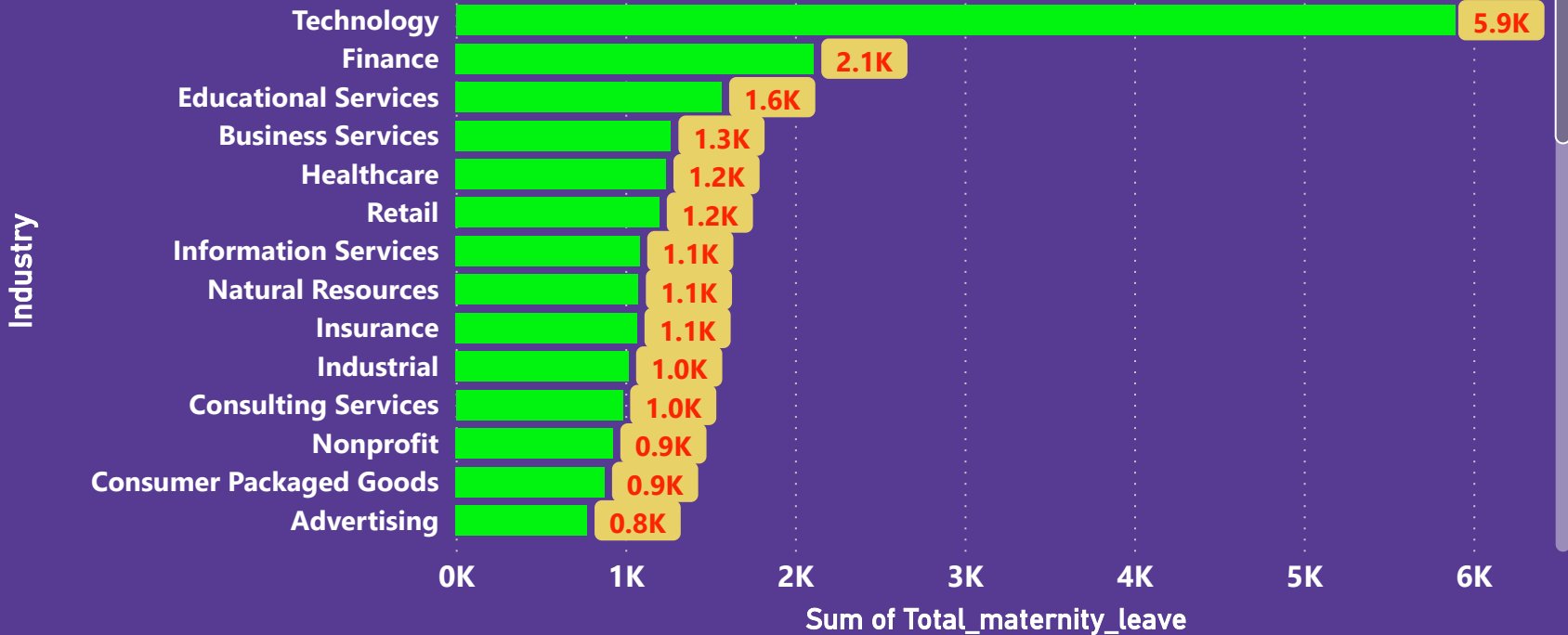
Industry	Avg. paid Maternity leave	Average Unpaid maternity leave
<div>+ Accounting Services</div>	11.85	12.25
<div>+ Advertising</div>	9.41	5.52
<div>+ Aerospace</div>	10.00	6.11
<div>+ Arts & Entertainment</div>	10.14	7.60
<div>+ Automotive</div>	7.91	4.16
<div>+ Business Services</div>	10.16	6.66
<div>+ Computer & Network Security</div>	13.00	0.00
<div>+ Computer Software</div>	12.00	5.00

Industry

Sub-Industry

Company

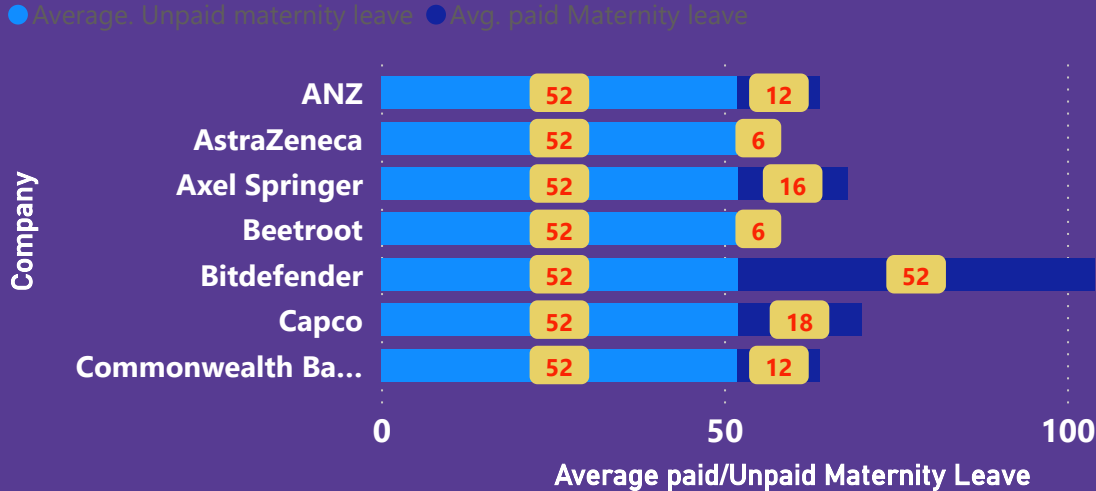
Total maternity leaves



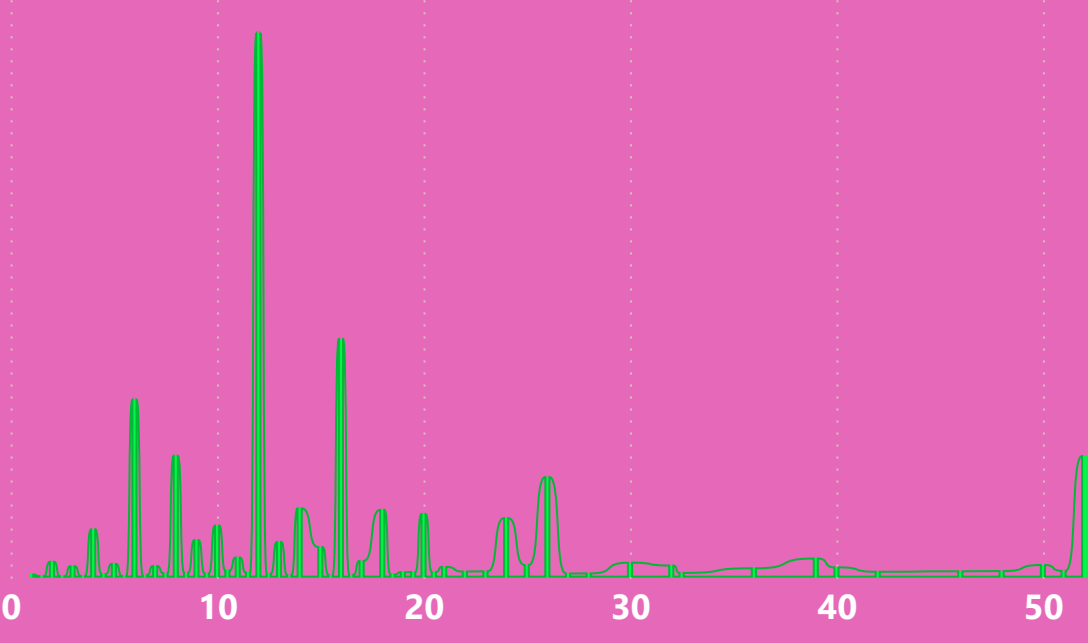
Average. Unpaid maternity leave

Avg. paid Maternity leave

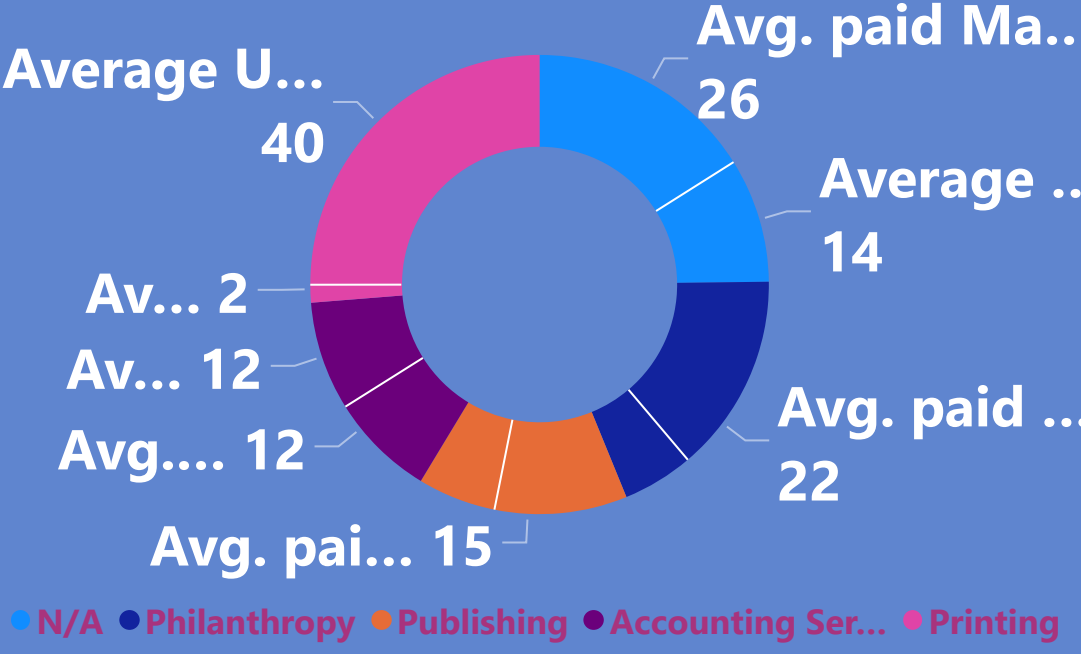
Average Unpaid Maternity Leave



Paid Maternity Leaves



Average paid & unpaid maternity leave of industry



HOME

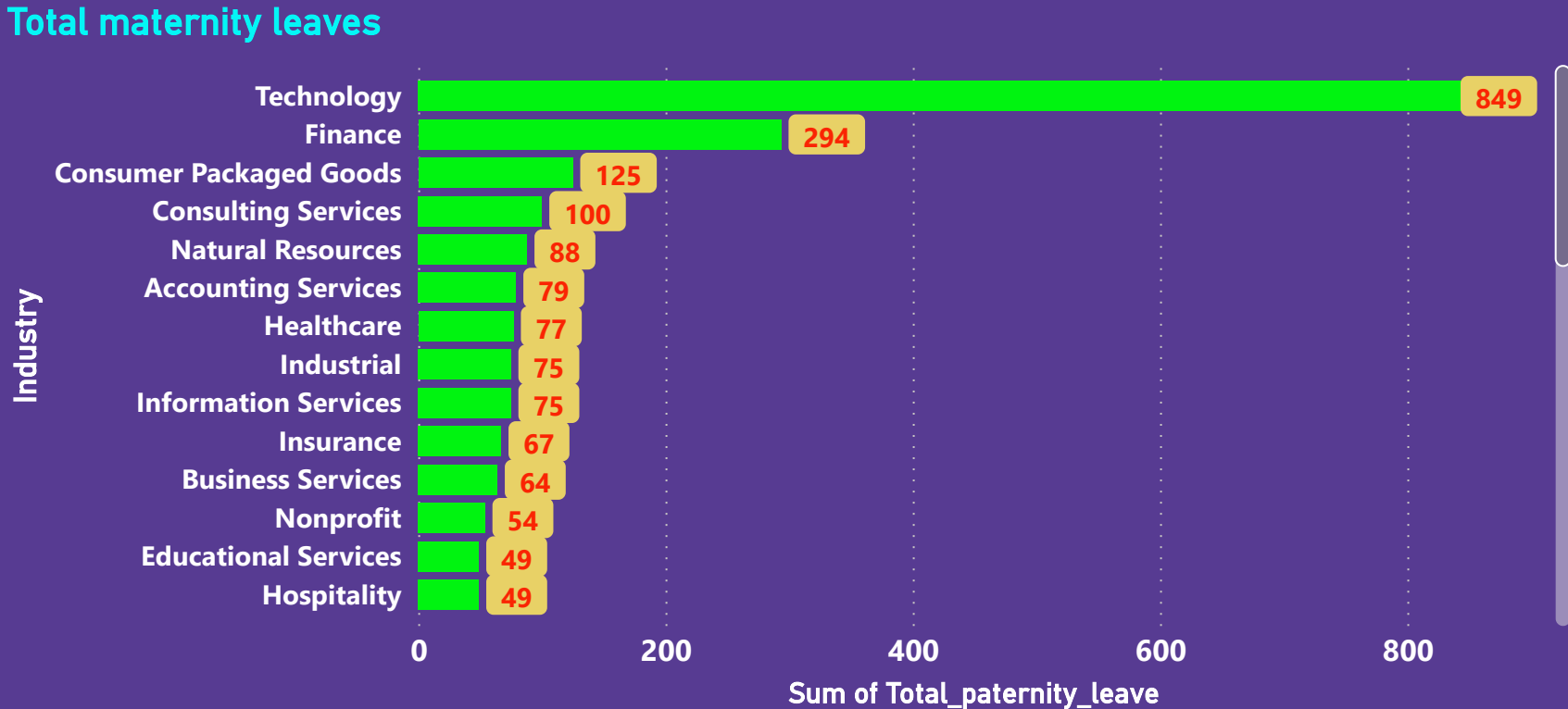
MATERNITY

Paternity Leaves Analysis

RESET

Industry	Avg. paid paternity leaves	Avg. unpaid paternity leave
<div><div></div>Accounting Services</div>	67.00	12.00
<div><div></div>Advertising</div>	22.00	6.00
<div><div></div>Aerospace</div>	36.00	
<div><div></div>Arts & Entertainment</div>	16.50	4.00
<div><div></div>Automotive</div>	26.00	
<div><div></div>Business Services</div>	56.00	2.67
<div><div></div>Computer Software</div>	6.00	
<div><div></div>Conglomerate</div>	8.00	
<div><div></div>Consulting Services</div>	83.00	8.50
<div><div></div>Consumer Packaged Goods</div>	100.00	8.33

Industry	Sub-Industry	Company
----------	--------------	---------



Avg. paid paternity leaves	Avg. unpaid paternity leave
----------------------------	-----------------------------

