

Container

Welcome to E Visas Dubai Service Portal

Get your visa approved in 3 easy steps.

Fill the Form / Make the Payment / Receive your Visa (3 Icons representing the process with the content)

Get Visa Now (Button to be clicked – Directed to Form)

Video Panel or Image Carousel

Visa Options

Short Term Visa

48 Hours
Transit Visa

96 Hours
Transit Visa

7 Days Visit
Visa

14 Days Visit
Visa

Long Term Visa

30 Days Single
Entry Visa

30 Days
Multiple Entry
Visa

60 Days Single
Entry Visa

60 Days
Multiple Entry
Visa

Other Services

30 Day Visa
GCC Residents

30 Day Visa
Extension
Dubai

60 Day Visa
Extension
Dubai

Dummy
Tickets

14 Days Visa

\$ 10

Single Entry

Processed within 3

Business Days

Valid for 60 Days from
Issue

Stay for 14 Days from
date of entry to UAE.

Get Visa Now (Button)

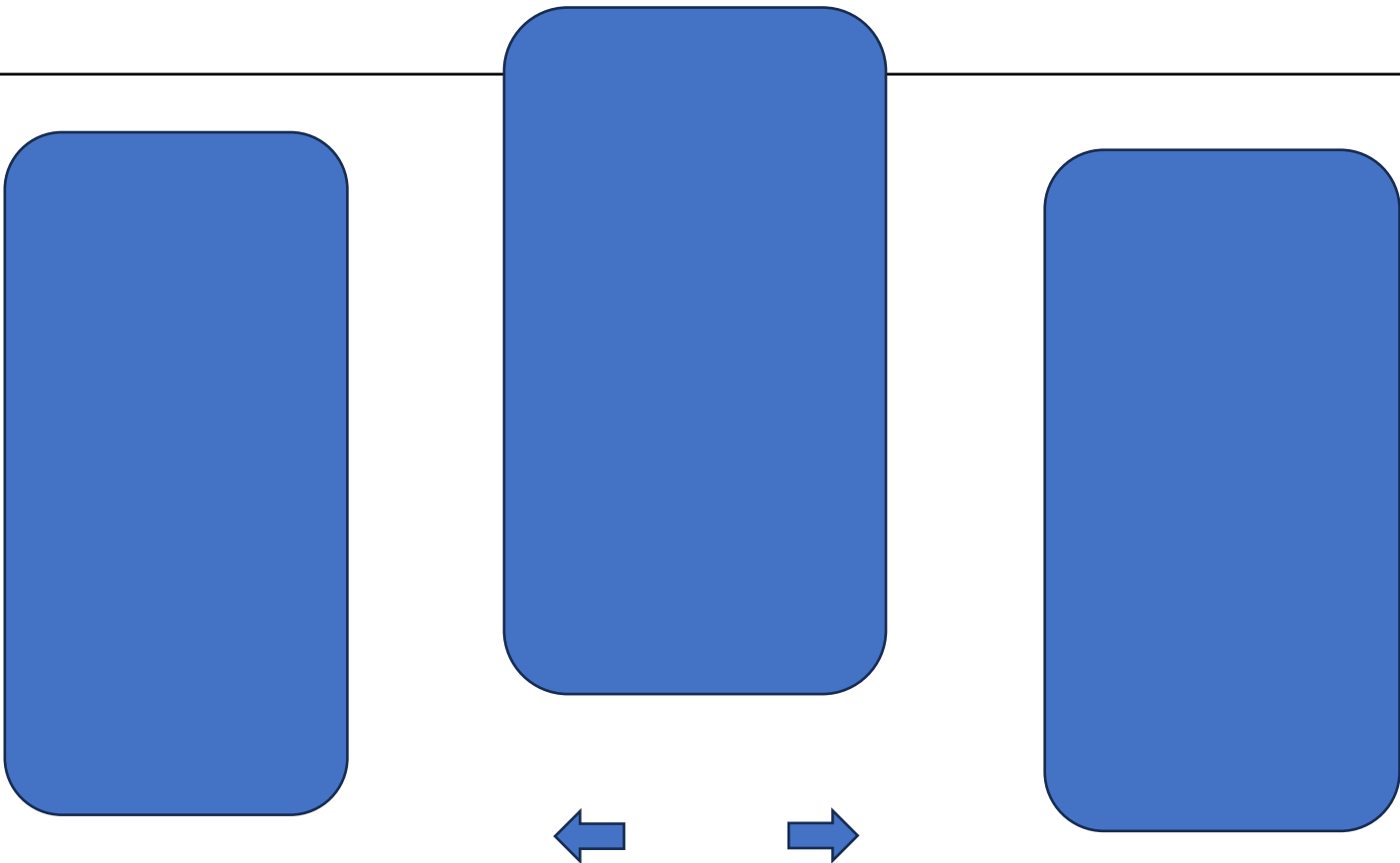
Within each window the content must be editable

There would be information mentioned in bullet point.

Get visa now button would take them to the visa form.


Tile would have the ability to be frozen if the service is not
as unavailable.

Best Things to do in UAE (Flip Carousel)



Gallery with transitional pictures circular way
Arrows to view gallery but also automatic transition.

Client Visa Gallery (PDF of GRANTED VISA) **Loop Carousel**



Footer

Site Logo

Company

Information

Visas

Visa Refusals, Cancellation and Refunds

Contact Us

Terms and Conditions

Our Offices

FAQS

Payment Methods

100% Secure payment options



Whatsapp / Support Service Chat Option

Site Disclaimer: All visa processed by site is subject to approval by UAE immigration and we are not affiliated with any UAE government or immigration authority.

Social Media Handle Icons – **Instagram / Facebook / YouTube**



Visas Drop Down Option

Short Term Visas

- 48 Hour and 96 Hour Transit Visa
- 7 Days and 14 Days Visit Visa

Long Term Visas

- 30 Days Single Entry Visa
- 30 Days Multiple Entry Visa
- 60 Days Single Entry Visa
- 60 Days Multiple Entry Visa

When clicked on each option, it should be direct to the relevant page.

There would be one page for - 48 Hour and 96 Hour Transit Visa

There would be one page for - 7 Days and 14 Days Visit Visa

There would be one page for - 30 Days Single Entry Visa and 30 Days Multiple Entry Visa

There would be one page for – 60 Days Single Entry Visa and 60 Days Multiple Entry Visa

We can clone the pages and only change the content as applicable.


LANDING PAGE

Logo

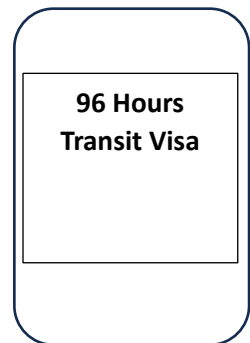
Home / Visas / Application / Other Services / Guides / Contact

Short Term Visa

(Either One Landscaped Image to fill container or Image Carousel)



Transit Visas



Same option as the home page with get now button linked to visa and payment form.

Section 01 - Transit Visa Information - Container

Section 02 - Documents Required - Container

Section 03 - Dubai Transit Visa FAQs - Container


Footer - Same in All Pages

Application Guide Down Option

1. How To Apply
2. UAE Visit Visa Application Form

How to Apply

(Top Page Section showing Either one landscape picture or Image Carousel)



Interactive and Simple Icons showing the steps of the process.

(When Clicked on Icon It Zooms Up) / Tip Option)



Choose the right Visa



Fill the Visa Application



Pay the Visa Fee



Receive Your Visa

LANDING PAGE

Logo

[Home](#) / [Visas](#) / [Application Guide](#) / [Other Services](#) / [Guides](#) / [Contact Us](#)

Visa Application Form

Passenger Information

First Name

Last Name

Visa Category – Drop Down Menu

Price To Be Displayed based on selected.

Contact Information

*Country Code to be
Displayed with flag*

Contact Number

Email

Current Nationality

Country of Residence

Current Job / Profession

Passport Information

Passport Number

Passport Expiry Date

Travel Information

Date of Arrival to UAE

Date of Departure from UAE

Visa Information

*Have you ever been refused a visa for UAE? Drop Down
Menu – Yes / No / Prefer Not to Say or Tickbox*

LANDING PAGE


Logo

[Home](#) / [Visas](#) / [Application Guide](#) / [Other Services](#) / [Guides](#) / [Contact Us](#)

Attachments

Max Attachment Size?

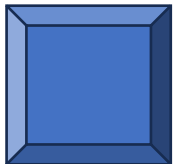
Acceptable File Formats PNG, JPEG,JPG,PDF



Upload passport size picture in white background

Pictures with glasses are not acceptable.

Picture

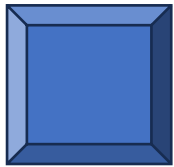


Only Normal travel passports are acceptable.

Passport must be valid for minimum 6 months on the date of travel.


Clear copy of biometric page of passport should be attached.

Passport



Onward return flight ticket / itinerary for transit visa applications.

Flight Tickets/Itinerary



UAE Current / Expired Visit Visa For Extensions

Other Documents

Help Tip

- Failure to provide the right information or documents may lead to visa refusal or delay.
- You can also send us the documents at a later stage after submitting the form via email or Whatsapp.

☐ I have read and agree to the [Terms and Conditions](#) ([Hyperlink to content](#))

LANDING PAGE

Logo

Home / Visas / Application Guide / Other Services / Guides / Contact Us
Proceed Button (*Takes to Next Page*)

Validate Information Page with option to go back to amend information provided in previous page

(This page would show a summary of all information submitted and will be frozen unless edit option selected or back option is selected)

Proceed Button (*Takes to Payment Page*)

Payment Page (Stripe Payment Gateway)

Visa Application Form Information for Developer

- Ability to amend field information.
- Ability add or remove fields of the form.
- All customer information submitted through the visa form along with attached documents should come to a specific email.
- A confirmation email should go for client when the application has been received and payment has gone through successfully submitted.
- Reminder for partially filled application, if possible, by capturing data
- Stripe payment gateway to be linked in this page.

Other Services Drop Down Option

30 Day Visa for GCC Residents

30 Day Visa Extension Dubai

60 Day Visa Extension Dubai

Air Tickets and Dummy Tickets

When clicked on each option, it should be direct to the relevant page.

There would be one page for - 30 Day Visa for GCC Residents / 30 Day Visa Extension Dubai / 60 Day Visa Extension Dubai

There would be one page for – Air Tickets / Dummy Tickets

We can clone the pages and only change the content as applicable.


LANDING PAGE

Logo

Home / Visas / Application / Other Services / Guides / Contact

Other Visa Services

(Either One Landscaped Image to fill container or Image Carousel)



GCC Visa and Extensions



Same option as the home page with get now button linked to visa application and payment form.

Section 01 – GCC Resident Visit Visa Information - **Container**

Section 02 - Documents Required - **Container**

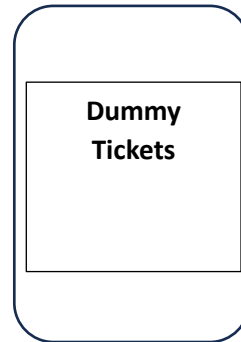
Section 03 - GCC Resident Visit Visa FAQs - **Container**

Footer - Same in All Pages

LANDING PAGE

Logo

Home / Visas / Application / Other Services / Guides / Contact



Section 01 – Air Ticket / Dummy Ticket Information - **Container**

Section 02 - Documents Required - **Container**

Section 03 - Air Ticket / Dummy Ticket FAQs - **Container**

Footer - Same in All Pages

Logo

Home / Visas / Application / Other Services / Guides / Contact

Other Services Drop Down Option


Visa Refusals, Cancellation and Refunds

Terms and Conditions

FAQ's

Guides

(Either One Landscaped Image to fill container or Image Carousel)



Visa Refusals, Cancellation and Refunds

+ Under Each section, when the plus mark is next to title is clicked, note will expand showing information. The title will be displayed in a different colour box and the expanded note will be displayed in different colour (Dark Colour and Light Colour)

+ Can I apply for visa Online?

XX
XX
XX

Terms and Conditions

+ Can I apply for visa Online?

XX
XX
XX

FAQ's


LANDING PAGE

Logo

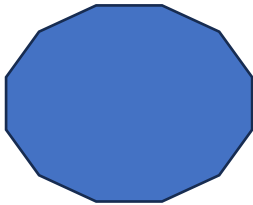
Home / Visas / Application / Other Services / Guides / Contact Us

Contact US

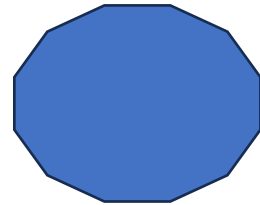
(Either One Landscaped Image to fill container or Image Carousel)



Call / Whatsapp (Interactive Icon)



Email Us (Interactive Icon)



Our Offices (Interactive Map which shows the countries we work in)



LANDING PAGE

Logo

[Home](#) / [Visas](#) / [Application](#) / [Other Services](#) / [Guides](#) / [Contact Us](#)

Contact Us Form

| | | |
|---|---|--|
| <input type="text" value="First Name"/> | | <input type="text" value="Last Name"/> |
| <input type="text" value="Country Code"/> | <input type="text" value="Contact Number"/> | <input type="text" value="Email Address"/> |
| <input type="text" value="Message"/> | | |
| <input type="text" value="Attachment"/> | | |

Emails to be received to dedicated email address with any attachments.

Footer - Same in All Pages