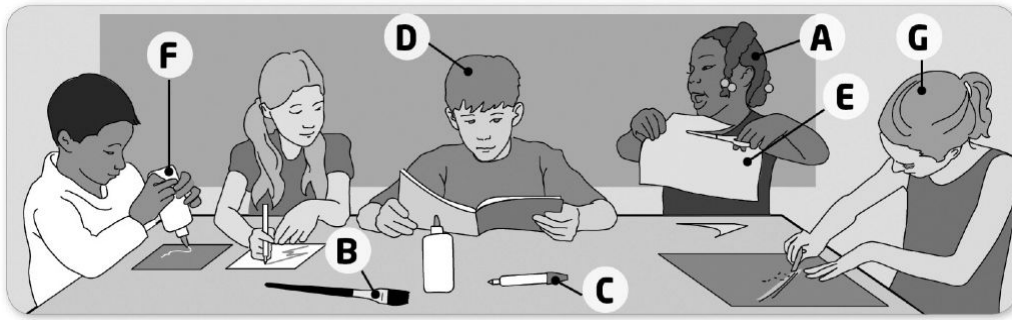


## Our World: Level 2 – Unit 1

### 1. Look. Listen. Write the letter. TR: 1.1



Example: C

- 1) \_\_\_\_\_
- 2) \_\_\_\_\_
- 3) \_\_\_\_\_
- 4) \_\_\_\_\_
- 5) \_\_\_\_\_
- 6) \_\_\_\_\_

Complete.

2.



What are you two doing?

\_\_\_\_\_ a book.

3.



What are you doing?

\_\_\_\_\_ a picture.

4.



What are you doing?

\_\_\_\_\_ to the teacher.



5.

What are you doing?

\_\_\_\_\_ to a story.




6.

What are you doing?

\_\_\_\_\_ a story.

**Answer the questions. Use complete sentences.**



7. Are there any rubbers on the table?

\_\_\_\_\_

8. Are there any paintbrushes on the table?

\_\_\_\_\_

9. Are there any scissors on the table?

\_\_\_\_\_

10. Are there any notebooks on the table?

\_\_\_\_\_


11. Are there any felt tips on the table?

\_\_\_\_\_

12. Are there any pencils on the table?

\_\_\_\_\_

**Look. Choose.**



\_\_\_\_\_ 13. Are there any maps?

a. Yes, there are.

b. No, there aren't.

\_\_\_\_\_ 14. Are there any pencils?

a. Yes, there are.

b. No, there aren't.

\_\_\_\_\_ 15. Are there any crayons?

a. Yes, there are.

b. No, there aren't.

\_\_\_\_\_ 16. Are there any clocks?

a. Yes, there are.


b. No, there aren't.

\_\_\_\_\_ 17. Are there any computers?

a. Yes, there are.

b. No, there aren't.

**Match.**




b.

e.



c.



f.



- \_\_\_ 18. counting
- \_\_\_ 19. gluing
- \_\_\_ 20. writing
- \_\_\_ 21. notebook
- \_\_\_ 22. listening
- \_\_\_ 23. scissors

**Listen. Write *T* for True or *F* for False. TR: 1.2**

- \_\_\_ 24. They're gluing.
- \_\_\_ 25. They're counting.
- \_\_\_ 26. They're colouring.
- \_\_\_ 27. They're rubbing out.
- \_\_\_ 28. They're drawing.
- \_\_\_ 29. They're reading.

**Read. Write *T* for True or *F* for False.**

### **Paper Art**

Children in Mexico make paper art. They draw a picture on coloured paper. They draw pictures of flowers, animals and people. Then they use scissors to cut out the shape. They do not fold the paper. People hang paper art in their houses.

- \_\_\_ 30. The children draw on white paper.
- \_\_\_ 31. They cut out the shape.
- \_\_\_ 32. They use scissors.
- \_\_\_ 33. They draw people.

\_\_\_\_ 34. They fold the paper.

\_\_\_\_ 35. They hang the paper art in their houses.

**36. Write about the picture. Answer the questions.**

1) Who is in the picture?

2) What's she making?

3) What's she doing?



---

---


---

---

---

---

**37. Speaking**



## Our World: Level 2 – Unit 1

### Answer Section

1. ANS:

- 1) D (reading)
- 2) E (cutting)
- 3) B (paintbrush)
- 4) C (felt tip)
- 5) A (talking)
- 6) F (gluing)

<ow2e\_ev2\_bre\_1.1.mp3>

PTS: 6 REF: L2U1 TOP: Vocabulary 1

2. ANS:

We're reading

PTS: 1 REF: L2U1 TOP: Grammar 1

3. ANS:

We're painting.

PTS: 1 REF: L2U1 TOP: Grammar 1

4. ANS:

We're talking

PTS: 1 REF: L2U1 TOP: Grammar 1

5. ANS:

We're listening

PTS: 1 REF: L2U1 TOP: Grammar 1

6. ANS:

We're reading

PTS: 1 REF: L2U1 TOP: Grammar 1

7. ANS:

No, there aren't (any rubbers on the table).

PTS: 1 REF: L2U1 TOP: Grammar 2