

CREDIT CARD CUSTOMER REPORT

Revenue

57M

Transaction

46M

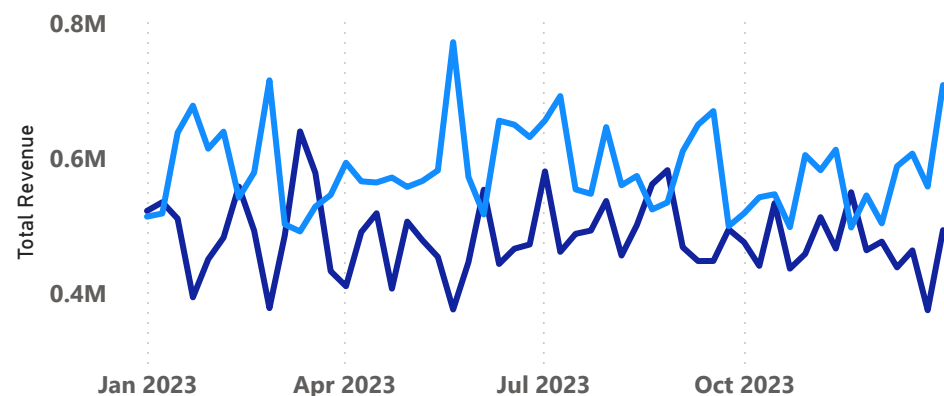
Income

588M

CSS

3.19

Revenue by Week



Q4

Q3

Q2

Q1

Week

All

M

31M

F

26M

Swipe

Online

Chip

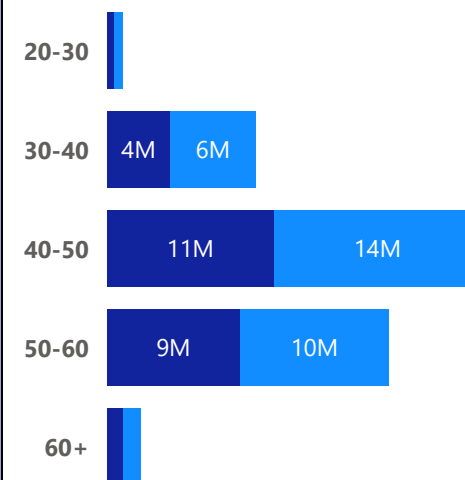
Gold

Silver

Blue

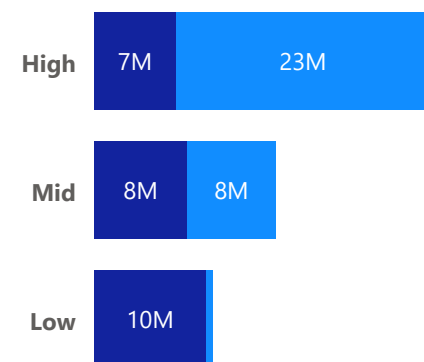
Platinum

Revenue by Age Grope

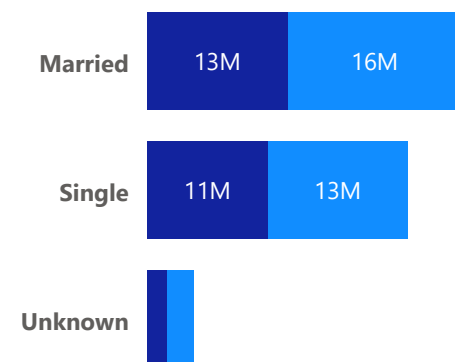


Customer Job	Total Revenue	Total Income	Total Interest
Blue-collar	7040606	73516911	967,751.42
Businessman	17697472	190350431	2,584,604.01
Govt	8335534	90834727	1,182,230.84
Retirees	4617448	49619308	641,692.22
Selfemployed	8542826	77659931	1,141,510.40
White-collar	10283124	105618475	1,464,690.92
Total	56517011	587599783	7,982,479.81

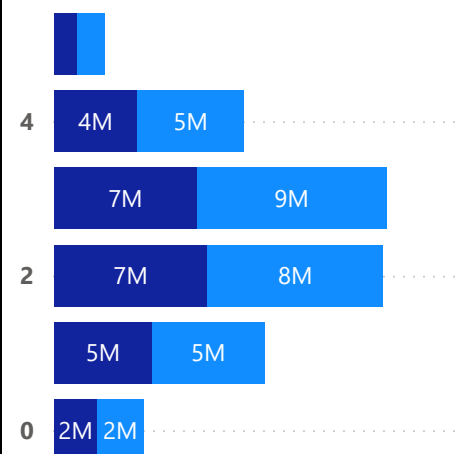
Revenue by Income Grope



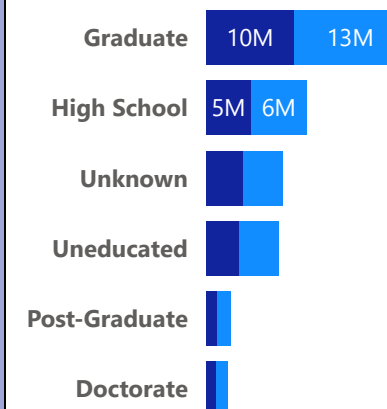
Revenue by Marital Status



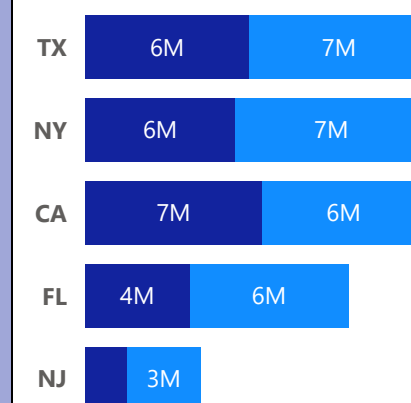
Revenue by Dependent



Revenue by Education



Revenue by State



CREDIT CARD TRANSACTION REPORT

Revenue

57M

Transaction

46M

Interest

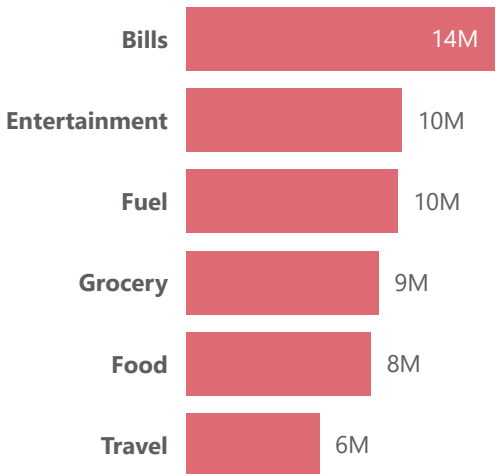
7.98M

Count

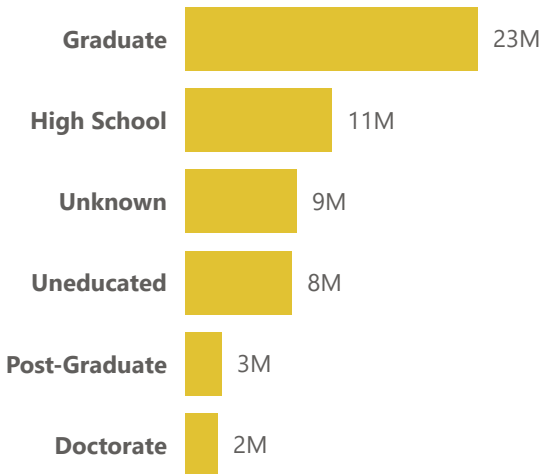
667K

Card_Category	Total Revenue	Total Interest Earned	Total Annual Fees
Blue	47188612	6,614,172.62	2733690
Gold	2533682	384,755.16	57565
Platinum	1135608	161,629.05	20665
Silver	5659109	821,922.98	189590
Total	56517011	7,982,479.81	3001510

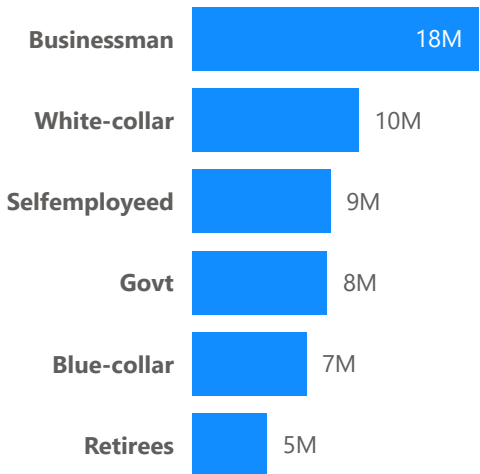
Revenue by Expenditure Type



Revenue by Education



Revenue by Occupation



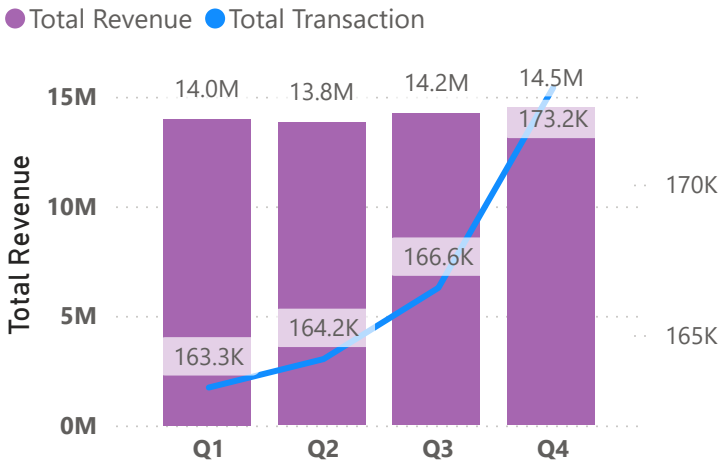
Q4

Q3

Q2

Q1

QTR REVENUE & TOTAL TRANSACTION



Week

All

F

M

Gold

Silver

Blue

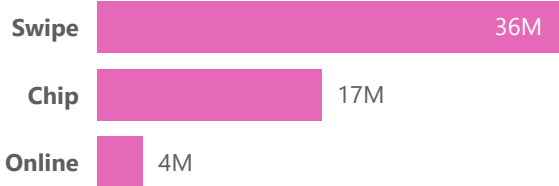
Platinum

Low

Mid

High

Revenue by Occupation



Revenue by Card Category

