

BANK LOAN ANALYSIS | SUMMARY

Summary

Overview

Details

State

All

grade

All

purpose

All

Clear Fillter

Total Loan Applications

38.6K

MTD

4.3K

MOM

6.9%

Total Funded Amount

435.8M

MTD

54.0M

MOM

13.0%

Total Amount Received

473.1M

MTD

58.1M

MOM

15.8%

Average Interest Rate

12.0%

MTD

12.4%

MOM

3.5%

Average DTI

13.3%

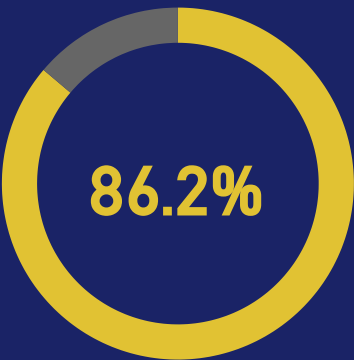
MTD

13.7%

MOM

2.7%

Good Loan Issued



Good Loan Applications

33K

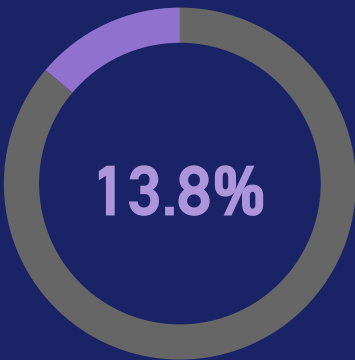
Good Loan Funded Amount

370M

Good Loan Reveived Amount

436M

Bad Loan Issued



Bad Loan Applications

5K

Bad Loan Funded Amount

66M

Bad Loan Received Amount

37M

Loan Status

loan_status	Total Loan Application	Total Funded Amount	Total Amount Received	MTD Funded Amount	MTD Amount Received	AVG Intrest Rates	Avg DTI
Fully Paid	32145	351358350	411586256	41302025	47815851	11.64%	13.17%
Charged Off	5333	65532225	37284763	8732775	5324211	13.88%	14.00%
Current	1098	18866500	24199914	3946625	4934318	15.10%	14.72%
Total	38576	435757075	473070933	53981425	58074380	12.05%	13.33%

BANK LOAN ANALYSIS | OVERVIEW

Summary

Overview

Details

Select Measure

All

State

All

grade

All

purpose

All

Clear Fillter

Total Loan Applications

38.6K

MTD

4.3K

MOM

6.9%

Total Funded Amount

435.8M

MTD

54.0M

MOM

13.0%

Total Amount Received

473.1M

MTD

58.1M

MOM

15.8%

Average Interest Rate

12.0%

MTD

12.4%

MOM

3.5%

Average DTI

13.3%

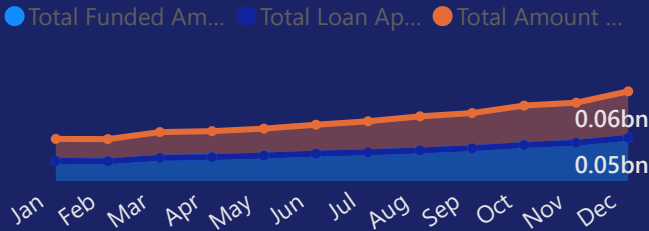
MTD

13.7%

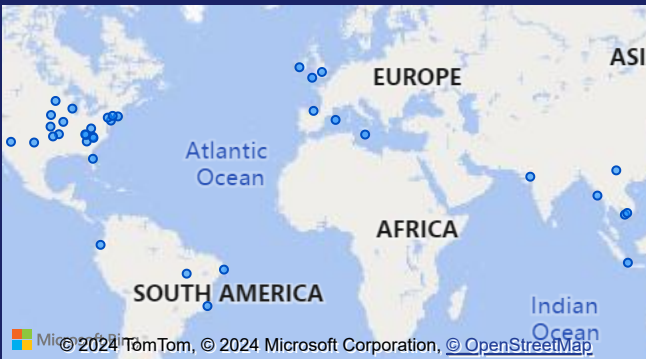
MOM

2.7%

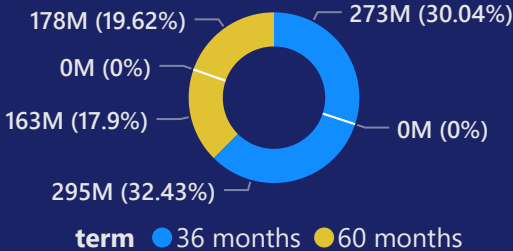
Total Funded Amount, Total Loan Application and Total Amount Received by Month




address_state



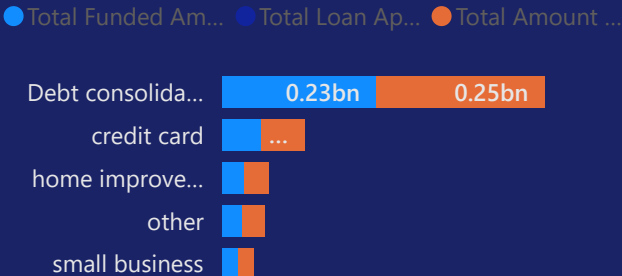
Total Funded Amount, Total Loan Application and Total Amount Received by term



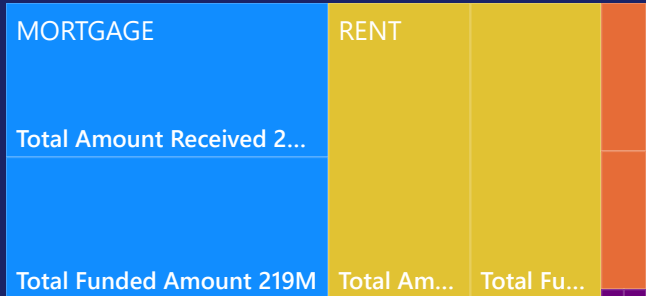
Total Funded Amount, Total Loan Application and Total Amount Received by emp_length



Total Funded Amount, Total Loan Application and Total Amount Received by purpose



Total Funded Amount, Total Loan Application and Total Amount Received by home_ownership



BANK LOAN ANALYSIS | OVERVIEW

Summary

Overview

Details

Select Measure

Total Amount Received

State

All

grade

B

purpose

All

Clear Filtter

Total Loan Applications

11.7K

MTD

1.3K

MOM

6.4%

Total Funded Amount

130.7M

MTD

15.7M

MOM

7.1%

Total Amount Received

140.8M

MTD

16.8M

MOM

9.5%

Average Interest Rate

11.0%

MTD

11.1%

MOM

0.4%

Average DTI

13.4%

MTD

13.6%

MOM

1.3%

Sum of id	purpose	grade	sub_grade	issue_date	Total Amount Received	int_rate	Installment	Total Funded Amount	Good vs
219000	car	B	B1	Friday, January 08, 2021	6320	0.09	175.42	5500	Good L
473807	car	B	B1	Sunday, January 10, 2021	5315	0.11	147.62	4500	Good L
2586787	car	B	B1	Monday, January 11, 2021	30840	0.36	749.12	27000	Good L
485338	car	B	B1	Wednesday, February 10, 2021	10437	0.10	289.90	9000	Good L
2007059	car	B	B1	Thursday, February 11, 2021	23855	0.29	530.62	21000	Good L
384963	car	B	B1	Tuesday, March 09, 2021	6197	0.11	261.71	8000	Bad Lo
384951	car	B	B1	Tuesday, March 09, 2021	10717	0.11	297.70	9100	Good L
706518	car	B	B1	Thursday, March 11, 2021	5766	0.10	224.66	7000	Bad Lo
2771831	car	B	B1	Thursday, March 11, 2021	31957	0.39	813.22	27400	Good L
1001518	car	B	B1	Saturday, April 10, 2021	18832	0.20	531.48	16500	Good L
1472837	car	B	B1	Sunday, April 11, 2021	13390	0.20	287.72	11000	Good L
4507885	car	B	B1	Tuesday, May 11, 2021	57874	0.60	1,259.38	47950	Good L
7977066542					140775015	1,287.54	3,776,619.95	130703975	