

Patients

Financial

Year

All

Admission Type

All

Test Results

All

Medical Condition

All

YTD

Current Year

3.9K

Previous Year

4.6K

-15.4%

QTD

Current Quarter

1.2K

Previous Quarter

1.8K

-35.2%

MTD

Current Month

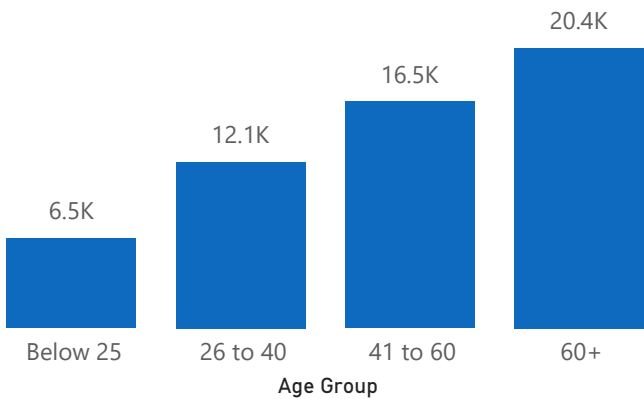
213

Previous Month

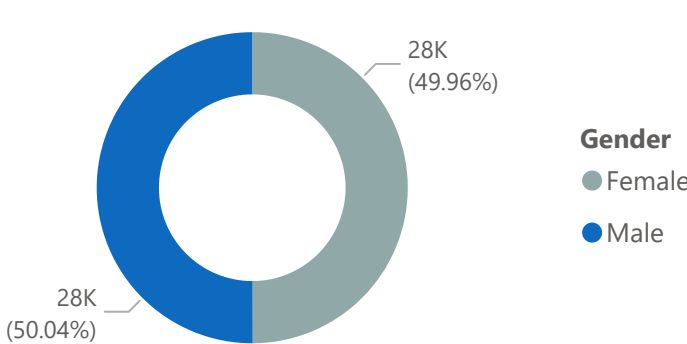
946

-77.5%

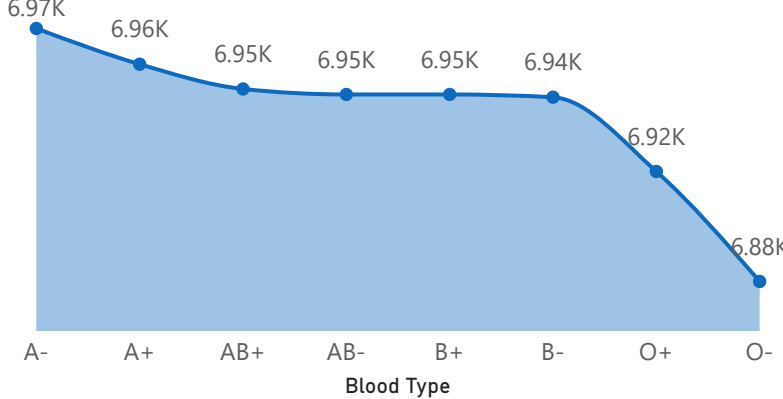
Total Patients by Age Group



Total Patients by Gender

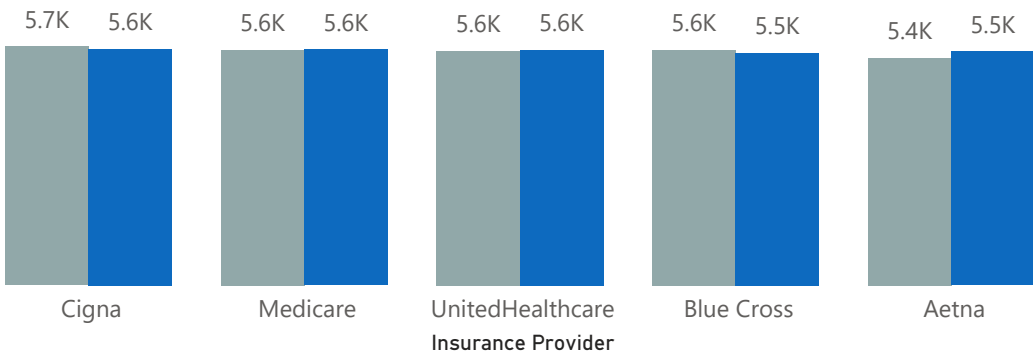


Total Patients by Blood Type



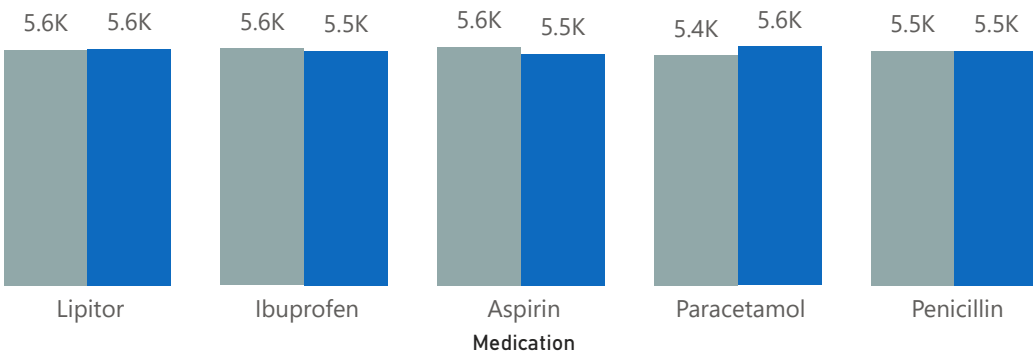
Total Patients by Insurance Provider and Gender

Gender ● Female ● Male

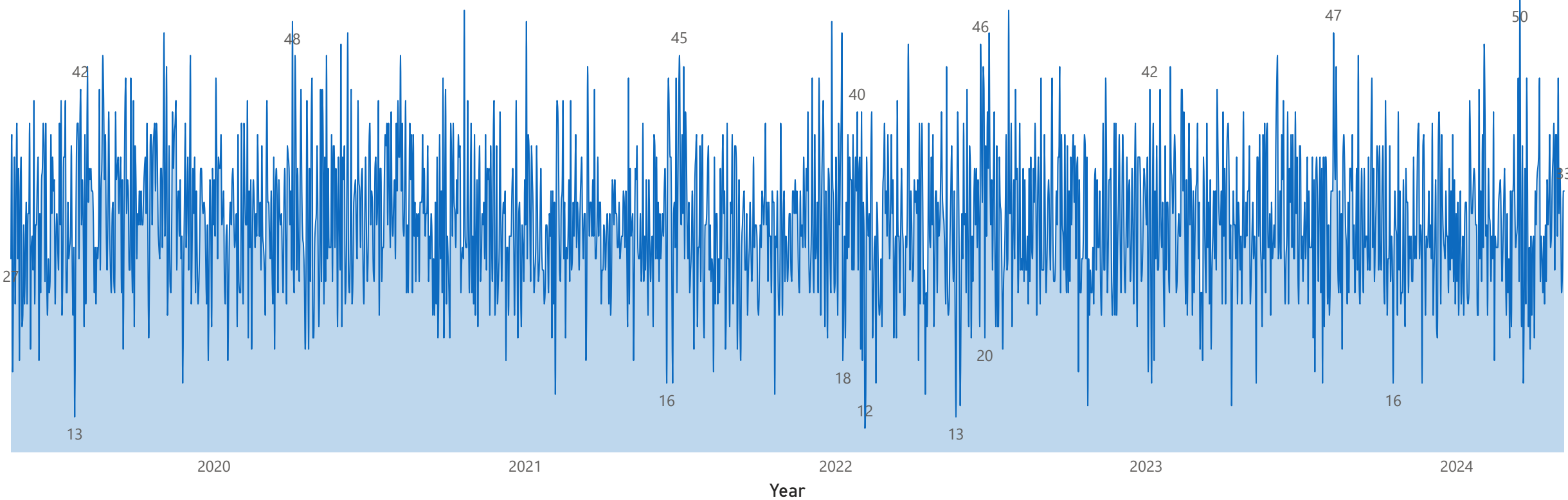


Total Patients by Medication and Gender

Gender ● Female ● Male



Overall Patient Trend by Period



Patients

Financial

Year

All

Admission Type

All

Test Results

All

Medical Condition

All

YTD

Current Year

97.8M

Previous Year

114.9M

-14.9%

QTD

Current Quarter

28.9M

Previous Quarter

46.0M

-37.0%

MTD

Current Month

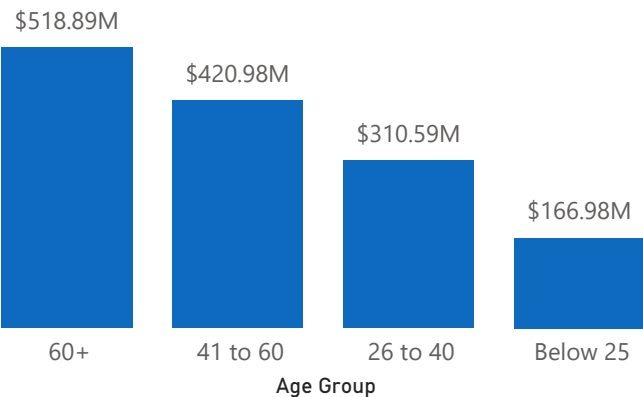
5.4M

Previous Month

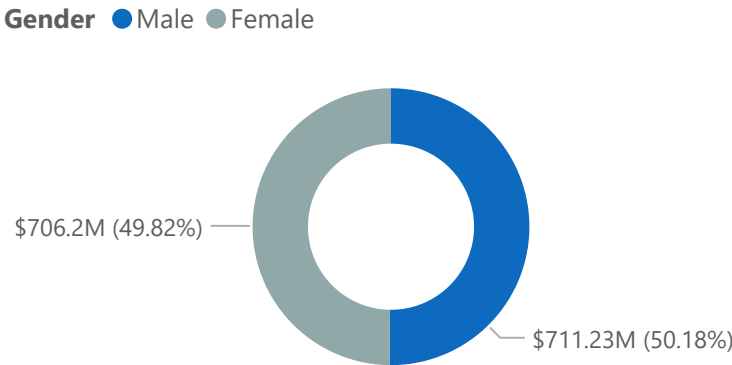
23.52M

-76.9%

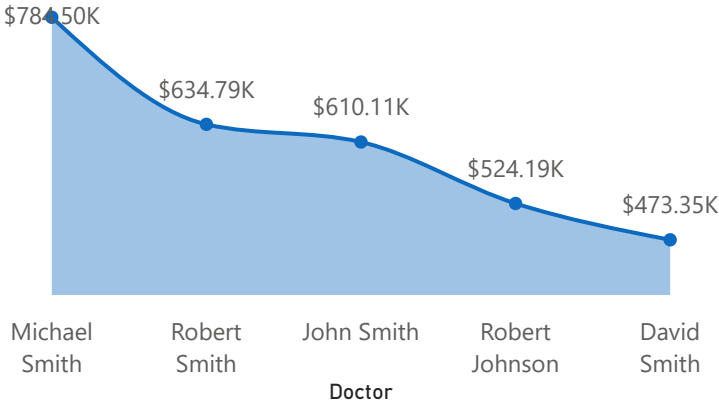
Total Amount by Age Group



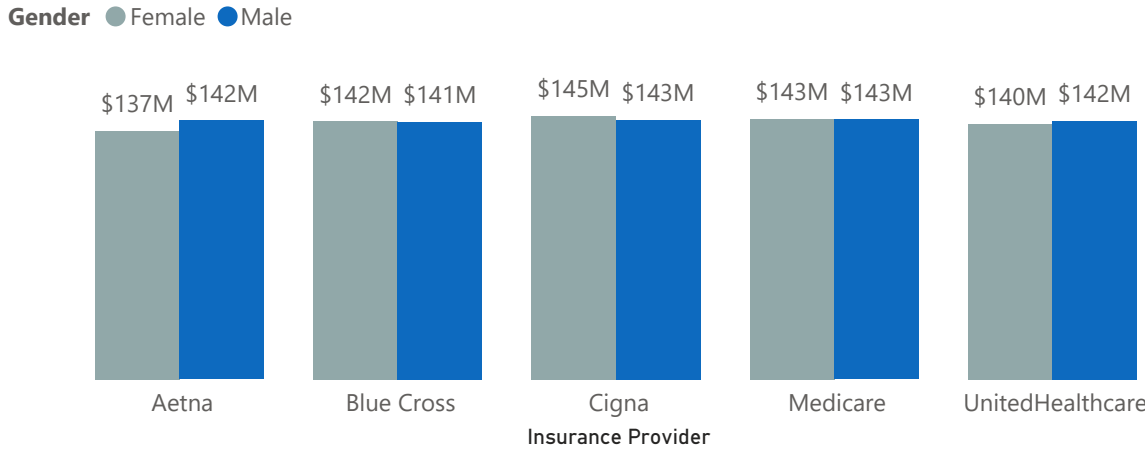
Total Amount by Gender



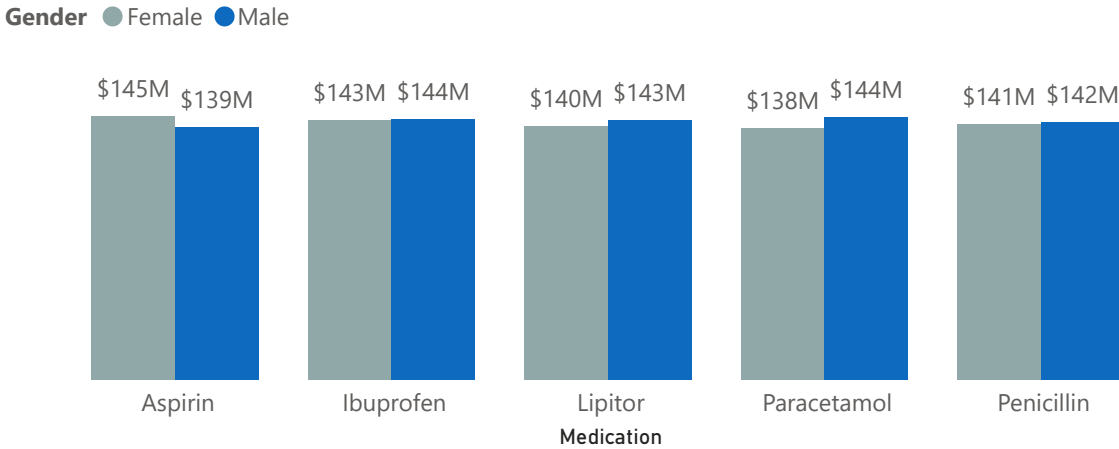
Total Revenue by Top5 doctors



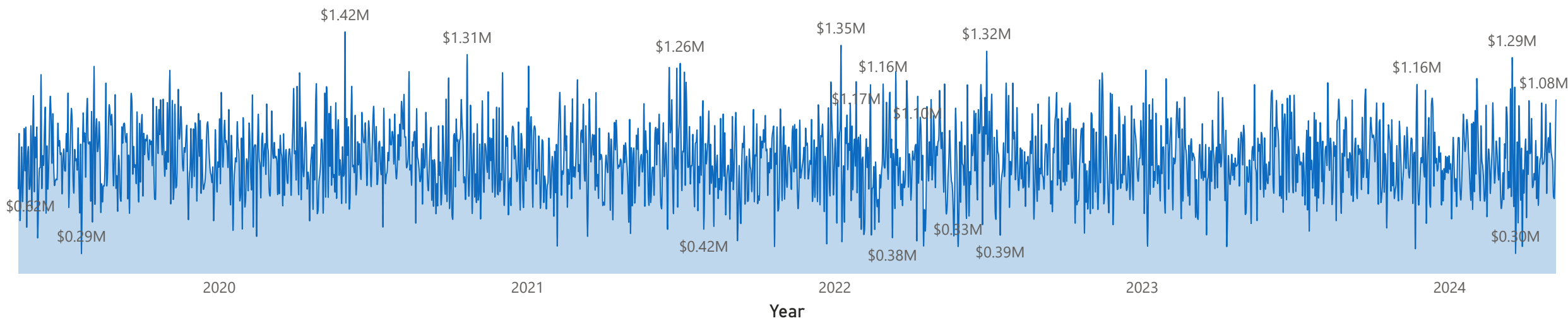
Total Amount by Insurance Provider and Gender



Total Amount by Medication and Gender



Revenue Trend by Time Period



Insurance Provider	Arthritis	Asthma	Cancer	Diabetes	Hypertension	Obesity	Total
<div><div></div>Aetna</div>	\$46,677,443.69807333	\$44,973,713.40364643	\$45,335,683.14531059	\$47,091,076.75940736	\$48,581,298.57013638	\$46,203,887.36862051	\$278,863,102.9451946
<div><div></div>Elective</div>	\$15,625,251.90722375	\$15,448,005.19973081	\$15,912,210.84116655	\$15,903,604.05292939	\$17,016,938.59140576	\$15,564,253.4731297	\$95,470,264.06558596
<div><div></div>Emergency</div>	\$15,342,818.48149544	\$14,963,508.91614663	\$14,778,335.05094606	\$15,173,883.55295441	\$15,969,494.41518894	\$16,943,378.38965431	\$93,171,418.80638579
<div><div></div>Urgent</div>	\$15,709,373.30935415	\$14,562,199.28776899	\$14,645,137.25319798	\$16,013,589.15352356	\$15,594,865.56354168	\$13,696,255.5058365	\$90,221,420.07322288
<div><div></div>Blue Cross</div>	\$47,768,244.53994837	\$46,135,160.9104058	\$45,382,424.3671737	\$48,025,287.77468888	\$46,586,591.74683095	\$49,356,584.87319382	\$283,254,294.2122415
<div><div></div>Cigna</div>	\$48,104,529.47095523	\$48,839,168.72398604	\$47,684,932.81187578	\$48,557,738.25967331	\$45,270,889.34379647	\$48,682,086.65841275	\$287,139,345.2686996
<div><div></div>Medicare</div>	\$46,778,613.79251812	\$47,229,007.08746712	\$47,280,646.3482272	\$48,852,772.89934617	\$47,674,719.15771508	\$47,904,998.84081897	\$285,720,758.1261034
Total	\$237,329,120.2348112	\$235,459,765.3596459	\$232,167,861.3080403	\$238,539,725.4919643	\$235,720,650.3084946	\$238,214,920.6922984	\$1,417,432,043.395255