
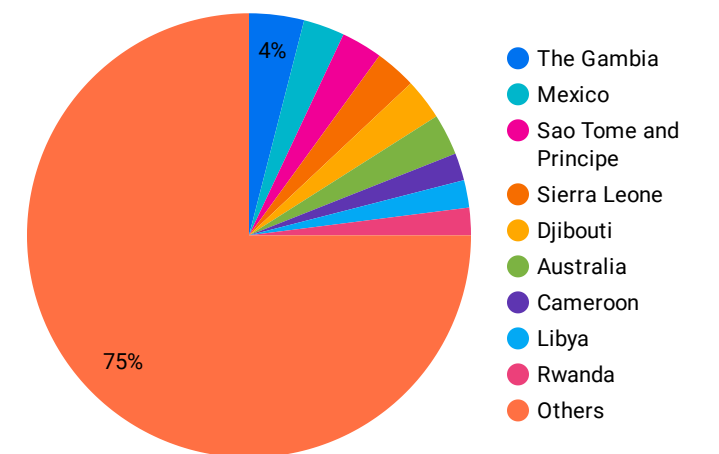

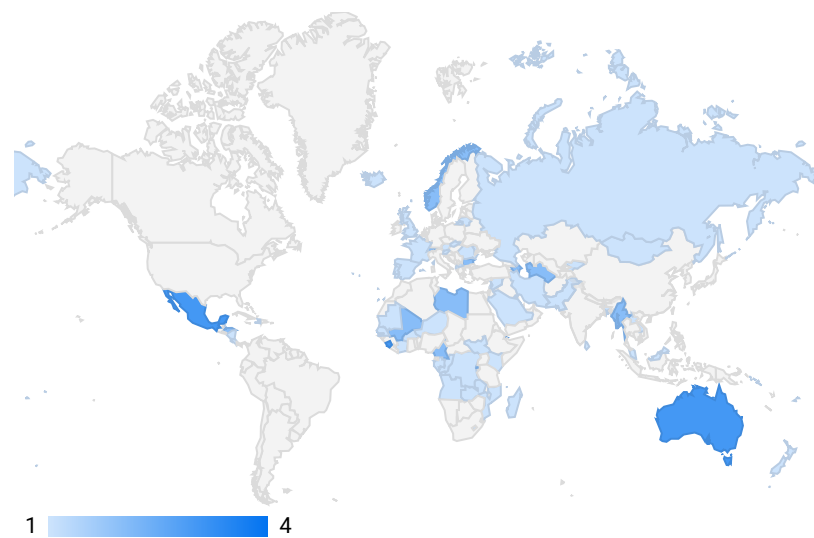


	Reg...	Cou...	Ite...	Ord...	Ord...	Ord...	Rec...
1.	Aust...	Tuva...	Baby...	H	28 M...	669...	1
2.	Cent...	Gren...	Cereal	C	22 A...	963...	1
3.	Euro...	Russ...	Offic...	L	2 Ma...	341...	1
4.	Sub-...	Sao ...	Fruits	C	20 J...	514...	1
5.	Sub-...	Rwa...	Offic...	L	1 Fe...	115...	1
6.	Aust...	Solo...	Baby...	C	4 Fe...	547...	1
7.	Sub-...	Ang...	Hou...	M	23 A...	135...	1
8.	Sub-...	Burki...	Vege...	H	17 J...	871...	1
9.	Sub-...	Burki...	Vege...	M	14 J...	770...	1

1 - 100 / 100
<
>



Total(pkr)	Total
Total Profit	Units Sold
44,168,198.4	512,871