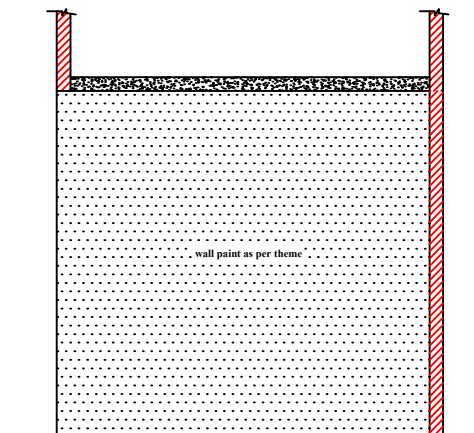
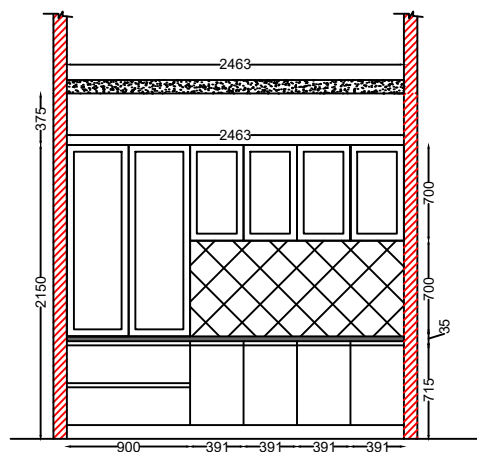



Dining Layout plan




Dining wall elevation - B



Dining wall elevation - A



Dining wall elevation - C



Paint with molding design

DATE	25/01/ 2023	DINING AREA	NOTE:	SRSA DECORE A-389, DOUBLE STORY, KALKAJI NEW DESLHI
DRAWN BY	AZEEM			
SHEET SIZE	A4	DELHI		
SCAL	NTS			
REVISION NO.	REVISION			