

Sentiment Analysis and Stock Price Prediction for **Tesla (TSLA)**

This project explores the sentiment analysis of Tesla stocks, analyzing the relationship between online sentiment and stock price fluctuations. We delve into different machine learning models to predict stock price movements based on sentiment data.



- Manashree Patel

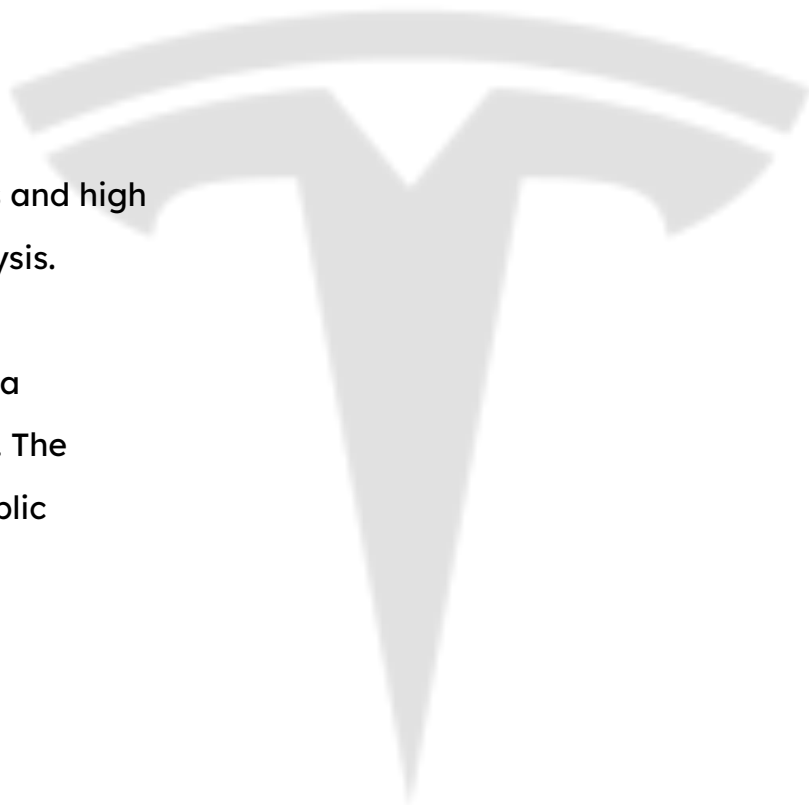
WHY **Tesla** (TSLA)

- **High Volatility and Interest:**

Tesla (TSLA) is known for its significant price fluctuations and high trading volume, making it an interesting subject for analysis.

- **Strong Media Presence:**

Tesla frequently appears in news articles and social media discussions, providing ample data for sentiment analysis. The company's innovative approach and CEO Elon Musk's public persona often generate substantial media coverage.



Project Overview and Objectives

- This project revolves around these main objectives
 - Gathering Tesla articles from different sources
 - Analyzing Online sentiments of articles
 - Detecting relationship with prices and Predicting stock prices

Data Overview

- The data used for this analysis consists of daily stock price data for Tesla, as well as a collection of online articles extracted from various sources like forbes, google news, etc.
- The sentiment scores were derived from sentiment analysis algorithms, which analyze text data and assign a polarity score [-1 to 1] to each piece of content.
- Data consists of total 278 articles



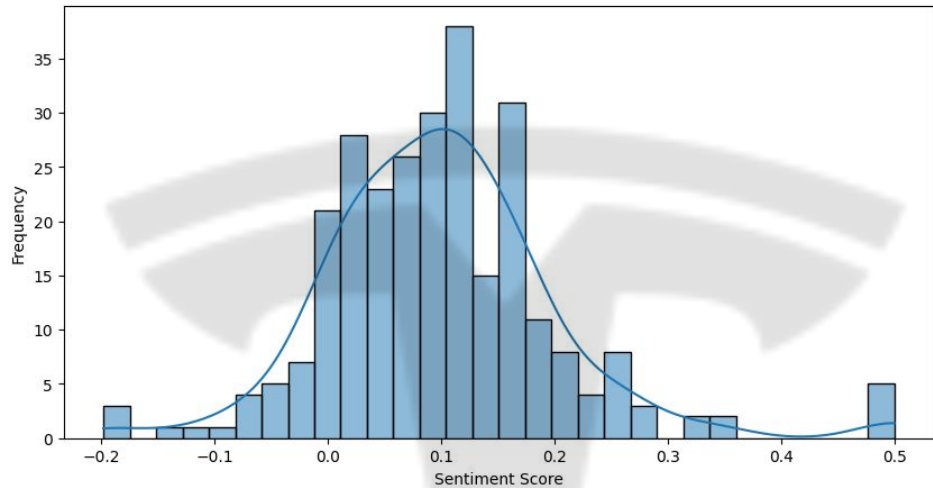
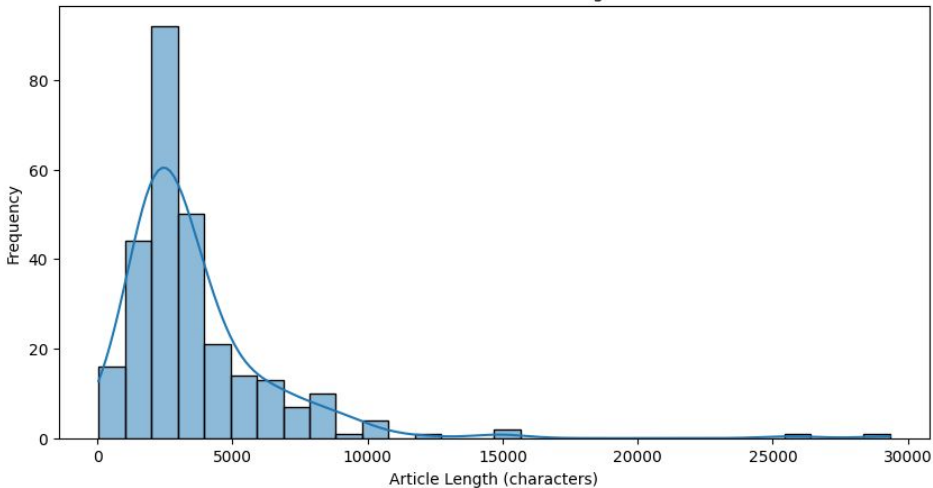
Scraped Articles (Oct 2023 - Dec 2023)

A	B	C	D	E	F
PublishedAt	Title	URL	Content		
20231031T0900	Almost As Good As You : Elon Musk	https://www.ndtv.com/offbeat/almost-as-good-as-you-elon-musk-1.7000000	Elon Musk and Maye Musk. Halloween is upon us, and it is widely celebrated		
20231003T1930	Grimes Sues Ex Elon Musk Over Porn	https://www.usmagazine.com/celebrity-news/news/grimes-sues-ex-elon-musk-over-porn-123456789	By clicking Sign In, you agree to our Terms and Conditions and that you have read our		
20231023T2100	Elon Musk offers \$1B to Wikipedia	https://www.myrtlebeachonline.com/news/politics-government/article280883988.html			
20231107T0115	Elon Musk X / Twitter Starts Selling	https://www.breitbart.com:443/economy/2023/11/07/elon-musk-x-twitter-starts-selling/	Elon Musk's X/Twitter is now planning to sell off coveted inactive account handles		
20231002T1830	Tesla 3Q sales rise 27 % but fall short	https://www.local10.com/business/2023/10/02/tesla-3q-sales-rise-27-but-fall-short/	WEATHER ALERT Associated Press Published: October 2, 2023 at 9:56 AM		
20231023T2100	Elon Musk Wants Wikipedia to Change	https://www.aceshowbiz.com/news/view/00213855.html			
20231013T0700	Elon Musk Says EU Has Not Provided	https://www.marketscreener.com/news/late	OK XID: 21188370513 Varnish cache server		
20231010T0830	X premium users can now restrict posts	https://indianexpress.com/article/technology/x-premium-users-can-now-restrict-posts/	X, previously known as Twitter, has now introduced a new feature that allows		
20231025T2100	Elon Musk Claims Tesla Cybertruck	https://carbuzz.com/news/elon-musk-claims-tesla-cybertruck-underwent-al-capone-style-bulletproof-test			
20231011T0445	Cathie Wood Ark Invest Keeps On	https://www.benzinga.com/markets/equities	On Tuesday, Cathie Wood-led Ark Invest made a notable move by selling on		
20231110T1715	Elon Musk biopic to be directed by	https://nypost.com/2023/11/10/business/elon-musk-biopic-to-be-directed-by-darren-aronofsky-source/			
20231009T1845	Is Tesla Stock a Buy ? The Motley	https://www.fool.com/investing/2023/10/09/is-tesla-stock-a-buy-the-motley-fool/	Founded in 1993, The Motley Fool is a financial services company dedicated		
			Elon Musk's venture into AI with Grok, intended a humorous and honest alternative		
20231216T2015	Elon Musk Grok AI Is Just as Woke	https://www.breitbart.com:443/tech/2023/12/16/elon-musk-grok-ai-is-just-as-woke/	Copyright © 2024 Breitbart		

Sentiment **Scores**

- Used NLTK's VADER (Valence Aware Dictionary and sEntiment Reasoner) for sentiment analysis
- VADER is specifically attuned to sentiments expressed in social media
- Calculated compound sentiment score for each article
- Aggregated sentiment scores for each day.
- Computed the mean of compound scores for all articles published on the same day to get a daily sentiment score

A histogram showing the distribution of article lengths in characters. The x-axis is labeled 'Article Length (characters)' and ranges from 0 to 30,000 with major ticks every 5,000 units. The y-axis represents frequency. The histogram bars are light blue. A smooth blue curve is overlaid on the histogram, representing a normal distribution fit. The distribution is right-skewed, with a peak frequency of approximately 140 around 2,500 characters. There are a few outliers with lengths between 15,000 and 30,000 characters.



Sentiment Scores

	CleanedContent	Article_Length	\
202	spacex founder ceo elon musk slammed justin tr...	2173	
161	ok xid varnish cache server	40	
168	ok xid varnish cache server	40	
65	ok xid varnish cache server	40	
227	associated press published october updated oct...	3905	
..	
50	tech billionaire elon musk disclosed electric ...	2281	
180	tech billionaire elon musk disclosed electric ...	2281	
208	tesla spacex ceo elon musk returned worlds ric...	1368	
221	home news elon musk advocates improved nft imp...	8580	
211	home news elon musk advocates improved nft imp...	8580	

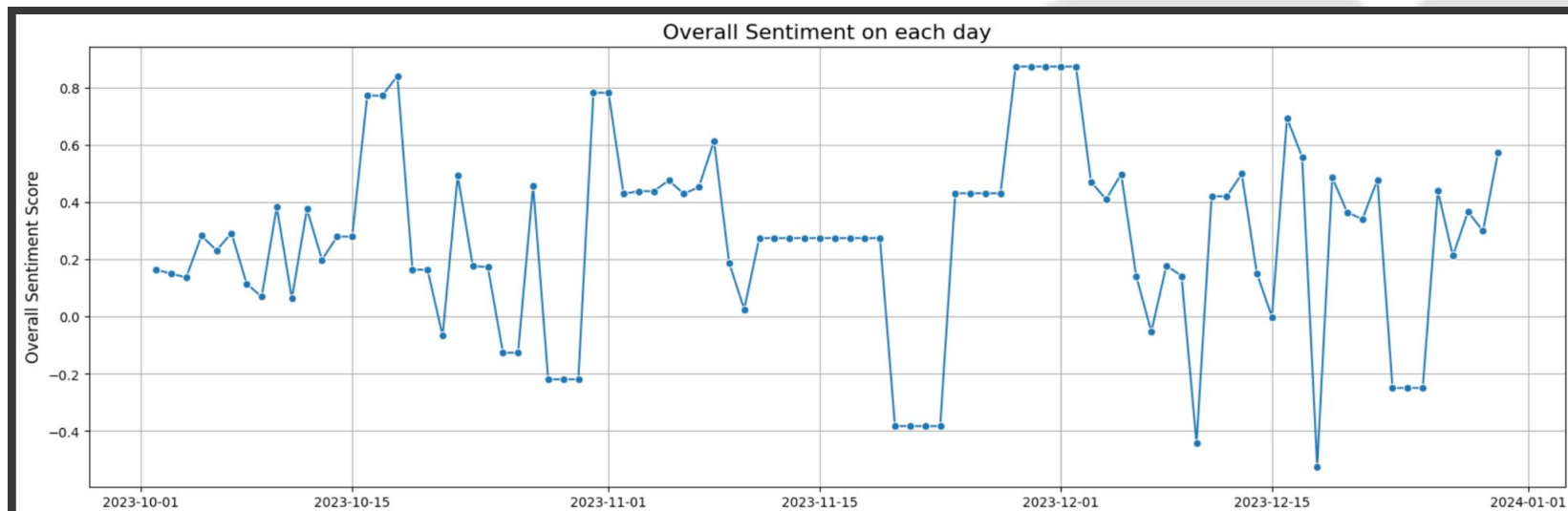
	Sentiment_Score	TitleSentiment	ContentSentiment
202	0.096651	0.2023	-0.9889
161	0.500000	-0.4215	0.2960
168	0.500000	0.0000	0.2960
65	0.500000	0.2235	0.2960
227	0.054679	-0.1901	0.9895
..
50	0.047389	0.0000	0.9819
180	0.047389	0.6486	0.9819
208	0.033796	0.8271	0.9832
221	0.095722	0.4767	0.9989
211	0.095722	-0.1779	0.9989

[277 rows x 9 columns]

	PublishedAt	OverallSentiment
--	-------------	------------------

0	2023-10-02	0.164335
1	2023-10-03	0.150175
2	2023-10-04	0.137088
3	2023-10-05	0.283156
4	2023-10-06	0.232122
...
85	2023-12-26	0.439700
86	2023-12-27	0.212800
87	2023-12-28	0.367150
88	2023-12-29	0.299575
89	2023-12-30	0.574150

90 rows x 2 columns



Technical **Approaches**

1. Autoregressive (AR) Model:

- Used past stock prices to predict future prices
- Implemented using statsmodels' AutoReg function

2. Linear Regression Model:

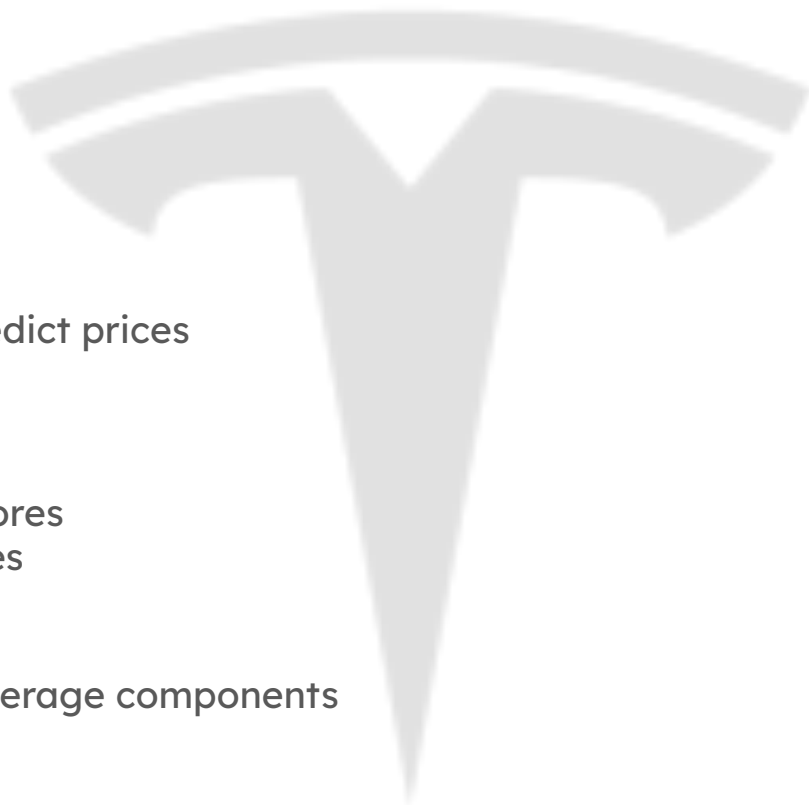
- Used sentiment scores and percentage change to predict prices
- Implemented using sklearn Linear Regression

3. Percentage Change Prediction:

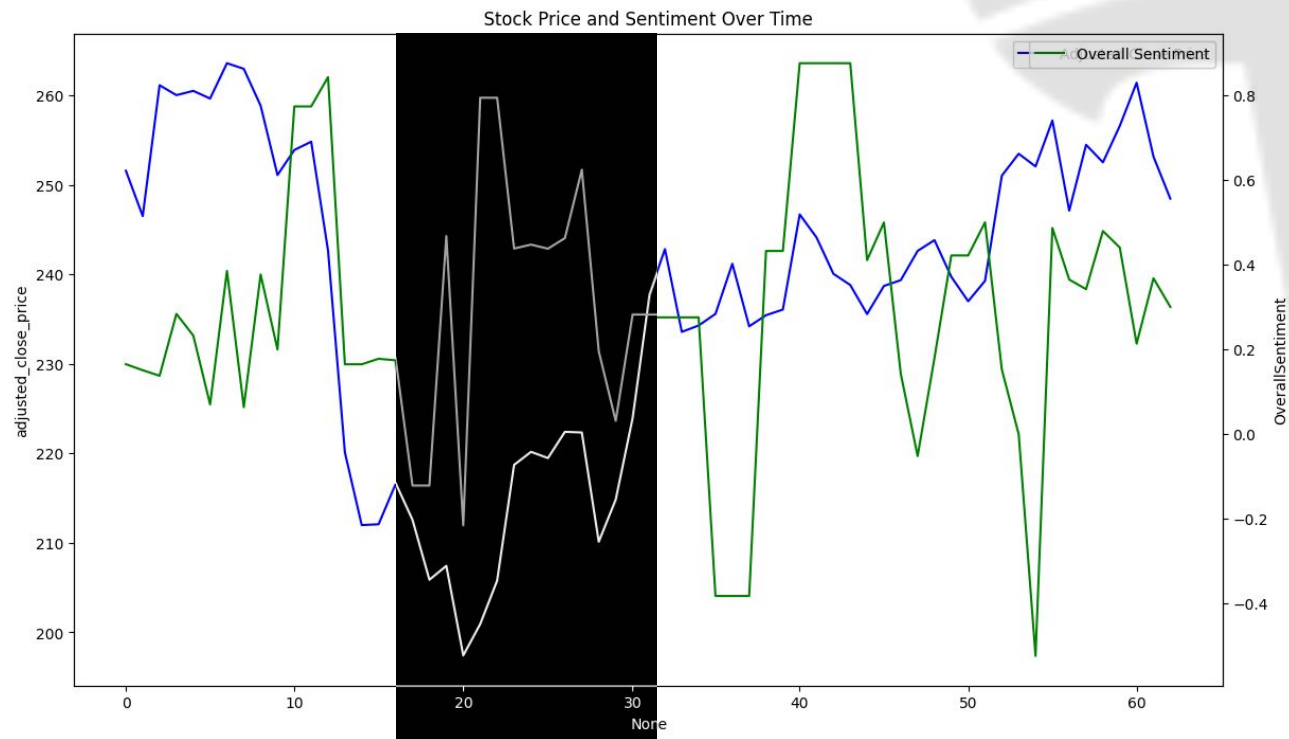
- Predicted percentage change based on sentiment scores
- Used predicted change to calculate future stock prices

4. ARIMA Model:

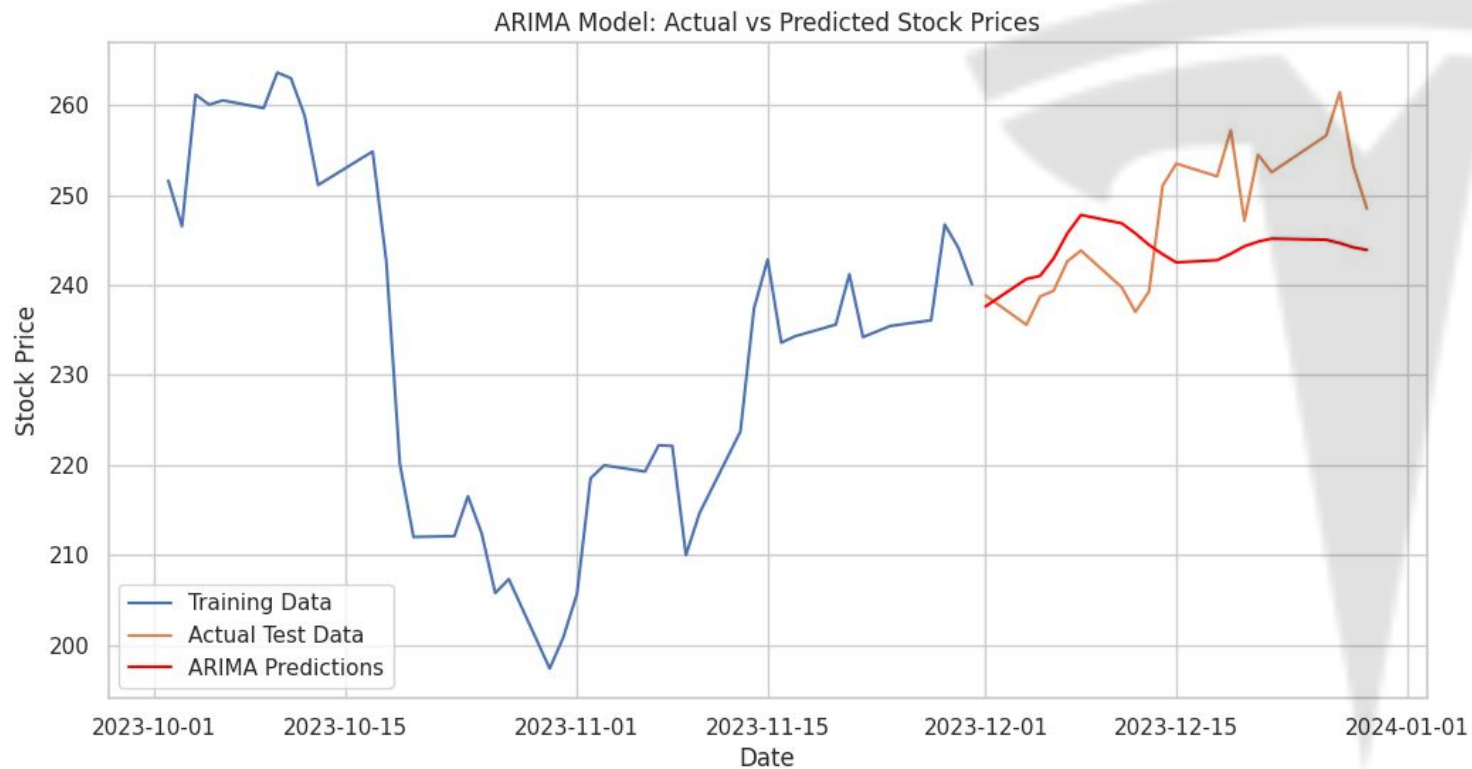
- Combined autoregressive, integrated, and moving average components
- Implemented using statsmodels' ARIMA function



Correlation between Stock Price and Sentiments

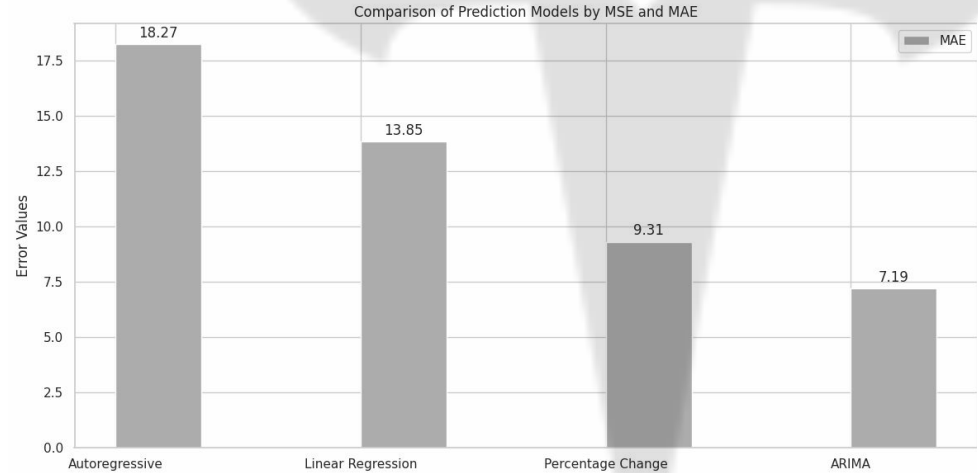


ARIMA Predictions



Comparison of **Results**

Model	Metric (Mean Absolute Error)
Autoregressive	18.27
Linear regression	13.85
Percentage Change	9.31
ARIMA	7.31



Conclusion & Future Work - I

- ARIMA model outperformed other approaches in predicting Tesla stock prices, with the lowest Mean Squared Error (67.64) and Mean Absolute Error (7.19).
- Correlation analysis between sentiment scores and stock prices:
 - Calculated Pearson correlation coefficient between adjusted close price and Overall Sentiment
 - Found a weak positive correlation of 0.22 between sentiment and stock price
 - This suggests a slight tendency for stock prices to move in the same direction as sentiment, but the relationship is not strong
- Integration of sentiment scores with time series models (particularly ARIMA) yielded better results than using historical price data alone, indicating sentiment does play a role in stock price fluctuations, albeit a limited one.

Conclusion & **Future Work** - II

- Explore more advanced machine learning models like LSTM or ensemble methods
- Incorporate a wider range of external factors and extend the analysis to a longer time period
- Investigate the lag between sentiment changes and stock price movements to potentially improve prediction timing

