


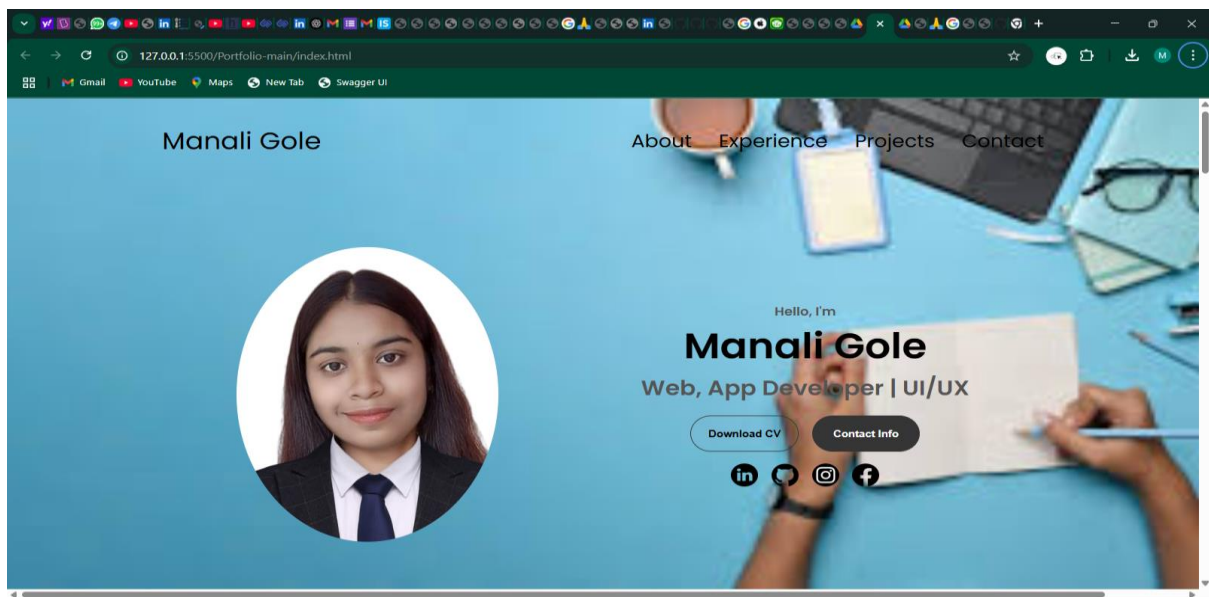
Portfolio Website - Manali Gole

Welcome to my **Personal Portfolio Website!**  This project showcases my **skills, experience, and projects** as a **Web Developer & UI/UX Designer**.

 **Live Demo**






 [View Portfolio](#) *(Replace with actual link once deployed)*

Preview



(Add a screenshot of your portfolio here)

Features

- ✓ **Responsive Design** – Works on all devices 
- ✓ **Modern UI/UX** – Clean and intuitive user interface 
- ✓ **Projects Showcase** – Highlights my work and experience 
- ✓ **Social Media Links** – Connect with me via LinkedIn, GitHub, etc. 
- ✓ **Downloadable Resume** – Easy access to my CV 

Technologies Used

- **HTML5**
- **CSS3** (Flexbox, Grid, Media Queries)
- **JavaScript**

- **Git & GitHub**

Project Structure

Portfolio/

```
|--  assets/      # Images & Icons
|--  index.html    # Main HTML File
|--  style.css     # CSS for Styling
|--  mediaqueries.css # Responsive Design
|--  README.md     # Project Documentation
```

Getting Started

Clone the Repository

git clone <https://github.com//Portfolio.git>

(Replace y with your GitHub username)

Open in Browser

Simply open index.html in your browser to view the portfolio.

Deployment

To make your portfolio live using **GitHub Pages**:

1. Go to **Settings** → **Pages**
 2. Select the main branch and save.
 3. Your portfolio will be available at:
[https:// github.com/manaligole](https://github.com/manaligole) github.io/Portfolio/
-

Contact Me

 Email: manaligole41@gmail.com

 LinkedIn: linkedin.com/in/manali-gole

 GitHub: github.com/manaligole

★ If you like this project, please give it a star! ★