

blinkit

India's Last Minute App

 FILTER PANEL

Outlet Location Type

All

Outlet Size

All

Item Type

All

\$1.20M

TOTAL SALES



\$141

AVG SALES



8523

NO OF ITEMS



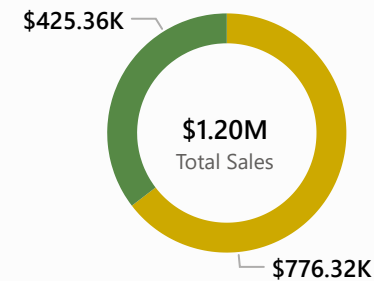
3.9

AVG RATING



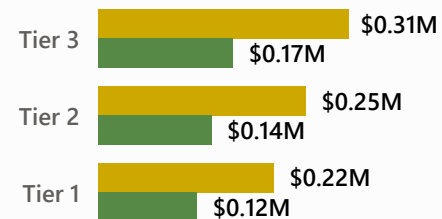
FAT CONTENT

Low Fat Regular

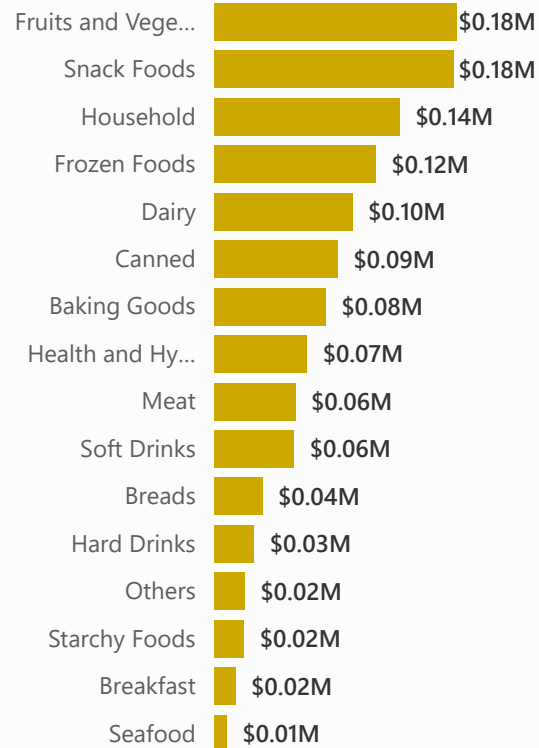


FAT BY OUTLET

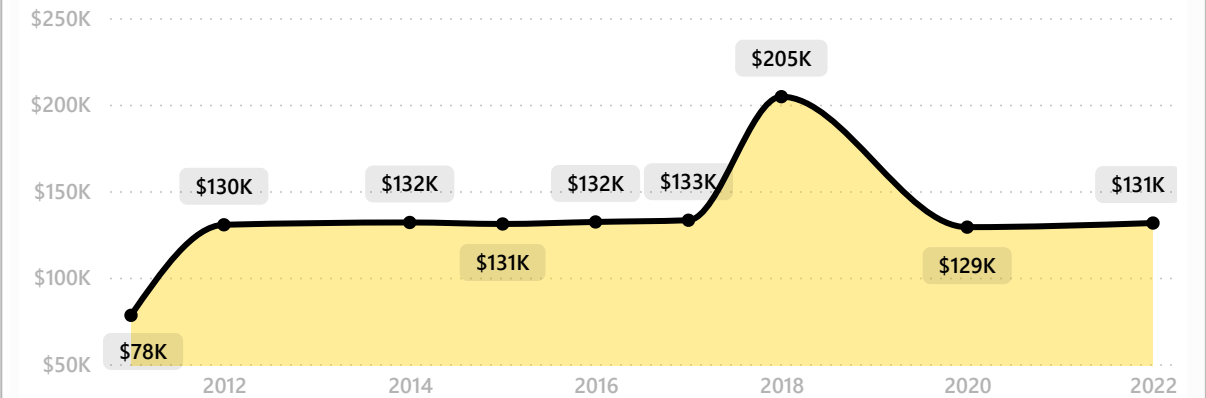
Low Fat Regular



ITEM TYPE

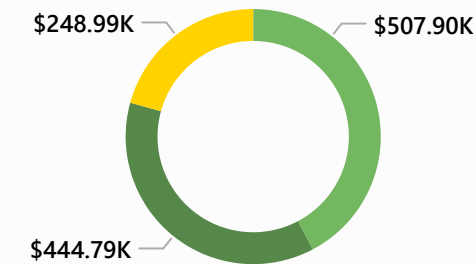


OUTLET ESTABLISHMENT

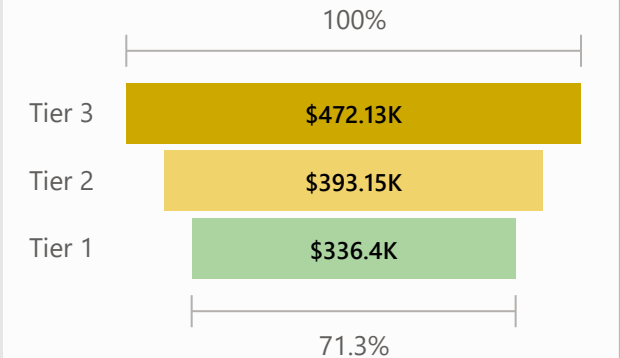


OUTLET SIZE

Medium Small High



OUTLET LOCATION



OUTLET TYPE

Outlet Type	Total Sales	No of Items	Avg Sales	Avg Rating	Avg Visibility
Supermarket Type1	\$788K	5577	\$141	4	0.06
Grocery Store	\$152K	1083	\$140	4	0.10
Supermarket Type2	\$131K	928	\$142	4	0.06
Supermarket Type3	\$131K	935	\$140	4	0.06