

CREDIT CARD TRANSACTION REPORT

Q4

Q3

Q2

Q1

Week_Start_Date

All

Revenue

57M

Amount

46M

Total Interest

8M

Count

656K

Low

Med

High

F

M

Gold

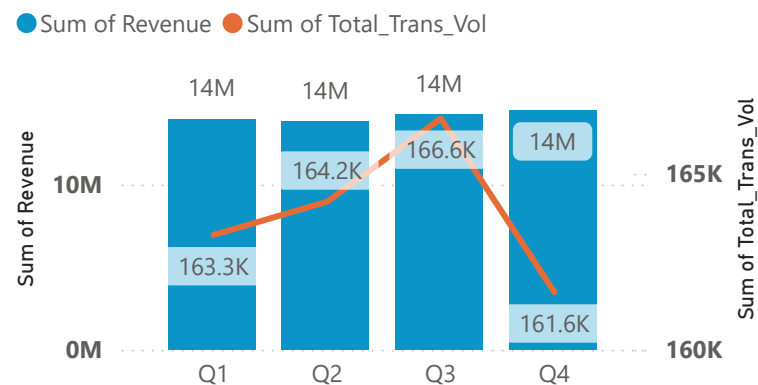
Silver

Blue

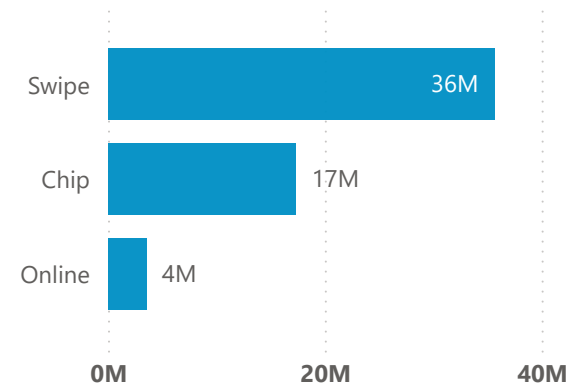
Platinum

| Card_Category | Sum of Revenue | Sum of Total_Trans_Amt | Sum of Interest_Earned |
|---------------|----------------|------------------------|------------------------|
| Blue | 47188612 | 37840749 | 6614173 |
| Silver | 5659109 | 4647596 | 821923 |
| Gold | 2533682 | 2091362 | 384755 |
| Platinum | 1135608 | 953314 | 161629 |
| Total | 56517011 | 45533021 | 7982480 |

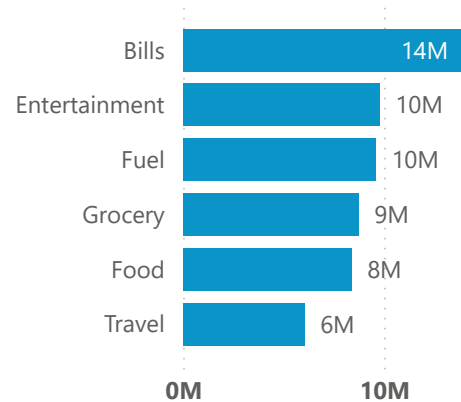
QTR Revenue and Total Trans Count



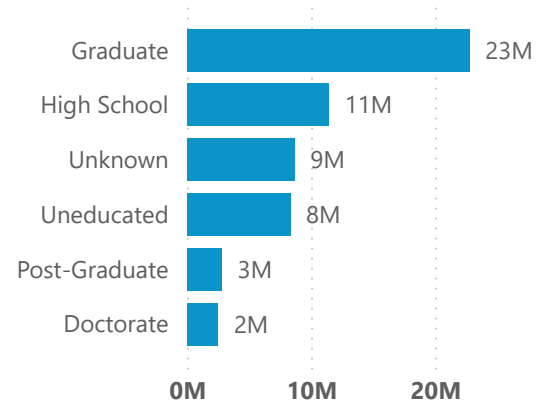
Revenue by Use Chip



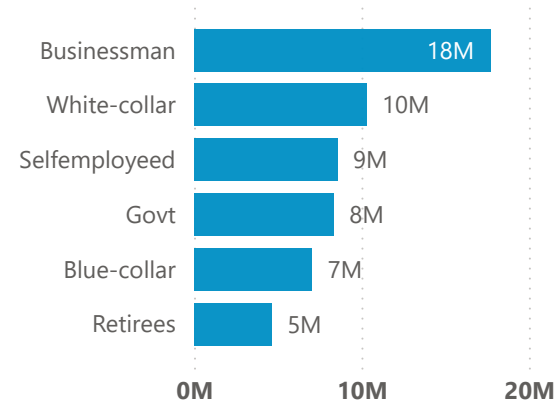
Revenue by Exp Type



Revenue by Education Level



Revenue by Job Type



Revenue by Card Category

