

Credit Card Customer Report

Total Revenue

57M

Total Interest

8M

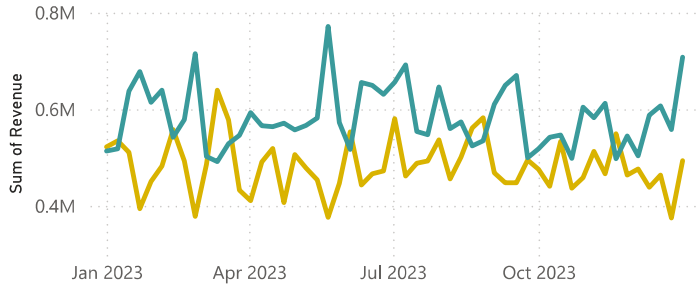
Income

588..

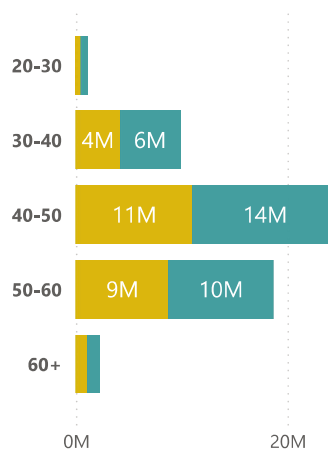
CSS

3.19

Revenue vs Gender



Revenue by Age Group



M

31M

F

26M

Week-Start-Date

All

Low

Mid

High

Gold

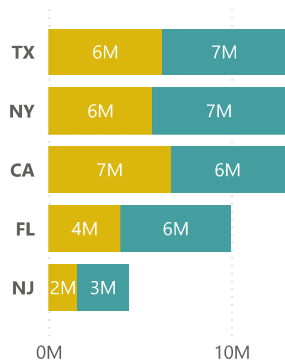
Silver

Blue

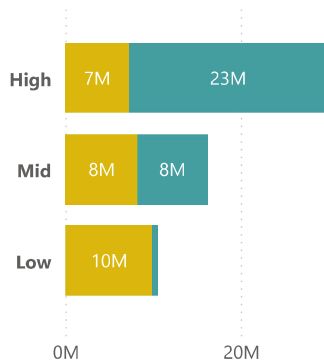
Plat...

customer_job	Sum of Revenue	Sum of interest_earned	Sum of income
Blue-collar	7040606	967751	73516911
Businessman	17697472	2584604	190350431
Govt	8335534	1182231	90834727
Retirees	4617448	641692	49619308
Selfemployeed	8542826	1141510	77659931
White-collar	10283124	1464691	105618475
Total	56517011	7982480	587599783

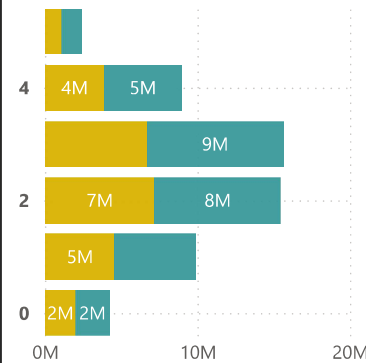
Top 5 States



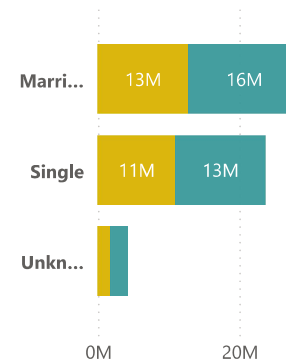
Salary Group by Revenue



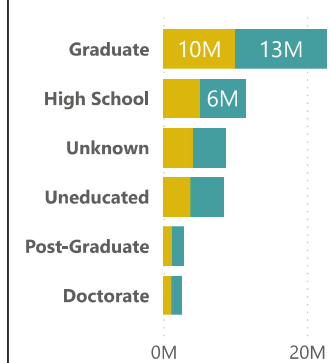
Dependent Count by Revenue



Marital Status



Educational Level



Quick measure