

Credit Card Transaction Report

F

M

Week_Start_Date

All

Medium

Low

High

Silver

Blue

Gold

Platinum

Q4

Q3

Q2

Q1

Total Revenue

55.3M

Transaction Amount

44.5M

Total Interest

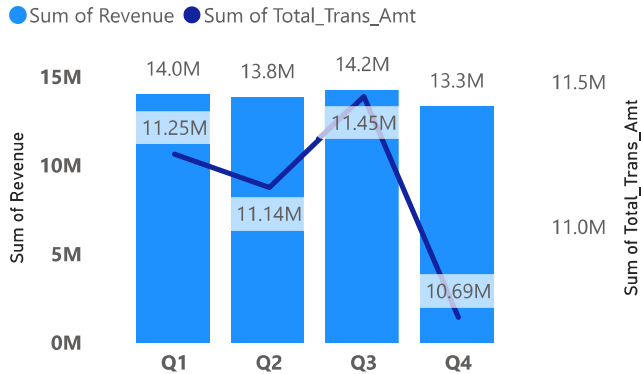
7.8M

Count

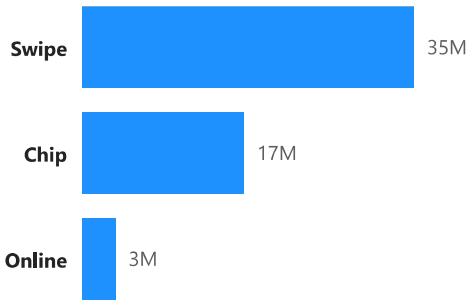
655.7...

Card_Category	Sum of Revenue	Sum of Total_Trans_Amt	Sum of Interest_Earned
Blue	4,61,39,397.74	36957875	64,95,887.74
Silver	55,86,332.28	4586746	8,12,081.28
Gold	24,54,072.16	2024078	3,73,784.16
Platinum	11,35,608.05	953314	1,61,629.05
Total	5,53,15,410.23	44522013	78,43,382.23

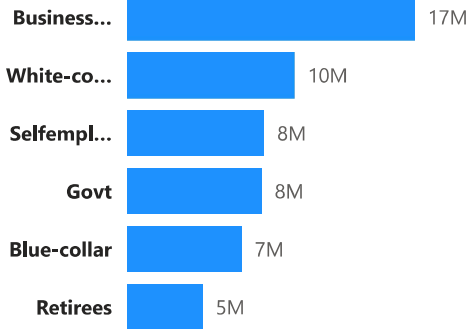
Qtr Revenue and Total Transaction Count



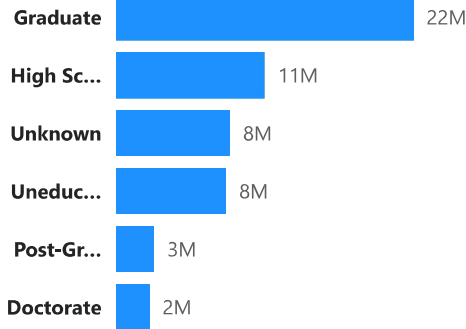
Revenue by Transaction Type



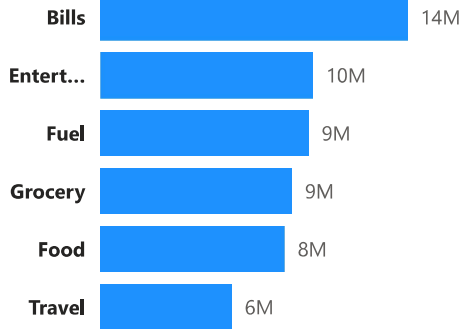
Revenue by Customer Job



Revenue by Education



Revenue by Expenditure



Revenue by Card Category

