



# PIZZA HUT SALES ANALYSIS

pizza\_category

All

order\_date

All



817.9K

Total Revenue



21K

Total Orders



38.31

Average Order Value



50K

Total Pizza Sold



2.32

Average Pizza Per Order

Total Pizza Sold by  
pizza\_category

Classic

15K

Supreme

12K

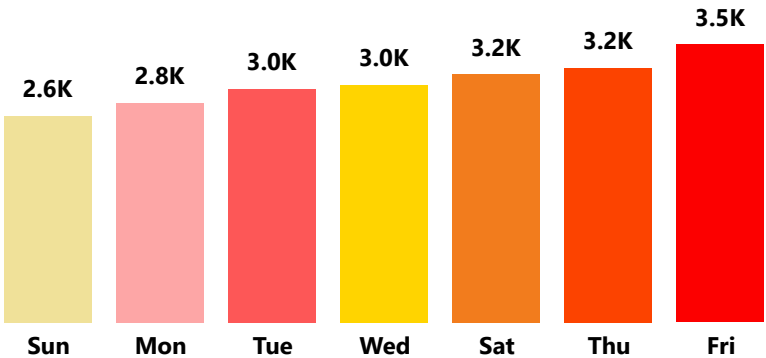
Veggie

12K

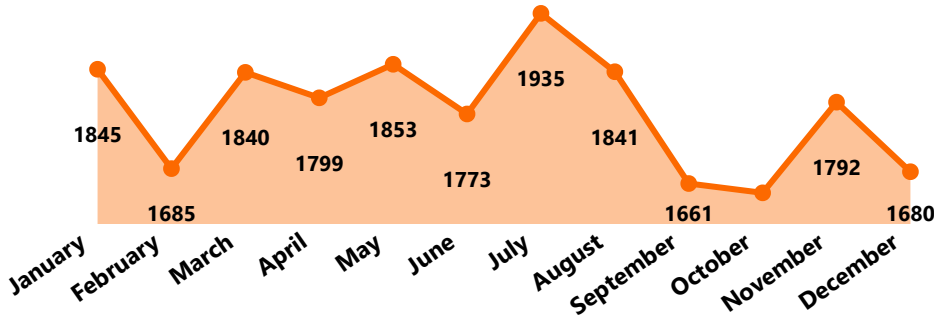
Chicken

11K

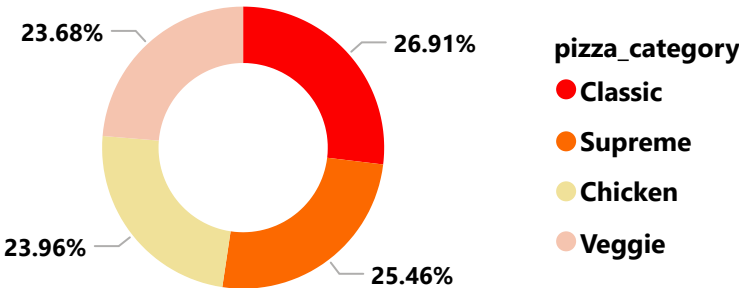
Daily Trends for Total Orders



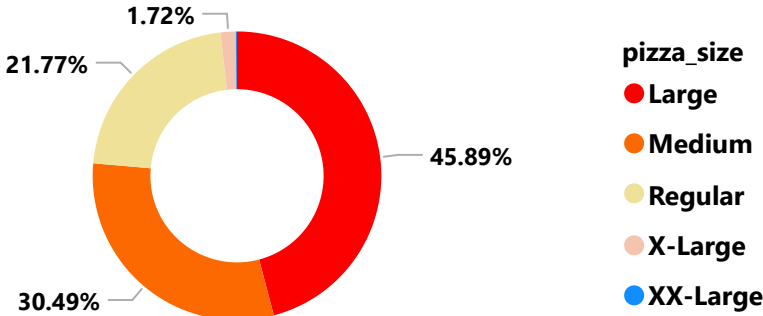
Monthly Trends for Total Orders



% of Sales by Pizza Category



% of Sales by Pizza Size



**DAYS:-**  
Orders are highest on weekends,  
Friday/Saturday evenings.

**MONTHLY:-**  
There are maximum orders from  
month of July and January

**CATEGORY:-**  
Classic Category contributes to  
maximum sales and total orders

**SIZE:-**  
Large size pizza contributes to  
maximum sales

