



Summary

Overview

Details

Purpose of Loan

All

Loan Grade

All

State

All

Loan Category

All

Total Loan Applications

38576

MTD

4314

MoM

6.9%

Total Funded Amount

\$435.76M

MTD

\$53.98M

MoM

13.0%

Total Amount Received

\$473.07M

MTD

\$58.07M

MoM

15.84%

Average Interest Rate

12.05%

MTD

12.36%

MoM

3.5%

Average Debt-to-Income

0.13

MTD

0.14

MoM

2.7%

Good Loan Statistics

86.2%

Number of Applications

33243

Amount Funded

\$370.22M

Amount Received

\$435.79M

NPA Statistics

13.8%

Number of Applications

5333

Amount Funded

\$65.53M

Amount Received

\$37.28M

Data Snapshot

Loan Status	Total Loan Applications	Total Funded Amount	Total Amount Received	MTD Funded Amount	MTD Amount Received	MTD Average Interest	MTD Average DTI
Fully Paid	32145	\$351,358,350	\$411,586,256	\$41,302,025	\$47,815,851	11.77%	0.13
Charged Off	5333	\$65,532,225	\$37,284,763	\$8,732,775	\$5,324,211	14.25%	0.15
Current	1098	\$18,866,500	\$24,199,914	\$3,946,625	\$4,934,318	16.07%	0.15
Total	38576	\$435,757,075	\$473,070,933	\$53,981,425	\$58,074,380	12.36%	0.14



Summary

Overview

Details

Parameter

☐ Number of Applications

☒ Funded Amount

☐ Received Amount

Purpose of Loan

All

Loan Grade

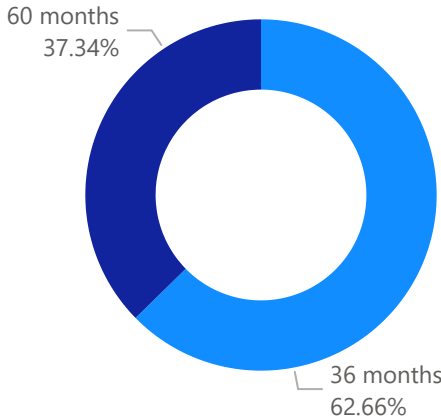
All

Loan Category

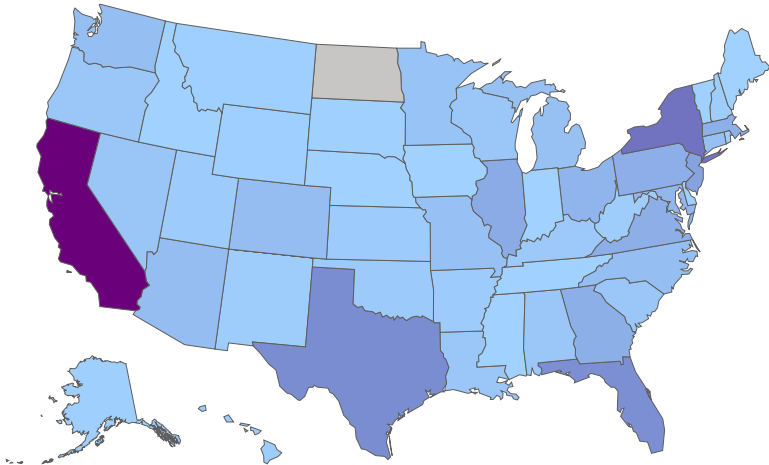
All

Loan Report Overview									
Total Loan Applications		Total Funded Amount		Total Amount Received		Average Interest Rate		Average Debt-to-Income	
38576		\$435.76M		\$473.07M		12.05%		0.13	
MTD	MoM	MTD	MoM	MTD	MoM	MTD	MoM	MTD	MoM
4314	6.9%	\$53.98M	13.0%	\$58.07M	15.84%	12.36%	3.5%	0.14	2.7%

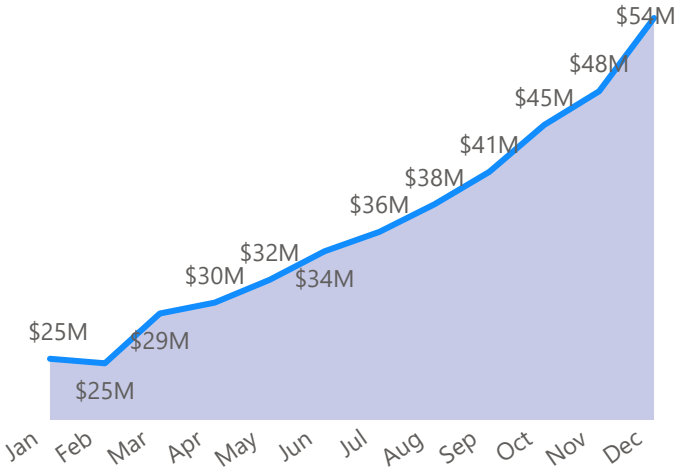
Funded Amount by Loan Tenure




Funded Amount by State



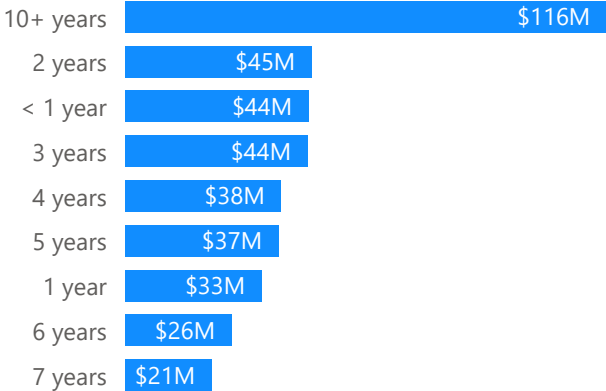
Funded Amount by Month



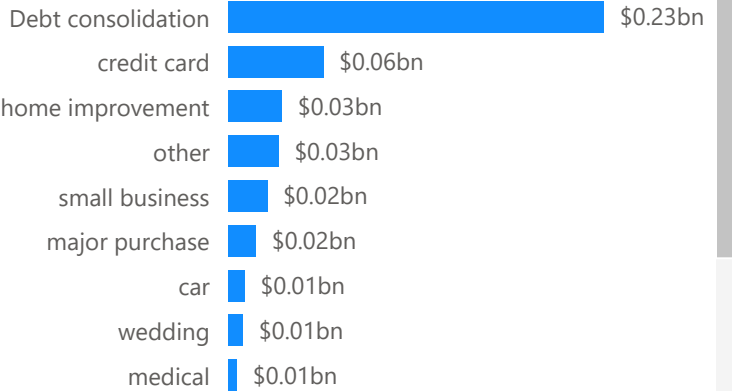
Funded Amount by Home Ownership



Funded Amount by Career Duration



Funded Amount by Loan Purpose





Summary

Overview

Details

Purpose of Loan

All

Loan Grade

All

State

All

Loan Category

All

Loan Report | Details

Total Loan Applications		Total Funded Amount		Total Amount Received		Average Interest Rate		Average Debt-to-Income	
38576		\$435.76M		\$473.07M		12.05%		0.13	
MTD	MoM	MTD	MoM	MTD	MoM	MTD	MoM	MTD	MoM
4314	6.9%	\$53.98M	13.0%	\$58.07M	15.84%	12.36%	3.5%	0.14	2.7%

id	grade	home_ownership	issue_date	loan_status	purpose	term	verification_status	installment	int_rate	last_payment_date	last_credit_pull_date
54734	B	RENT	August 9, 2021	Fully Paid	Debt consolidation	36 months	Verified	829.10	0.12	October 11, 2021	August 12, 2021
55742	B	RENT	May 8, 2021	Fully Paid	credit card	36 months	Not Verified	228.22	0.11	June 11, 2021	August 12, 2021
57245	C	OWN	March 10, 2021	Fully Paid	Debt consolidation	36 months	Not Verified	40.50	0.13	March 13, 2021	May 16, 2021
57416	C	RENT	November 9, 2021	Fully Paid	Debt consolidation	36 months	Not Verified	366.86	0.14	November 12, 2021	May 16, 2021
58915	B	RENT	April 8, 2021	Fully Paid	Debt consolidation	36 months	Not Verified	162.34	0.10	April 11, 2021	March 14, 2021
59006	C	MORTGAGE	September 9, 2021	Fully Paid	credit card	36 months	Not Verified	102.92	0.14	October 12, 2021	September 12, 2021
61390	A	MORTGAGE	February 10, 2021	Fully Paid	credit card	36 months	Not Verified	125.13	0.08	March 12, 2021	March 12, 2021
61419	D	RENT	February 10, 2021	Charged Off	Debt consolidation	36 months	Not Verified	194.02	0.15	October 12, 2021	March 13, 2021
62102	B	RENT	April 10, 2021	Fully Paid	Debt consolidation	36 months	Not Verified	103.08	0.10	February 11, 2021	March 13, 2021
65426	B	MORTGAGE	August 9, 2021	Charged Off	car	36 months	Not Verified	131.22	0.11	June 11, 2021	May 16, 2021
65640	C	MORTGAGE	May 8, 2021	Fully Paid	home improvement	36 months	Not Verified	87.19	0.11	May 11, 2021	April 15, 2021
66431	B	RENT	February 9, 2021	Fully Paid	Debt consolidation	36 months	Not Verified	84.12	0.12	March 12, 2021	March 12, 2021
66749	C	MORTGAGE	December 8, 2021	Fully Paid	Debt consolidation	36 months	Not Verified	360.43	0.13	January 12, 2021	December 11, 2021
66943	B	RENT	August 10, 2021	Fully Paid	Debt consolidation	60 months	Not Verified	61.57	0.11	October 11, 2021	July 14, 2021
66964	D	MORTGAGE	June 8, 2021	Fully Paid	Debt consolidation	36 months	Not Verified	253.58	0.13	June 11, 2021	June 11, 2021
67503	A	MORTGAGE	October 9, 2021	Fully Paid	Debt consolidation	36 months	Not Verified	316.11	0.09	February 12, 2021	February 14, 2021
68163	A	MORTGAGE	February 10, 2021	Fully Paid	small business	36 months	Not Verified	92.82	0.07	February 13, 2021	February 13, 2021
68381	A	RENT	March 8, 2021	Fully Paid	Debt consolidation	36 months	Not Verified	209.54	0.09	March 11, 2021	March 15, 2021
68817	C	MORTGAGE	March 8, 2021	Fully Paid	major purchase	36 months	Not Verified	327.53	0.11	September 10, 2021	September 10, 2021
68926	D	RENT	August 8, 2021	Fully Paid	moving	36 months	Verified	77.69	0.13	September 11, 2021	May 16, 2021
69001	A	MORTGAGE	September 9, 2021	Fully Paid	credit card	36 months	Not Verified	476.58	0.09	July 12, 2021	August 15, 2021
69124	B	MORTGAGE	March 8, 2021	Fully Paid	Debt consolidation	36 months	Not Verified	584.12	0.10	April 11, 2021	May 16, 2021
69168	E	RENT	April 8, 2021	Fully Paid	major purchase	36 months	Verified	173.65	0.15	April 11, 2021	May 16, 2021
69251	A	MORTGAGE	May 8, 2021	Fully Paid	other	36 months	Not Verified	188.02	0.08	May 11, 2021	May 11, 2021
69550	D	RENT	May 10, 2021	Fully Paid	Debt consolidation	60 months	Not Verified	268.40	0.15	August 14, 2021	May 16, 2021
69828	A	OWN	March 8, 2021	Fully Paid	other	36 months	Not Verified	474.42	0.09	August 11, 2021	August 11, 2021
69924	D	RENT	March 8, 2021	Fully Paid	credit card	36 months	Not Verified	339.60	0.14	April 11, 2021	February 16, 2021
69990	A	RENT	February 10, 2021	Fully Paid	credit card	36 months	Not Verified	484.85	0.08	February 13, 2021	February 13, 2021
70348	C	RENT	March 8, 2021	Fully Paid	Debt consolidation	36 months	Not Verified	320.19	0.12	May 10, 2021	May 16, 2021
76597	B	MORTGAGE	July 7, 2021	Fully Paid	other	36 months	Not Verified	159.03	0.09	July 10, 2021	July 10, 2021