

Super Store Sales Dashboard

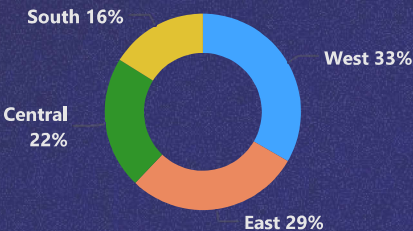
Central

East

South

West

Sum of Sales by Region



Order

22K

Sales

1.6M

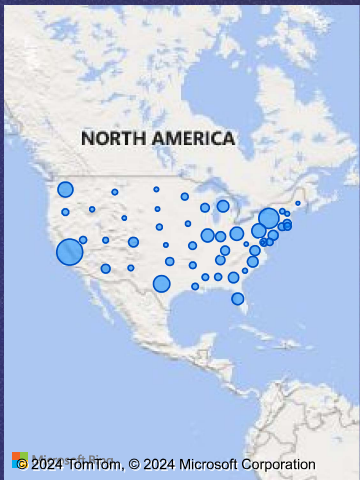
Profit

175K

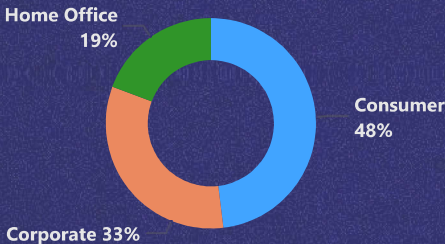
Ship Days

4

Sum of Sales and Sum of Profit by State

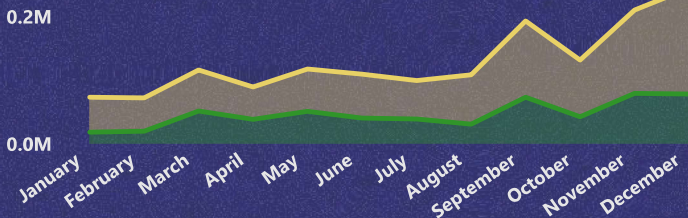


Sum of Sales by Segment

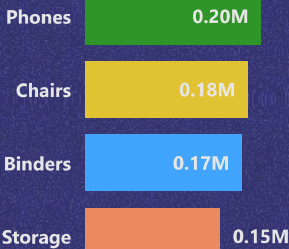


Monthly Sales by YoY

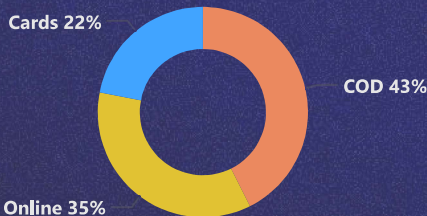
Year ● 2019 ● 2020



Sales by SubCategory




Sum of Sales by Payment Mode




Monthly Profit by YoY

Year ● 2019 ● 2020



Sales by Category



Sales by Ship Mode

