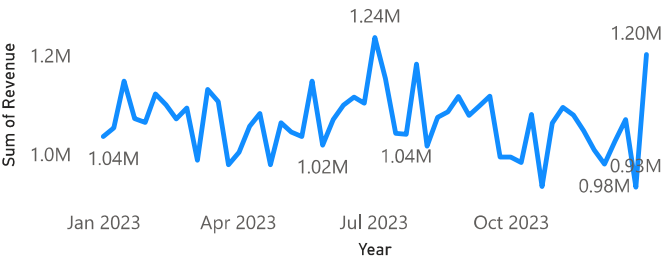
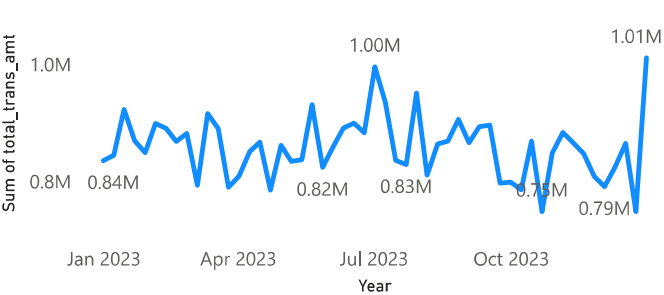


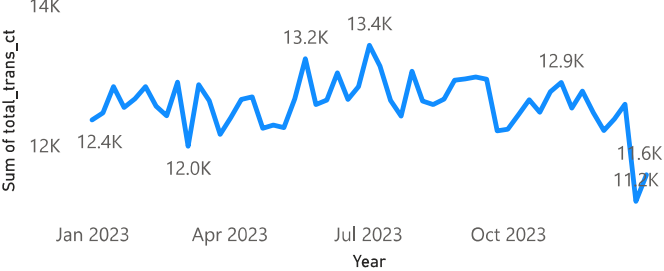
Sum of Revenue by Year, Quarter, Month and Day



Sum of total_trans_amt by Year, Quarter, Month and Day



Sum of total_trans_ct by Year, Quarter, Month and Day

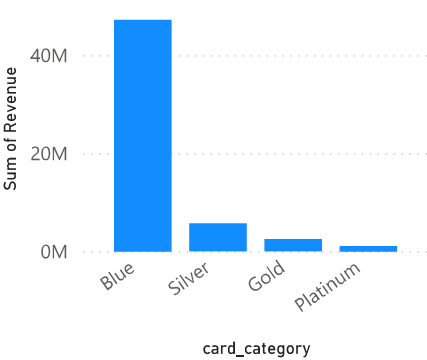


Week_num2	Previous_week_Revenue	Current_week_Revenue	Wow revenue
53	933134	1201601	28.8%
52	1070439	933134	-12.8%
51	1026549	1070439	4.3%
50	980152	1026549	4.7%
49	1008777	980152	-2.8%
48	1047120	1008777	-3.7%

Week_num2	prev week trans amt	current week trans amt	wow trans amt
53	748677	1011008	35.04%
52	865275	748677	-13.48%
51	824791	865275	4.91%
50	791352	824791	4.23%
49	808623	791352	-2.14%
48	847375	808623	-4.57%
47	865727	847375	-2.12%
Total	748677	1011008	35.04%

Week_num2	prev week trans count	current week trans count	wow trans count
53	11203	11583	3.39%
52	12587	11203	-11.00%
51	12376	12587	1.70%
50	12215	12376	1.32%
49	12470	12215	-2.04%
48	12775	12470	-2.39%
47	12533	12775	1.93%
Total	11203	11583	3.39%

Sum of Revenue by card_category



activation_30_days	%GT Count of activation_30_days
0	42.54%
1	57.46%
Total	100.00%

delinquent_acc	%GT Count of delinquent_acc
0	14.75%
0	17.81%
0	14.00%
0	9.16%
0	23.87%
Total	100.00%