

BANK LOAN REPORT | SUMMARY



- Summary
- Overview
- Details

State

All

Grade

All

Purpose

All

Total Loan Applications

38.6K

MTD

4.3K

MoM

6.9%

Total Funded Amount

\$435.8M

MTD

\$54.0M

MoM

13.0%

Total Amount Received

\$473.1M

MTD

\$58.1M

MoM

15.8%

Average Interest Rate

12.0%

MTD

12.4%

MoM

3.5%

Average DTI

13.3%

MTD

13.7%

MoM

2.7%

GOOD LOAN ISSUED

86.2%

Good Loan Applications

33K

Good Loan Funded Amount

\$370.2M

Good Loan Amount Received

\$435.8M

BAD LOAN ISSUED

13.8%

Bad Loan Applications

5K

Bad Loan Funded Amount

\$65.5M

Bad Loan Amount Received

\$37.3M

LOAN STATUS							
loan_status	Total Loan Application	Total Funded Amount	Total Amount Received	MTD Funded Applications	MTD Total Amount Received	Avg Interest Rate	Avg DTI
Fully Paid	32145	\$35,13,58,350	\$41,15,86,256	\$4,13,02,025	\$4,78,15,851	11.64%	13.17%
Current	1098	\$1,88,66,500	\$2,41,99,914	\$39,46,625	\$49,34,318	15.10%	14.72%
Charged Off	5333	\$6,55,32,225	\$3,72,84,763	\$87,32,775	\$53,24,211	13.88%	14.00%
Grand Total	38576	\$43,57,57,075	\$47,30,70,933	\$5,39,81,425	\$5,80,74,380	12.05%	13.33%



BANK LOAN REPORT | OVERVIEW

Summary

Overview

Details

Select Measure

Total Funded Amo... ▾

State

WI ▾

Grade

All ▾

Good Vs Bad Loan

All ▾

Total Loan Applications

446

MTD

MoM

0.0K

-12.5%

Total Funded Amount

\$5.1M

MTD

MoM

\$0.6M

-10.1%

Total Amount Received

\$5.5M

MTD

MoM

\$0.8M

12.0%

Average Interest Rate

12.1%

MTD

MoM

12.6%

3.4%

Average DTI

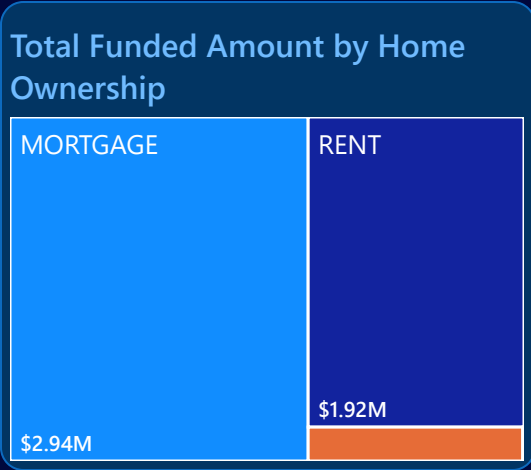
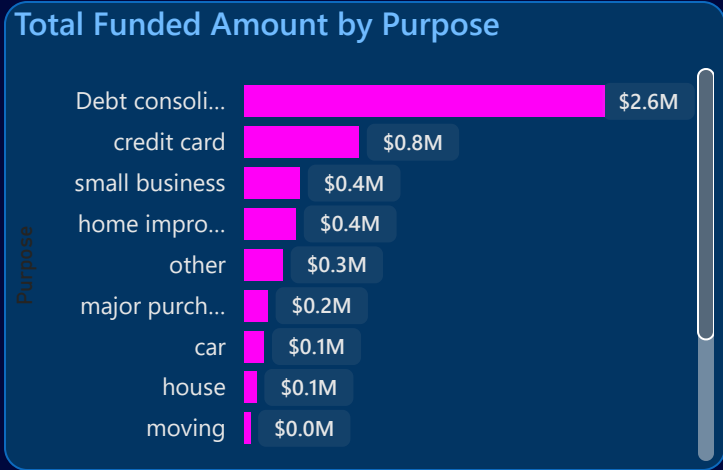
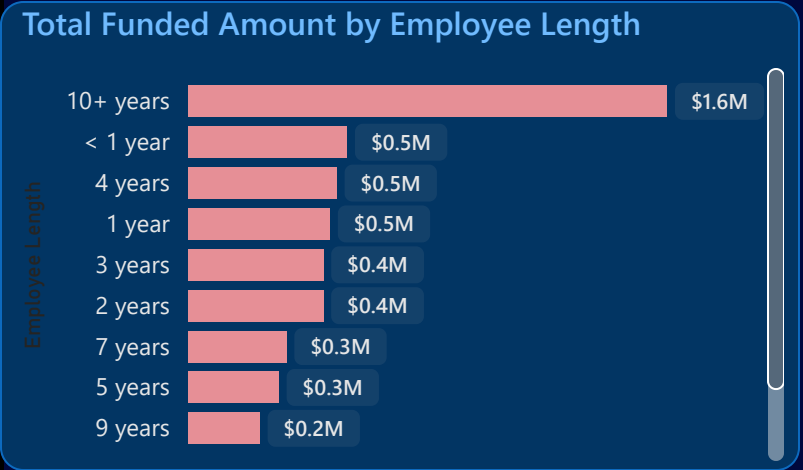
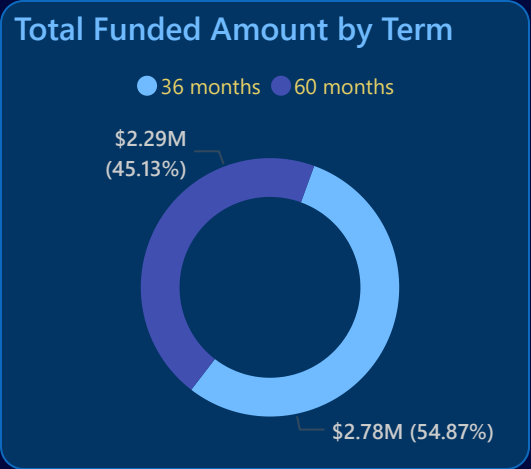
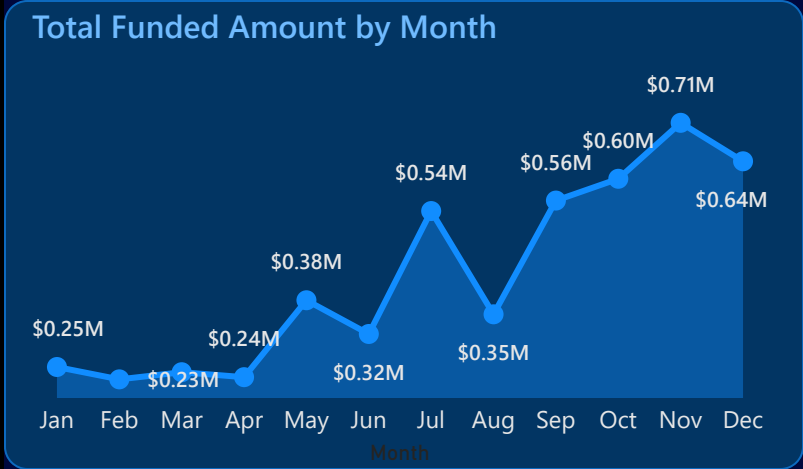
13.5%

MTD

MoM

14.5%

3.0%



BANK LOAN REPORT | DETAILS



Total Loan Applications

38.6K

MTD4.3KMoM6.9%

Total Funded Amount

\$435.8M

MTD\$54.0MMoM13.0%

Total Amount Received

\$473.1M

MTD\$58.1MMoM15.8%

Average Interest Rate

12.0%

MTD12.4%MoM3.5%

Average DTI

13.3%

MTD13.7%MoM2.7%

Summary

Overview

Details

State

All

Grade

All

Good Vs Bad Loan

All

id	Purpose	Home Ownership	Grage	Sub Grade	Issue Date	Funded Amount	Int Rate	Installments	Amount Received
54734	Debt consolidation	RENT	B	B4	09 August 2021	\$25,000	0.12	829.10	\$29,330
55742	credit card	RENT	B	B5	08 May 2021	\$7,000	0.11	228.22	\$8,216
57245	Debt consolidation	OWN	C	C2	10 March 2021	\$1,200	0.13	40.50	\$1,458
57416	Debt consolidation	RENT	C	C3	09 November 2021	\$10,800	0.14	366.86	\$13,208
58915	Debt consolidation	RENT	B	B3	08 April 2021	\$7,500	0.10	162.34	\$5,844
59006	credit card	MORTGAGE	C	C5	09 September 2021	\$3,000	0.14	102.92	\$3,705
61390	credit card	MORTGAGE	A	A5	10 February 2021	\$4,000	0.08	125.13	\$4,452
61419	Debt consolidation	RENT	D	D2	10 February 2021	\$5,600	0.15	194.02	\$6,475
62102	Debt consolidation	RENT	B	B1	10 April 2021	\$3,200	0.10	103.08	\$3,414
65426	car	MORTGAGE	B	B1	09 August 2021	\$4,000	0.11	131.22	\$2,755
65640	home improvement	MORTGAGE	C	C2	08 May 2021	\$5,000	0.11	87.19	\$3,154
66431	Debt consolidation	RENT	B	B5	09 February 2021	\$2,525	0.12	84.12	\$3,028
66749	Debt consolidation	MORTGAGE	C	C4	08 December 2021	\$10,625	0.13	360.43	\$12,975
66943	Debt consolidation	RENT	B	B4	10 August 2021	\$2,800	0.11	61.57	\$3,144
66964	Debt consolidation	MORTGAGE	D	D3	08 June 2021	\$7,500	0.13	253.58	\$9,129
67503	Debt consolidation	MORTGAGE	A	A4	09 October 2021	\$10,000	0.09	316.11	\$11,280
68163	small business	MORTGAGE	A	A3	10 February 2021	\$3,000	0.07	92.82	\$3,342
68381	Debt consolidation	RENT	A	A5	08 March 2021	\$6,625	0.09	209.54	\$7,542
68817	major purchase	MORTGAGE	C	C1	08 March 2021	\$10,000	0.11	327.53	\$11,709