

\$3,59,053

Funding amount

B

1072

Unicorns

15

Industry

6

Continent

257

City

537

Count of Funding

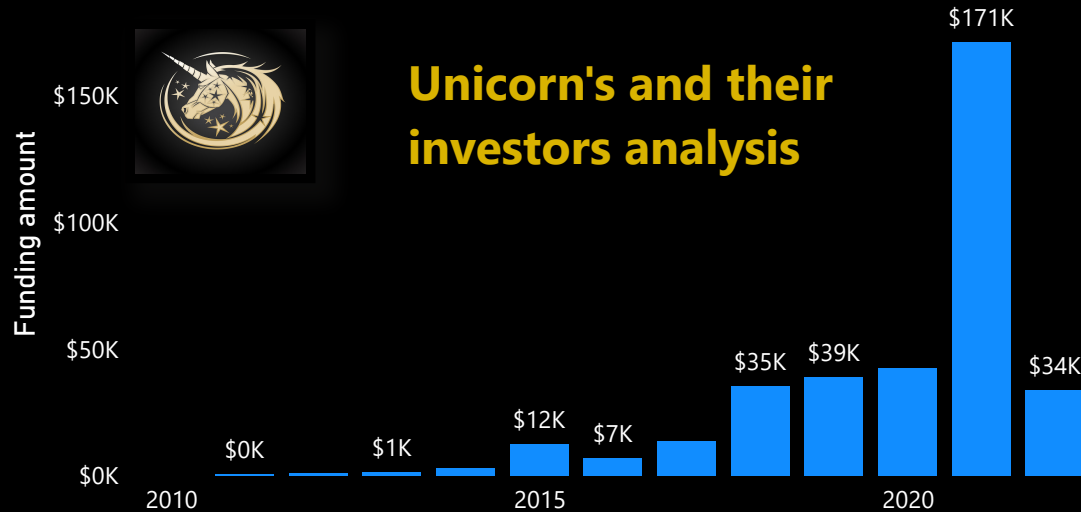
\$3.71K

Company Valuation

B

RESET

Funding amount by Year



Unicorn's and their investors analysis

Industry

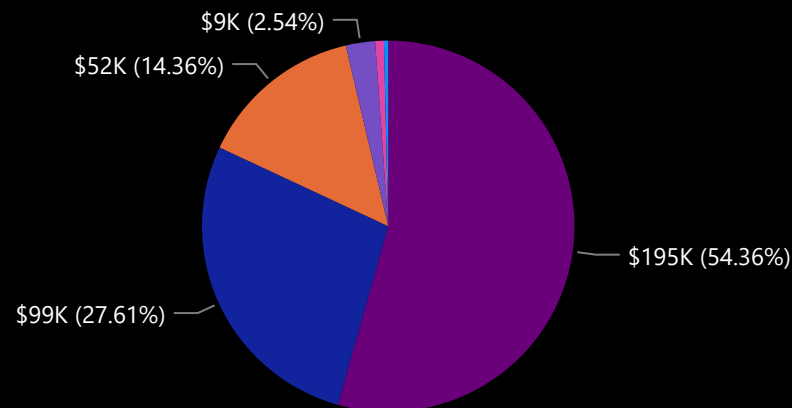
Funding Amount (\$B)

Count of Investors

Industry	Funding Amount (\$B)	Count of Investors
Fintech	\$78,026	223
Internet software & services	\$63,964	205
E-commerce & direct-to-consumer	\$42,469	110
Health	\$25,952	74
Artificial intelligence	\$22,826	84
Supply chain, logistics, & delivery	\$20,417	57
Other	\$18,066	58
Cybersecurity	\$17,936	49
Data management & analytics	\$12,986	41
Mobile & telecommunications	\$12,886	38
Hardware	\$12,394	34
Total	\$3,59,053	1059

Funding amount by Continent

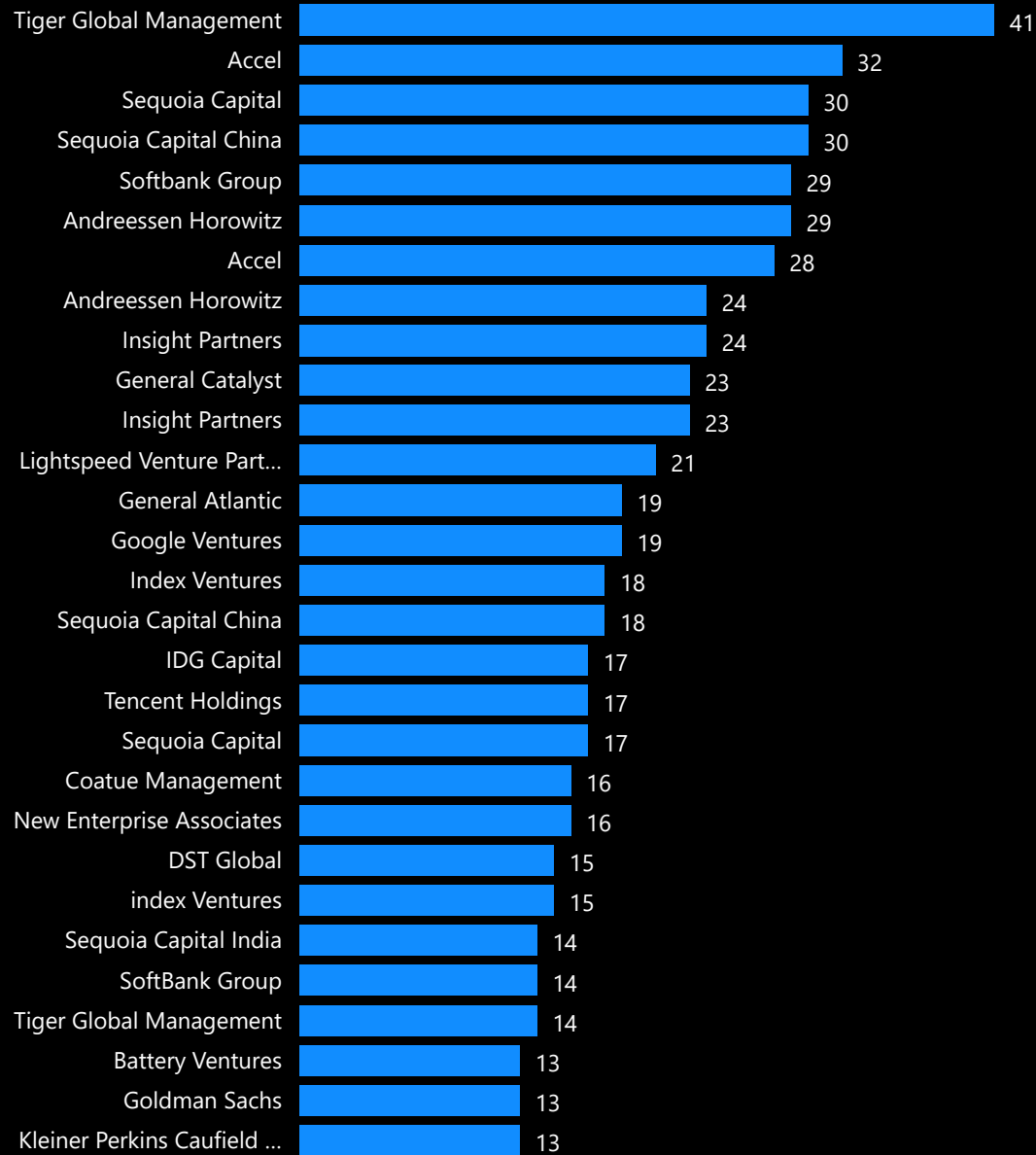
North America Asia Europe South America Oceania Africa



Count of Company by Country



Count of Company by Investors



0

20

40



Investors Count in Companies

Company

All

