



2 MEETERS
FUNCTIONAL REQUIREMENTS

18th May 2022

PROJECT DETAILS

CLIENT NAME	Convrtx
FIGMA	https://www.figma.com/file/PRR5E3iE6Nqab1PHZ6ShM7/2Meeters_(Christian)?node-id=0%3A1
PRODUCT DESCRIPTION	To have mobile-based platform that enables people to build real-world connections safely while minimizing anxiety and fear of rejection
DEVELOPMENT OBJECTIVE	<p>Develop a mobile app that allows:</p> <ul style="list-style-type: none">• People can meet each other• Can search people within their radius

2 MEETERS APP FEATURES

- Splash Screen
- User registration & login
- User profile
 - Details
 - About
 - Interests
 - Location
- View users nearest to you
- View all users
- Send connection requests
- View accepted requests
- Book appointment for meeting
- Sync appointment with calendar
- Notifications
 - View new chats
 - Upcoming appointment for meeting
- Display nearest users based on their location & interest
- Privacy settings
 - Enable user to turn on & off location sharing setting
 - Enable user to select what information they can display on their profile
- Social Media Integration
 - Can tweet about the meetup place
 - Can post picture to instagram
- View partnered meetup places
- Display available discounts in partnered restaurants, cafe or bar
- Display vaccination status

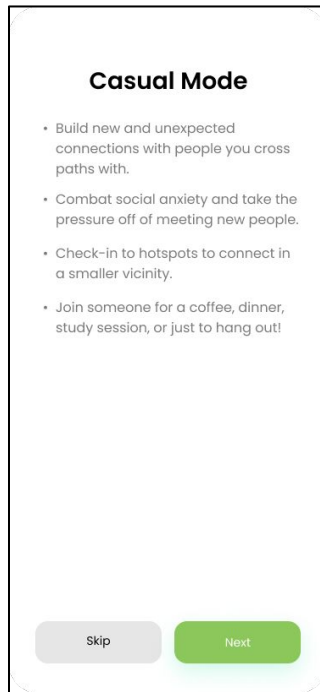

2 MEETERS MVP FEATURES

- Splash Screen
- User registration & login
- User profile
 - Details
 - About
 - Interests
 - Location
- View users nearest to you
- View all users
- Send connection requests
- View accepted requests
- Book appointment for meeting
- Sync appointment with calendar
- Notifications
 - View new chats
 - Upcoming appointment for meeting
- Display nearest users based on their location & interest
- Privacy settings
 - Enable user to turn on & off location sharing setting
 - Enable user to select what information they can display on their profile
- Social Media Integration
 - Can tweet about the meetup place
 - Can post picture to instagram
- View partnered meetup places
- Display available discounts in partnered restaurants, cafe or bar
- Display vaccination status

SPLASH SCREEN

Module Name	Splash Screen
Module Description	Used to introduce the users to the app & all its features
Functionality of the module. (flow of information) and details.	<ul style="list-style-type: none">• User can swipe right or click on next to go through the information• User can click on skip to skip the splash screen• Skipping or going to the end of the splash screen brings the user to the account creation page• The splash screens are only displayed after the first install & launch of the app. After closing the app & launching the app does not displays the splash screen• Next launch of the app takes the user to the login module
Users of the module	Customers who want to meet other people
How does the access to the model or UI differ perusers.	Same functionality of the splash screen
Screenshots if any.	See next slide

SPLASH SCREEN





CREATE ACCOUNT

Module Name	Create Account Module
Module Description	User can click on signup module for registering on the app.
Functionality of the module. (flow of information) and details.	<p>User clicks on new account & enters</p> <ul style="list-style-type: none">• First name• Last name• Email• Enter password - show password shows the password• Confirm password - should match the enter password field• Clicking Next sends an OTP to the users registered email address• Users accepts the T&C's• User completes About you• User selects gender• Uploads his ID• By default casual profile selected (as part of the MVP feature)
Users of the module	The people who are using this going to use the app
How does the access to the model or UI differ perusers.	Fairfighter
Screenshots if any.	See next slide



CREATE ACCOUNT

Welcome To





sign in with

 FACEBOOK  GOOGLE

Start with email or phone

Already have an account? Sign In

Hi there!

Create a new account

Name

Margal

Email Address

margal@gmail.com

Mobile Number

Please enter your mobile number



Password

Re-type password

Please re-type your password

Sign Up

or

 FACEBOOK  GOOGLE

By clicking Sign Up, you agree to our Terms & Conditions & Privacy Policy

Already have an account? Sign In

Verification code

Please enter your verification code sent to margal@gmail.com

6 2 9 1

Didn't receive a code? Resend

Verify

Terms and Condition

Welcome to 2Meeters!

These terms and conditions outline the rules and regulations for using 2Meeters's Website, located at www.2meeters.com.

By accessing this website we assume you accept these terms and conditions. Do not continue to use 2Meeters if you do not agree to take all of the terms and conditions stated on this page.

The following terminology applies to these Terms and Conditions, Privacy Statement and Disclaimer Notice and all Agreements: "Client", "You" and "Your" refers to you, the person log on this website and compliant to the Company's terms and conditions, "The Company", "Ourselves", "We", "Our" and "Us", refers to our Company. "Party", "Parties", or "Us", refers to both the Client and ourselves. All terms refer to the offer, acceptance and consideration of payment necessary to undertake the process of our assistance to the Client in the most appropriate manner for the express purpose of meeting the Client's needs in respect of provision.

☐ I agree with Terms and Condition

I Agree

About You

Please enter informations about you.

Nickname

Margal

Age

Set your age

24 25 26

Gender

Male ☐ Female ☒ Custom ☐

I identify as a...

Next

Choose One

Other second identity

☐ in biology

☐ in language

☐ in sport

☐ in chess and board game

☐ in film

☐ in music and sound

☐ in video games

☐ in science fiction

☐ in history

☐ in philosophy

☐ in psychology

☐ in science

☐ in mathematics

☐ in art

☐ in literature

☐ in religion

☐ in politics

☐ in technology


☐ in sports

Next

Upload your School ID

Please enter informations about you.

Upload your ID here



Next

Choose Your Default Profile

Casual ☒ Business ☐

Done

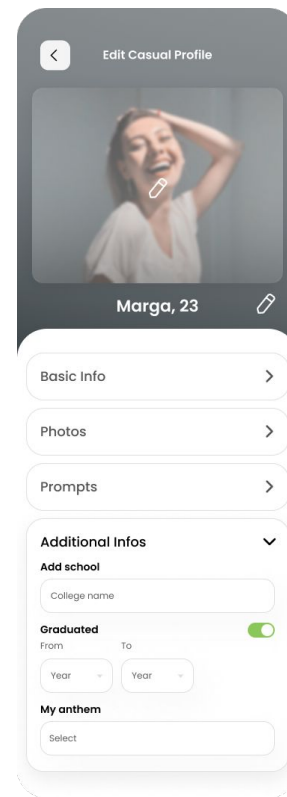
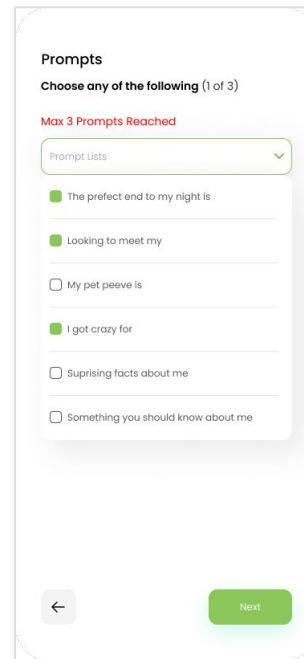
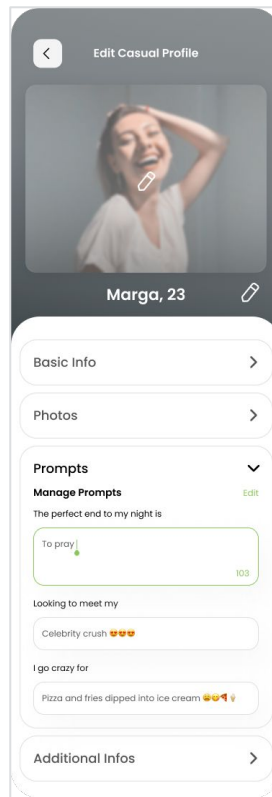
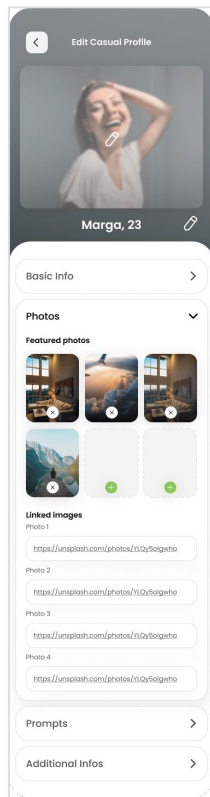
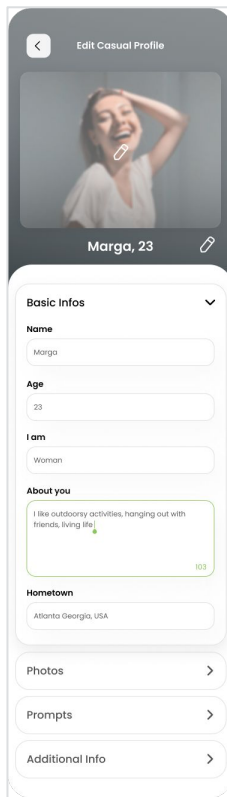
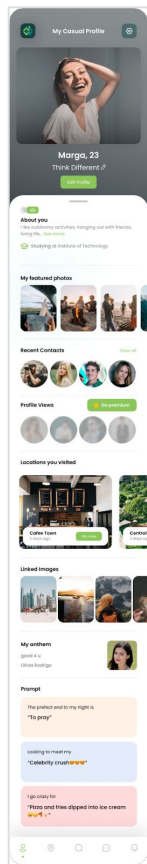
HOME SCREEN - PROFILE EDIT

Module Name	Home screen profile edit
Module Description	This module displays the home screen of the user. They can update their profile information
Functionality of the module. (flow of information) and details.	<ul style="list-style-type: none">• Has the following buttons<ul style="list-style-type: none">◦ Settings icon which the user can change to either business mode or casual profile. For MVP on casual profile is enabled◦ Edit profile◦ Profile◦ Maps◦ Search◦ Chats◦ Notification• Clicking on Edit profile<ul style="list-style-type: none">◦ Allows the user to update their profile picture◦ Basic Info<ul style="list-style-type: none">■ Name■ Age■ I am■ About you (maximum of 200 words)■ Hometown■ Save button to save information◦ Photos<ul style="list-style-type: none">■ Add new photos from the device

HOME SCREEN - PROFILE EDIT

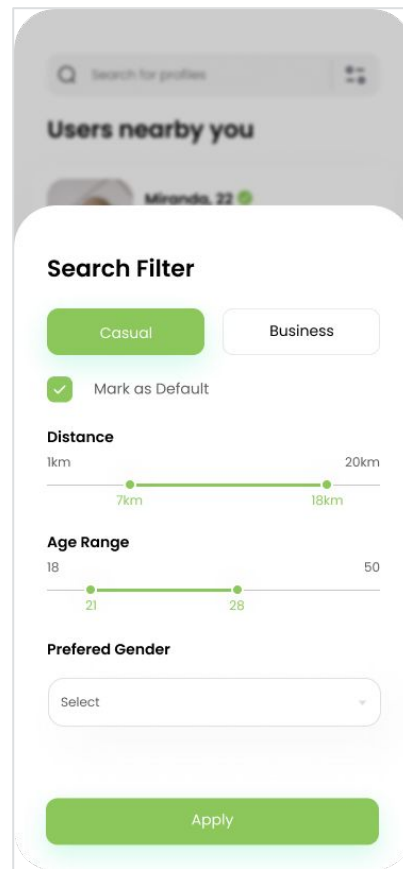
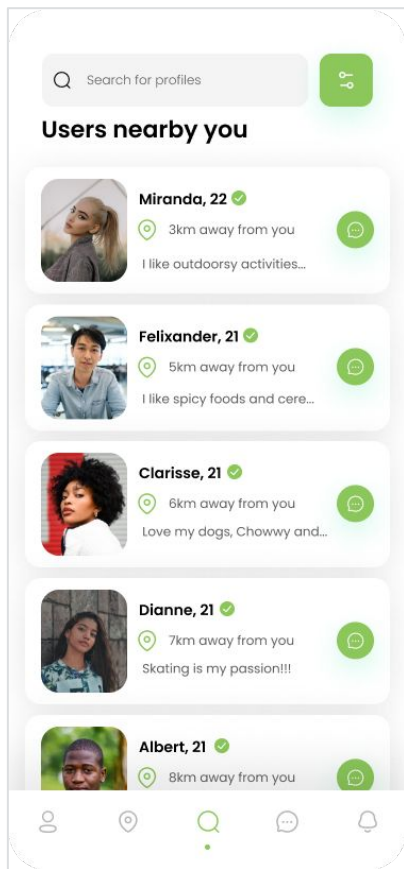
Functionality of the module. (flow of information) and details.	<ul style="list-style-type: none">• Prompts<ul style="list-style-type: none">◦ User can select a maximum of 3 prompts from the list◦ The perfect end to my night is (maximum 200 words). Words beyond 200 should be highlighted in red◦ Looking to meet my (maximum 50 words). Words beyond 50 should be highlighted in red◦ I go crazy for (maximum 50 words). Words beyond 50 should be highlighted in red◦ Save button to save the information• Additional information<ul style="list-style-type: none">◦ Add school or college name◦ Graduation<ul style="list-style-type: none">■ Has drop down for years at from & to◦ Save button to save information• My anthem is not covered in the scope of MVP• There is a button to make your profile visible or invisible to search situated above you.• Recent contacts - shows the recent friends that you have added.<ul style="list-style-type: none">◦ Clicking on view all displays all the friends that you have made• Profile views - is not implemented for the MVP release• Locations you visited -<ul style="list-style-type: none">◦ Shows the location that the user has visited◦ Should have a button for adding the location
Users of the module	The people who are using this going to use the app
How does the access to the model or UI differ perusers.	-
Screenshots if any.	See next slide

HOME SCREEN - PROFILE EDIT



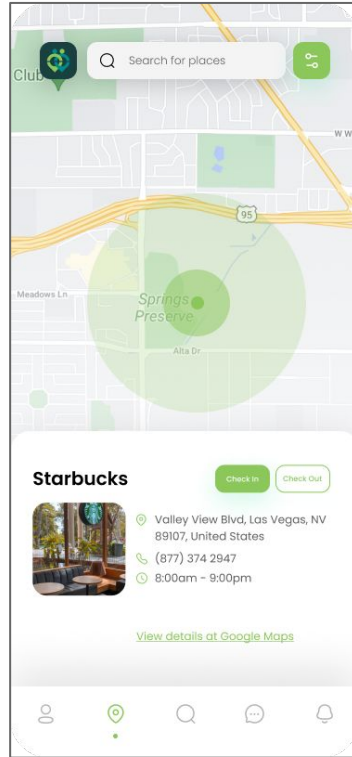
Module Name	Search
Module Description	This module will allow users to search for other people & add them
Functionality of the module. (flow of information) and details.	<ul style="list-style-type: none">• Clicking on the search icon takes the user to the search page• Users can search by name of other users• Beside the search bar is the filter button which can further refine the search• Filter button opens a page filter categories<ul style="list-style-type: none">◦ Has only the casual button◦ Can search by distance from the user. Search radius can be adjusted between 1 km to 20 km◦ Can search by using age range. Age range can be adjusted between 18 to 50◦ Can search based on Gender◦ Apply button to apply the search filters• To enable search device location must be enabled• If location if not enabled & user tries to search the location enable message should be displayed• Users with 2 meeter app & along with location services enabled must be displayed once a search query has been initiated• Google Maps API can be integrated to enable search & location functionality• After the search is done the users matching the filter are displayed as cards. Each card contains<ul style="list-style-type: none">◦ Profile picture◦ Distance away from the user◦ Prompt◦ Chat icon - to enable chatting with the user◦ Send friend request can be added (depends on UI team)

Users of the module	The people who are using this going to use the app
How does the access to the model or UI differ perusers.	-
Screenshots if any.	See next slide



LOCATION

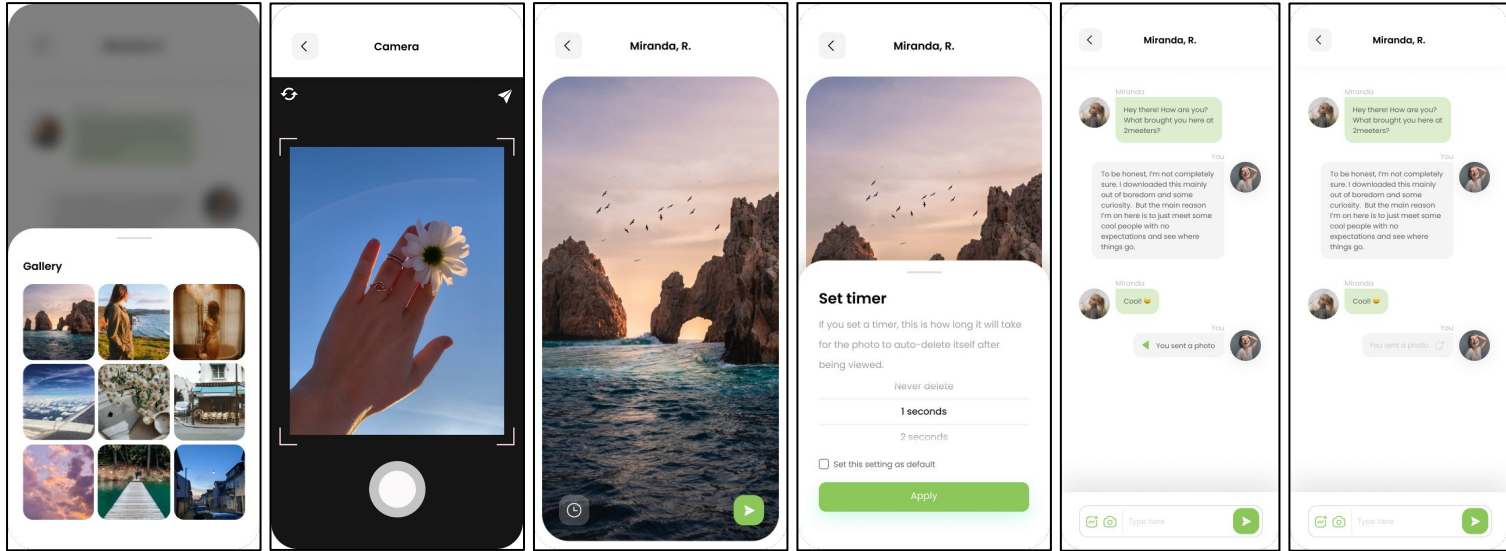
Module Name	Location
Module Description	This module will allow the user to search for other users using GPS & maps
Functionality of the module. (flow of information) and details.	<ul style="list-style-type: none">• Clicking on the location icon opens the map page• For the location feature to work the location services must be enabled• User can search for specific location by typing in the name• The location backend is integrated with the Google Maps API• The interface & functionality is similar to the Google Maps• Filter button is present beside the search bar<ul style="list-style-type: none">◦ User can specify the search radius◦ User can specify the type of place they are looking for for example coffee shop, cafe, restaurants, etc.◦ Corresponding search result is shown◦ Filter UI is needed from the Design Team• User can share the location with their friend in 2 meeters app• Users can book an appointment for that particular place through the app
Users of the module	The people who are using this going to use the app
How does the access to the model or UI differ perusers.	-
Screenshots if any.	See next slide



CHATS - SEND PHOTOS

Module Name	Chats - send photos
Module Description	This module will enable the users to chat & share photos with the users. The user can also set timer for the
Functionality of the module. (flow of information) and details.	<ul style="list-style-type: none">• Clicking on the location icon opens the map page• For the location feature to work the location services must be enabled• User can search for specific location by typing in the name• The location backend is integrated with the Google Maps API• The interface & functionality is similar to the Google Maps• Filter button is present beside the search bar<ul style="list-style-type: none">◦ User can specify the search radius◦ User can specify the type of place they are looking for for example coffee shop, cafe, restaurants, etc.◦ Corresponding search result is shown◦ Filter UI is needed from the Design Team• User can share the location with their friend in 2 meeters app• Users can book an appointment for that particular place through the app
Users of the module	The people who are using this going to use the app
How does the access to the model or UI differ perusers.	-
Screenshots if any.	See next slide

CHATS - SEND PHOTOS



SETTINGS

Module Name	Settings
Module Description	This module will enable the users to change the settings of the app
Functionality of the module. (flow of information) and details.	<ul style="list-style-type: none">• Clicking on the gear icon on the home screen takes the user to the settings page• In the MVP release following features not included<ul style="list-style-type: none">◦ Payment integration◦ Default profile - Business mode◦ Subscription• Clicking on the default profile shows the page where Casual mode is selected & business is greyed out• Privacy settings opens the page with the following<ul style="list-style-type: none">◦ Only one page is shown with Casual Account◦ Show to public options with following fields which can be selected by the user<ul style="list-style-type: none">■ School■ Display features photos■ Linked photos■ Turn off Visibility when I am at. This feature will turn off location service<ul style="list-style-type: none">• Home• Add more button• Terms & Condition opens the T&C page• Privacy Policy opens the privacy policy page• FAQ opens the FAQ page• Tutorial Notifications can be toggled on & off which shows what each button does with a floating text above each button• Block lists shows the list of users that were blocked• Users can get help from the support section by creating tickets on the problem they are facing

SETTINGS

Users of the module	The people who are using this going to use the app
How does the access to the model or UI differ perusers.	-
Screenshots if any.	See next slide

