

Credit Card Transaction Report

Revenue
Generated

57M

Total Interest

7.98M

Total
Transaction
Amount

45.5M

Total no. of
Transactions

667K

Card_Category	Sum of Revenue	Sum of Total_Trans_Amt	Sum of Interest_Earned
Blue	47188612	37840749	66,14,172.62
Silver	5659109	4647596	8,21,922.98
Gold	2533682	2091362	3,84,755.16
Platinum	1135608	953314	1,61,629.05
Total	56517011	45533021	79,82,479.81

Q4

Q3

Q2

Q1

Week_Start_Date

All

Female

Male

Gold

Blue

Silver

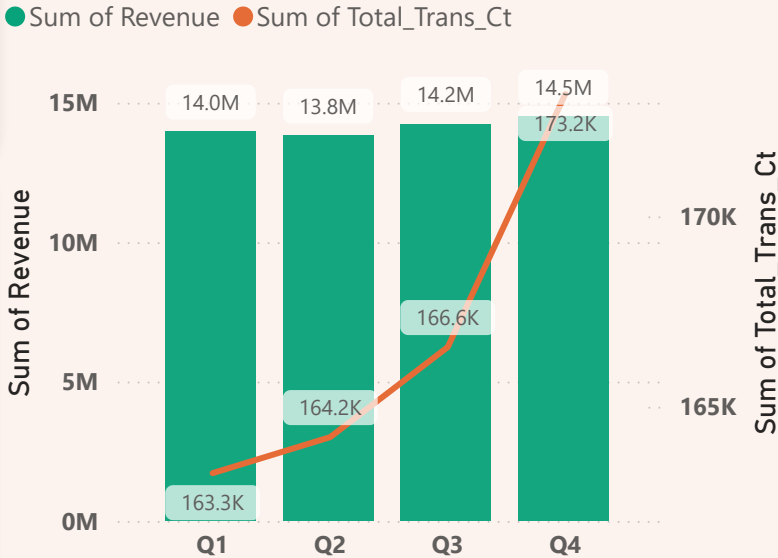
Platinum

Low

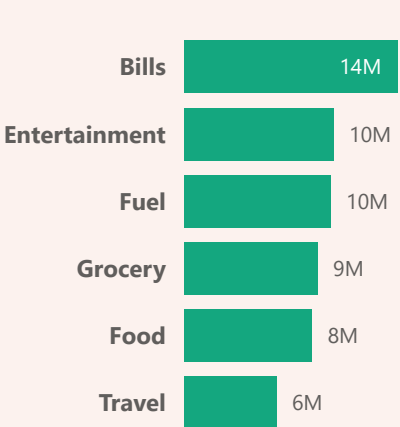
Medium

High

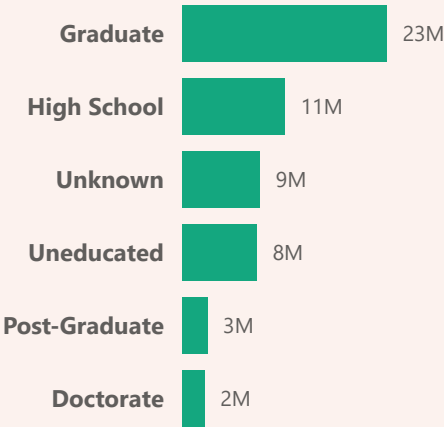
QTR Revenue and of Total Transaction Count



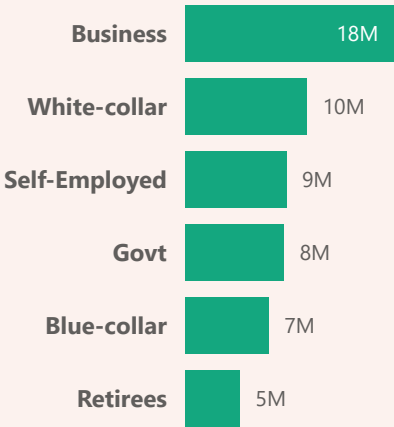
Expenditure Type by Revenue
Generated



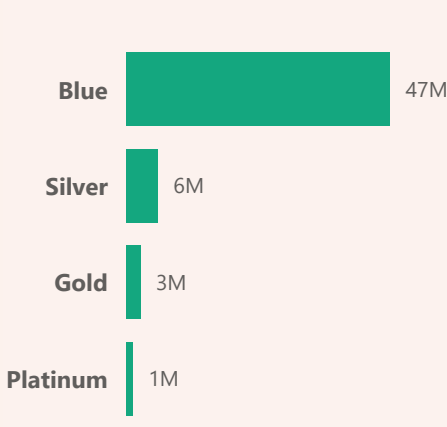
Education by Expenditure



Job Sector by Expenditure



Card Category by
Expenditure



Use Chip by Expenditure

