

Super Store Sales Dashboard

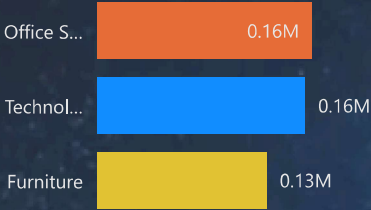
Central

East

South

West

Sales by Category



445K

Sum of Sales

103

Average of AvgDelivery

6K

Sum of Quantity

59K

Sum of Profit

Sum of Sales by Month and Year

Year ● 2019 ● 2020

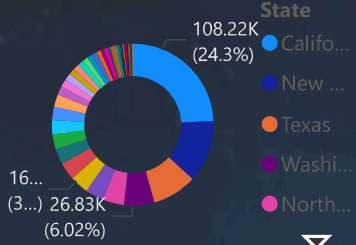


Sum of Profit by Month and Year

Year ● 2019 ● 2020



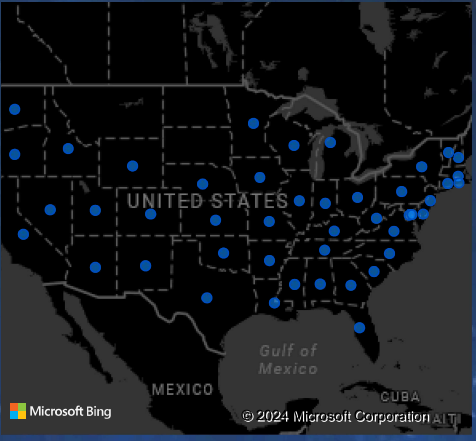
Sum of Sales and Sum of Profit by State




Sales by Ship Mode




State



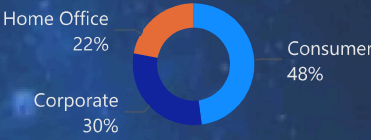
Sales by Ship Mode



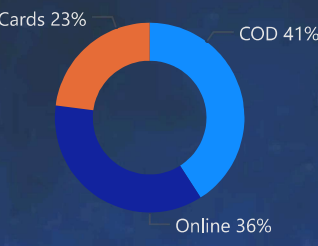
Sales by Sub-Category



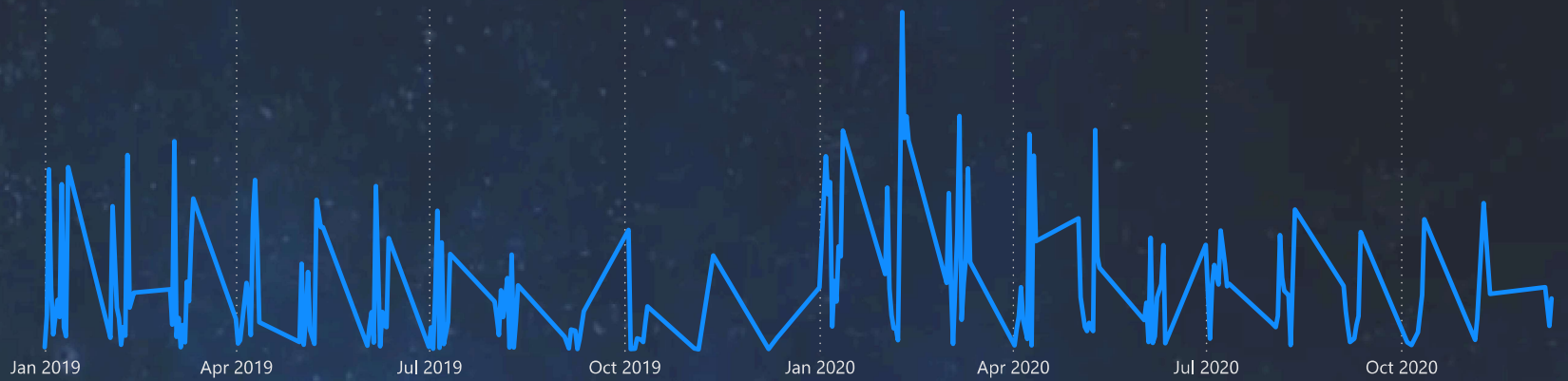
Sum of Sales by Segment



Sum of Sales by Payment Mode



Sum of Sales by Order Date



Sum of Sales by Year, Quarter, Month and Day

