

CAR SALES DASHBOARD

Sales Insight

Menu

Overview

Details

Filters

Body Style
All

Dealer_Na...
All

Transmissi...
All

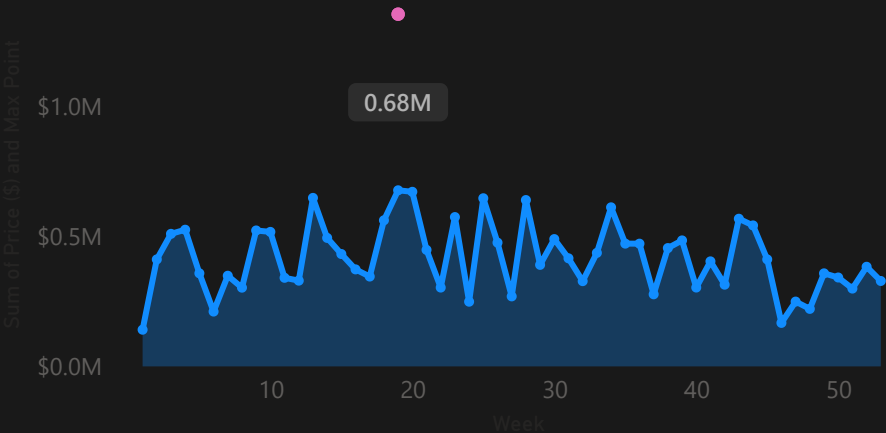
Engine
All

YTD Total Sales (\$116.3M) -98.67%
\$1.6M
MTD Total Sales : \$1.56M

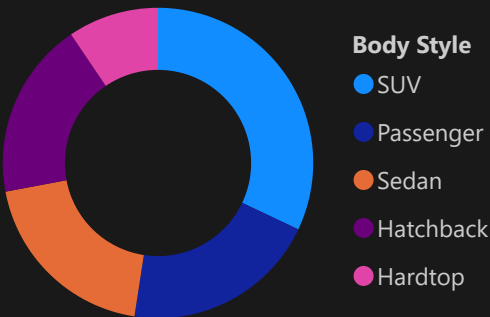
YTD Avg Price \$1.43K 5.09%
\$29.5K
MTD Avg Price : \$29.49K

YTD Cars Sold -4K -7822.64%
53
MTD Cars Sold : 0.05K

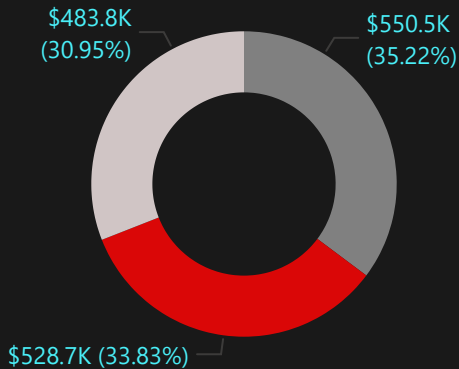
YTD Sales Weekly Trend



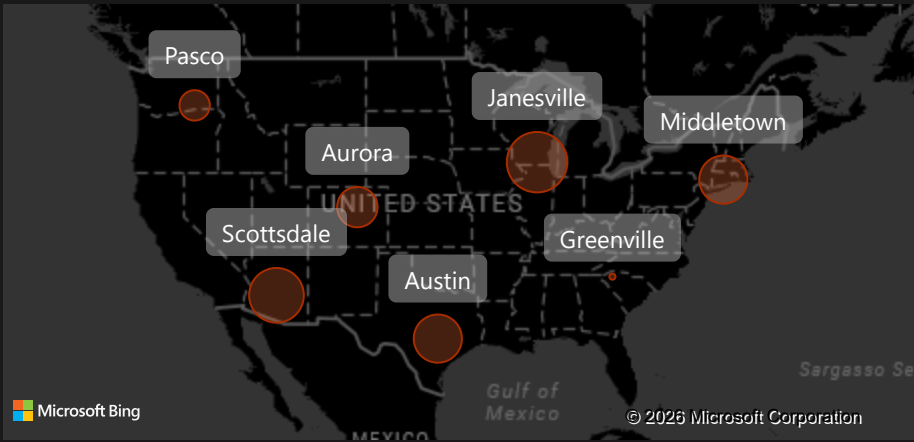
YTD Total Sales by Body Style



YTD Total Sales by Color



YTD Cars Sold by Dealer_Region



Company Wise Sales Trend

Company	YTD AVG Price	YTD Cars Sold	YTD Total Sales	%GT YTD Total Sales
Acura	\$24.0K	1	\$24.0K	1.54%
Audi	\$85.0K	1	\$85.0K	5.44%
BMW	\$21.0K	1	\$21.0K	1.34%
Chevrolet	\$20.5K	2	\$41.0K	2.62%
Chrysler	\$23.0K	3	\$68.9K	4.41%
Dodge	\$34.1K	4	\$136.5K	8.73%
Ford	\$22.8K	4	\$91.0K	5.82%
Honda	\$54.0K	1	\$54.0K	3.45%
Hyundai	\$22.5K	1	\$22.5K	1.44%
Jeep	\$22.0K	1	\$22.0K	1.47%