

HR DATA ANALYSIS DASHBOARD

Gender

Male

Female

Count of
Employee

1473

Attrition Count

237

Attrition Ratio

16.1%

Average Age

37

Average Age

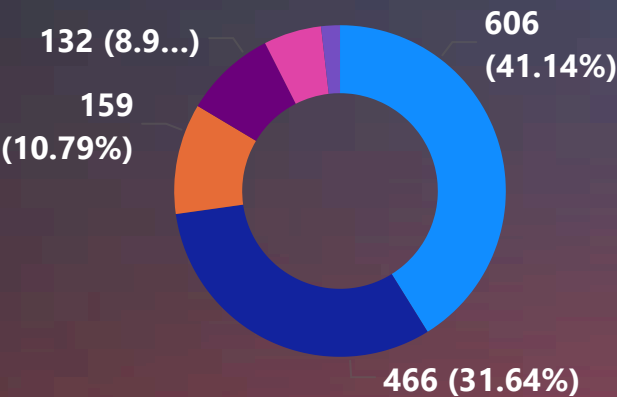
6.5K

Average Year

7.0

- Human Resources
- Research & Development
- Sales

Attrition by EducationField



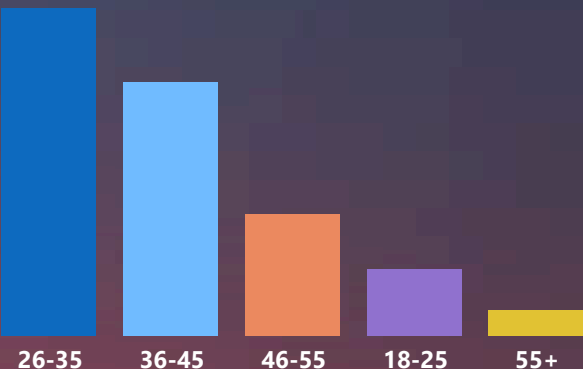
Attrition by Yr at Company



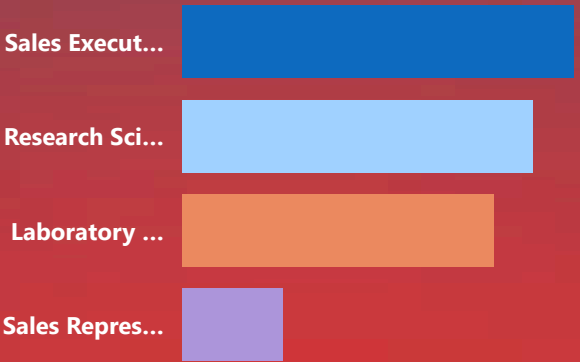
JobRole

JobRole	1	2	3	4	Total
Healthcare Representative	2	2	1	4	9
Human Resources	5	2	3	2	12
Laboratory Technician	20	8	21	13	62
Manager	1	2	1	1	5
Manufacturing Director	2	2	4	2	10
Research Director	0	1	1	0	2
Research Scientist	13	10	15	9	47
Sales Executive	16	9	18	14	57
Sales Representative	7	10	9	7	33
Total	66	46	73	52	237

Attrition by Age Group



Attrition by Job Role



Attrition by Salary Slab

