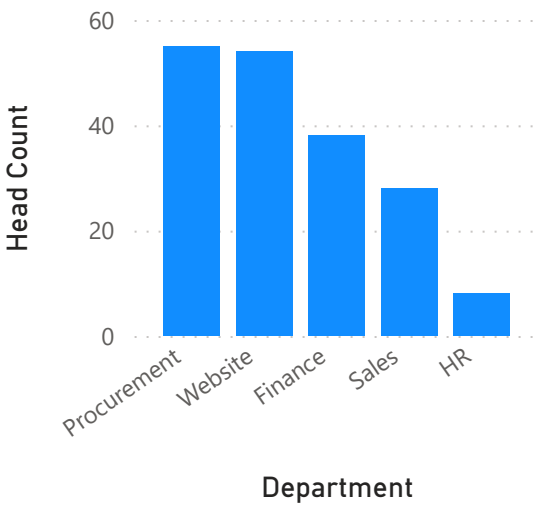
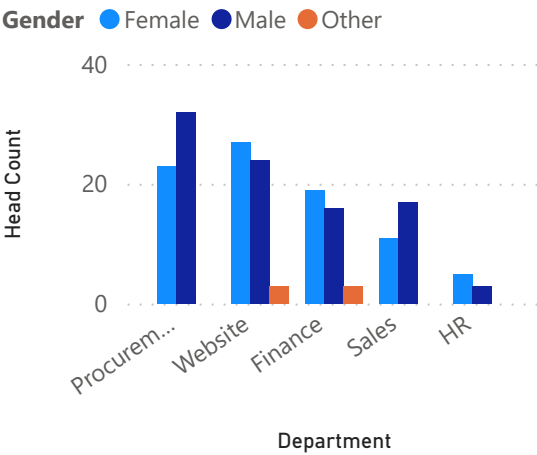


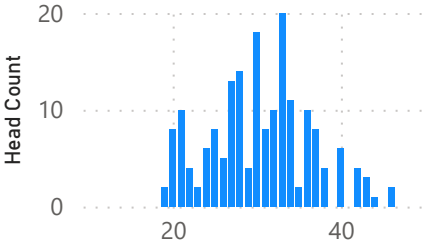
Head Count by Department



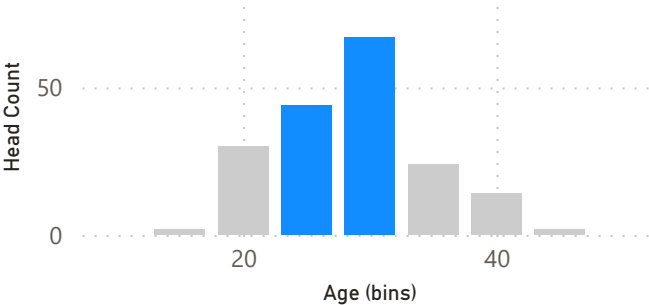
Head Count by Department and Gender



Head Count by Age



Head Count by Age (bins)

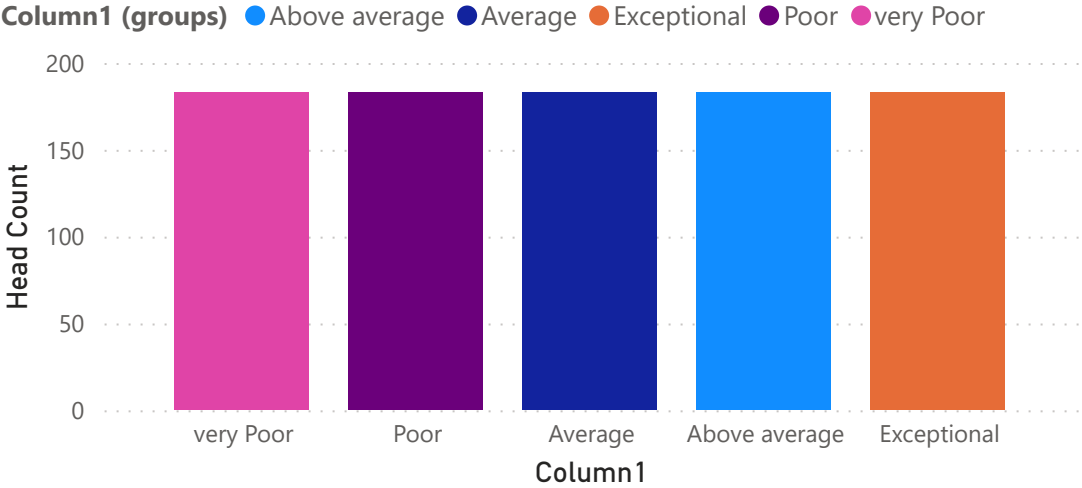


Department	Max salary	Min salary	Avg Salary
Finance	\$1,15,440	\$48,170	15,048.96
HR	\$1,19,110	\$45,510	3,919.13
Procurement	\$1,15,920	\$37,920	24,582.90
Sales	\$1,12,780	\$36,040	10,383.93
Website	\$1,18,840	\$33,920	23,238.80
Total	\$1,19,110	\$33,920	77,173.72

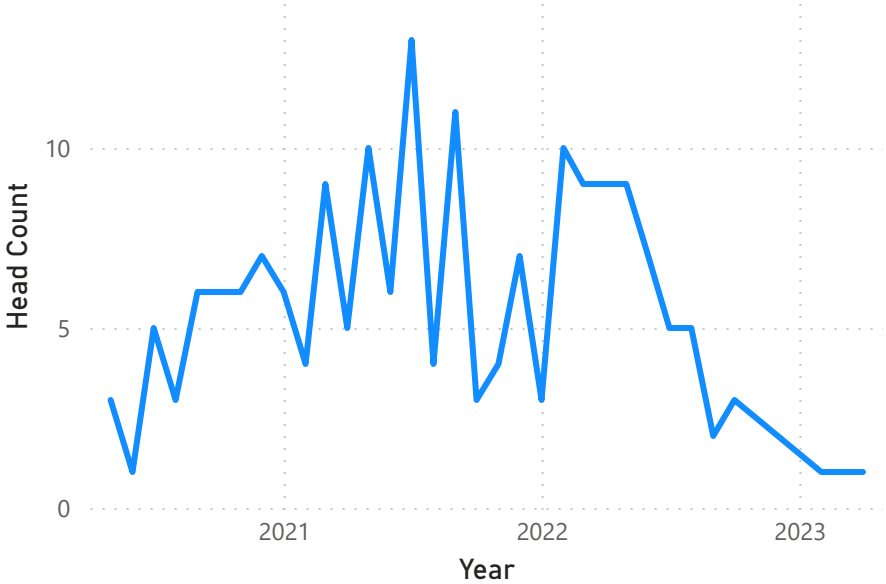
Name	Sum of Salary	Gender
Anjushri Chandiramani	\$1,19,110	Female
Lalitchandra Vadali	\$1,18,840	Male
Kaishori Harathi Kateel	\$1,18,100	Female
Sarayu Ragunathan	\$1,15,920	Male
Vasavi Veeravasarpu	\$1,15,440	Female
Total	\$5,87,410	

Name	Sum of Salary	Gender
Ewart Laphorn	\$1,19,110	Female
Tawnya Tickel	\$1,18,840	Male
Valentia Etteridge	\$1,18,100	Female
Roddy Speechley	\$1,15,920	Male
Benny Karolovsky	\$1,15,440	Other
Total	\$5,87,410	

Head Count by Column1 and Column1 (groups)



Head Count by Year, Quarter and Month



- First ...
▼
- A

B

C

D

E

F

G

H

I

J

K

L

M

N

O

P

R

S

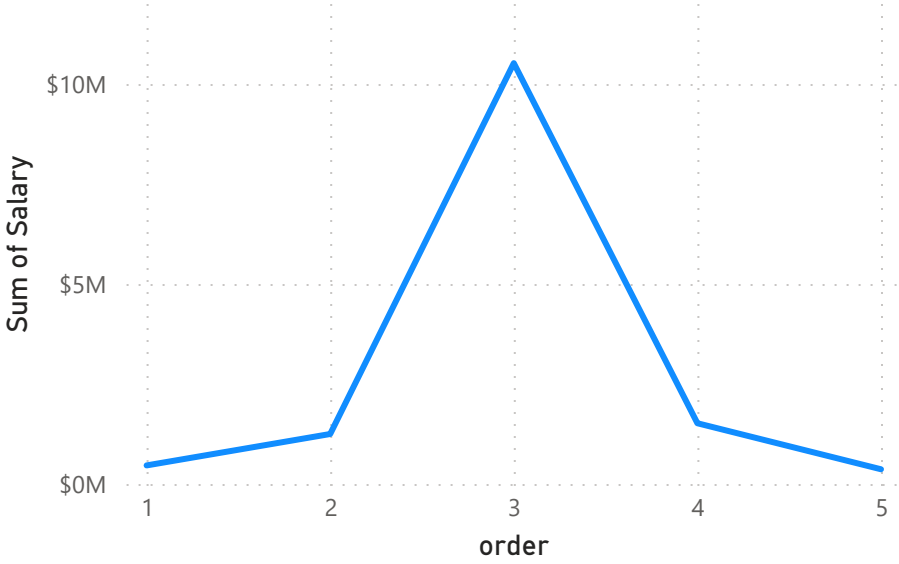
T

U

V

Name	Rating	Sum of Salary	Date Joined
Abhaya Priyavardhan	Average	\$65,700	06 May 2021
Agnes Collicott	Average	\$83,750	05 May 2022
Agrata Rajarama	Average	\$65,920	01 March 2021
Allene Gobbet	Average	\$78,390	29 November 2021
Alta Kaszper	Average	\$54,970	30 October 2020
Amal Nimesh	Average	\$48,950	11 September 2021
Ambros Murthwaite	Average	\$70,610	16 July 2022
Amlankusum Rajabhushan	Average	\$1,00,420	05 March 2022
Andria Kimpton	Average	\$69,120	18 March 2021
Anjushri Chandiramani	Average	\$1,19,110	18 August 2020
Anumati Shyamari Meherhomji	Average	\$53,240	10 April 2021
Archibald Filliskirk	Average	\$40,400	15 June 2022
Asija Pothireddy	Average	\$59,430	16 December 2020
Ayog Chakrabarti	Very poor	\$75,480	27 April 2021
Total		\$9,85,490	

Sum of Salary by order





Head Count

183

Sum of Salary

\$14M

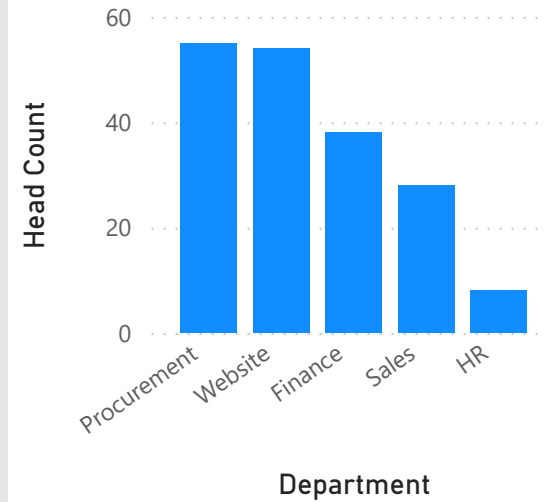
Max salary

\$119.1...

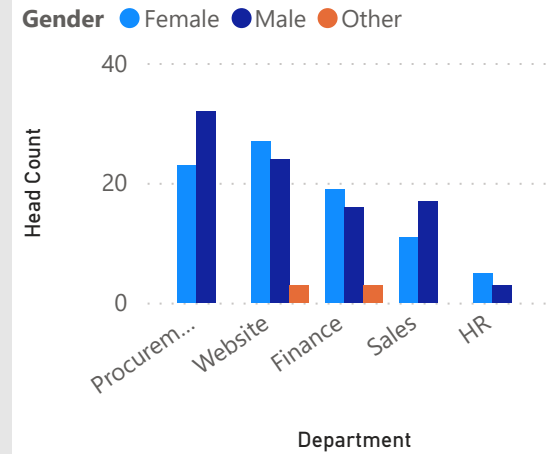
Min salary

\$33.92K

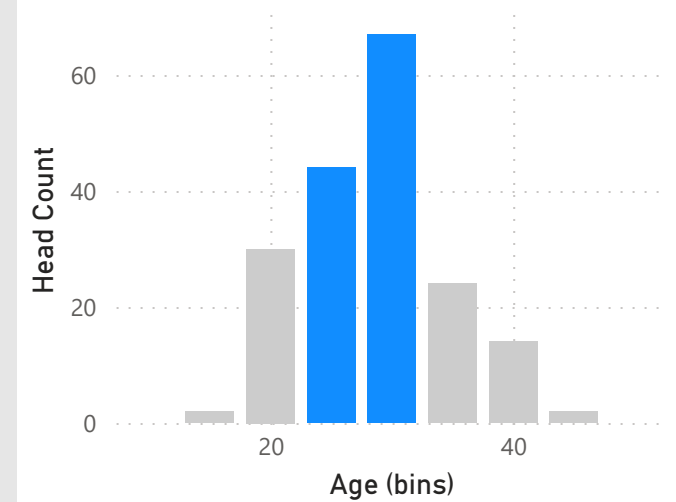
Head Count by Department



Head Count by Department and Gender



Head Count by Age (bins)

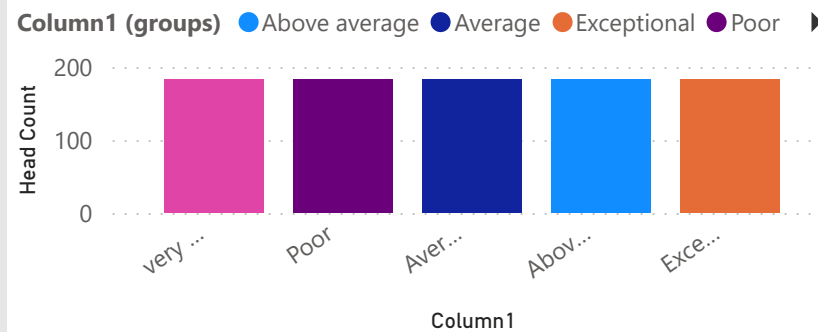


Department	Max salary	Min salary	Avg Salary
Finance	\$1,15,440	\$48,170	15,048.96
HR	\$1,19,110	\$45,510	3,919.13
Procurement	\$1,15,920	\$37,920	24,582.90
Sales	\$1,12,780	\$36,040	10,383.93
Website	\$1,18,840	\$33,920	23,238.80
Total	\$1,19,110	\$33,920	77,173.72

Name	Sum of Salary	Gender
Anjushri Chandiramani	\$1,19,110	Female
Lalitchandra Vadali	\$1,18,840	Male
Kaishori Harathi Kateel	\$1,18,100	Female
Sarayu Ragunathan	\$1,15,920	Male
Vasavi Veeravasrapu	\$1,15,440	Female
Total	\$5,87,410	

Name	Sum of Salary	Gender
Ewart Laphorn	\$1,19,110	Female
Tawnya Tickel	\$1,18,840	Male
Valentia Etteridge	\$1,18,100	Female
Roddy Speechley	\$1,15,920	Male
Benny Karolovsky	\$1,15,440	Other
Total	\$5,87,410	

Head Count by Column1 and Column1 (groups)



Head Count by Year, Quarter and Month

