

Sales Report

year

2017

2018

2019

2020

Month

June, 2017

July, 2017

August, 2017

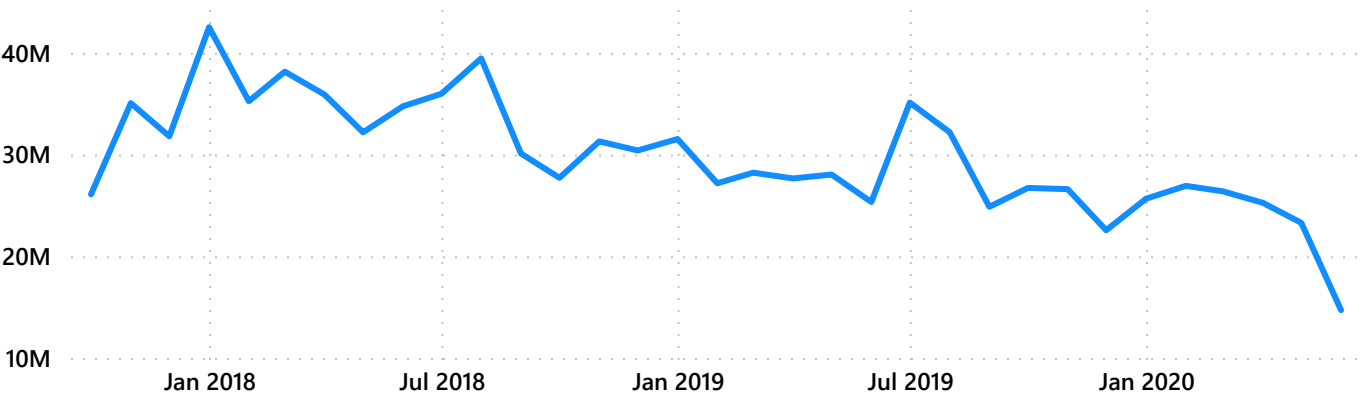
984.87M

Revenue

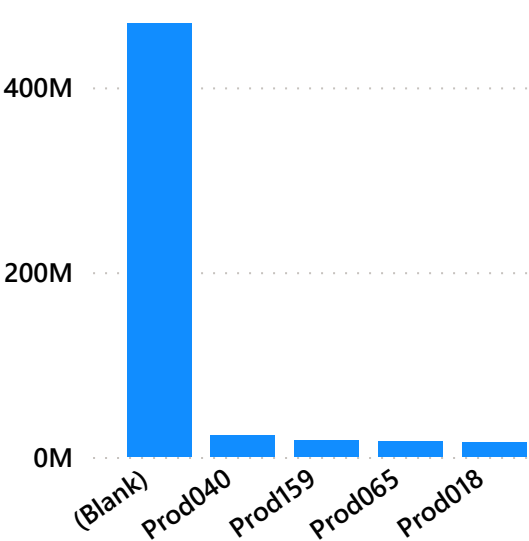
2M

Sales Quantity

Revenue trend

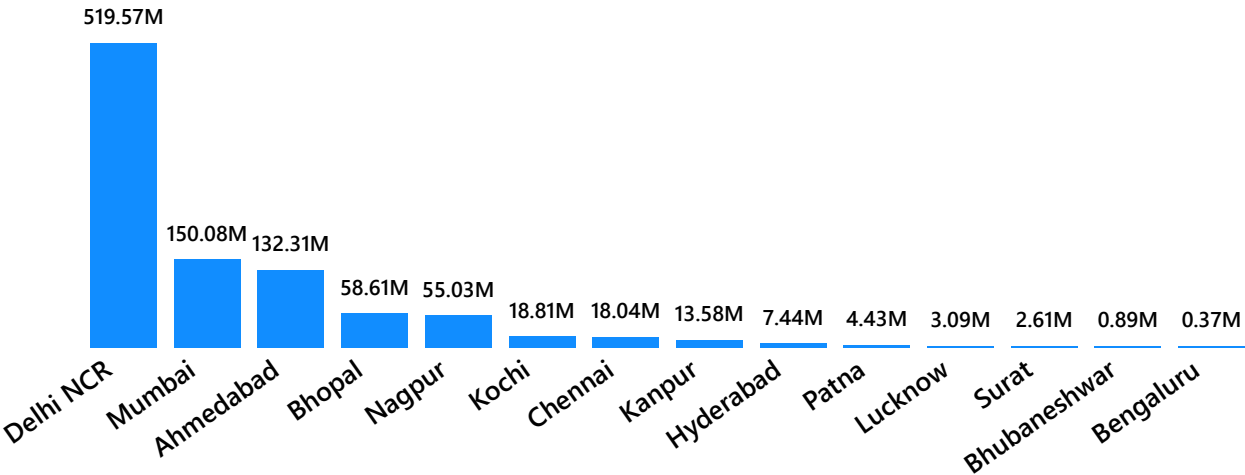


Top 5 product by revenue



Customer_name	Revenue
Electricalsara Stores	41,33,33,588.00
Electricalslytical	4,96,44,189.00
Excel Stores	4,91,15,620.00
Premium Stores	4,49,62,166.00
Nixon	4,38,93,083.00
Info Stores	3,51,00,033.00
Control	3,17,71,997.00
Surge Stores	2,86,48,916.00
Acclaimed Stores	2,11,96,727.00
Forward Stores	2,10,26,079.00
Epic Stores	1,87,50,440.00
Total	98,48,68,963.00

Revenue by markets



Sales Quantity by markets

