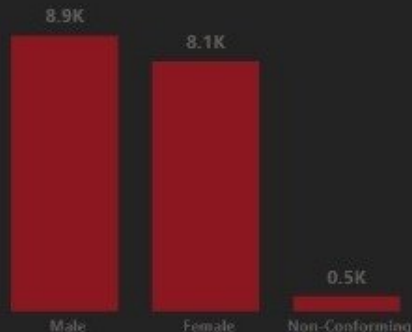
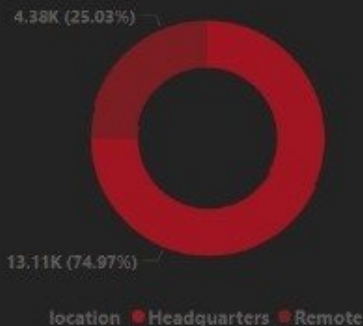


# HR Employee Distribution Report

## Gender Distribution



## Headquarters Vs Remote



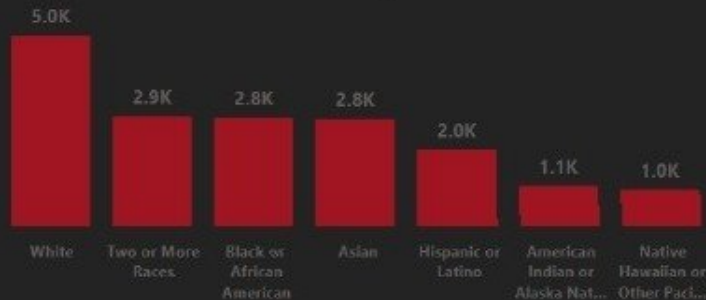
## Employees By State



## Change In Employee Numbers (2000-2020)

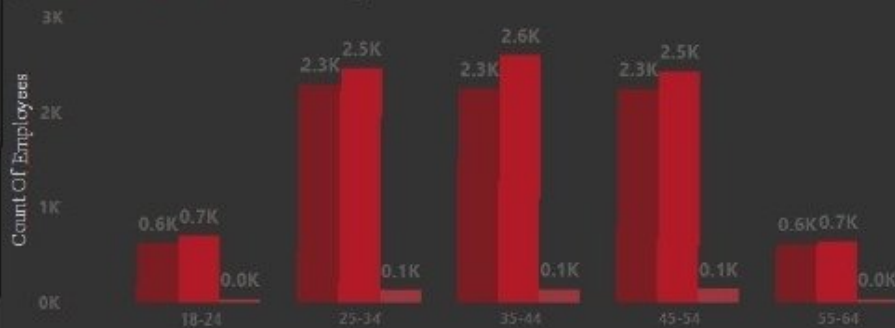


## Sum of count by race



Age Distribution By Gender

gender: Female Male Non-Conforming

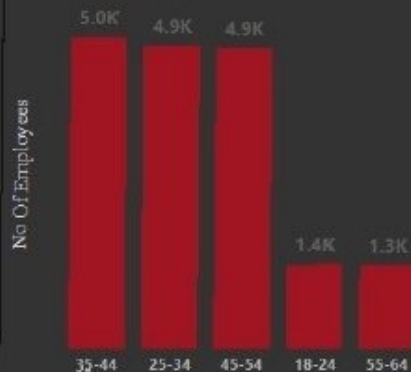


department

Sum of termination\_rate

Accounting	0.12
Auditing	0.18
Business Development	0.11
Engineering	0.12
Human Resources	0.12
Legal	0.15
Marketing	0.10
Product Management	0.11
Research and Development	0.12
Sales	0.12
Services	0.11

Age Group Distribution



Employee Distribution by Department

