

HR ANALYTIC DASHBOARD

Associates Degree

Bachelor's Degree

Doctoral Degree

High School

Master's Degree

OVERALL EMPLOYEES

282

ATTRITION

0

ATTRITION RATE

0.00%

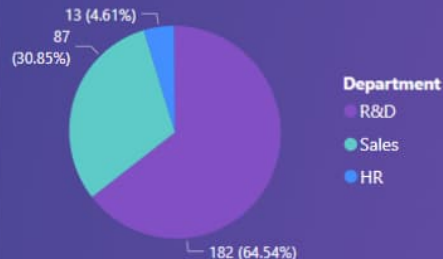
ACTIVE EMPLOYEE

282

AGE

37

DEPARTMENT WISE ATTRITION



NO OF EMPLOYEE BY AGE GROUP

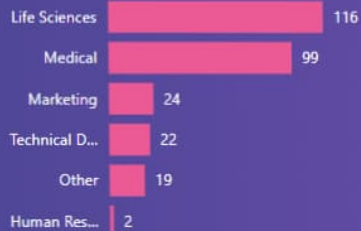
Gender Female Male



JOB SATISFACTION RATING

Job Role	1	2	3	4	Total
Healthcare Representative	7	3	5	6	21
Human Resources	2	5	1	4	12
Laboratory Technician	11	12	15	19	57
Manager	2	1	5	11	19
Manufacturing Director	6	6	11	10	33
Research Director	3	3	3	4	13
Research Scientist	10	6	18	12	46
Sales Executive	10	14	18	24	66
Sales Representative	1	4	7	3	15
Total	52	54	83	93	282

EDUCATION FIELD WISE ATTRITION

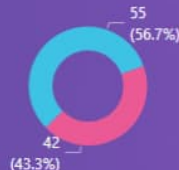


ATTRITION RATE BY GENDER FOR DIFFRENT AGE GROUPS

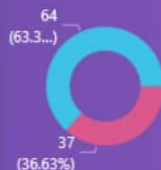
UNDER 25



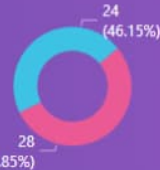
25 - 34



35 - 44



45 - 54



ABOVE 55

