



THE BIKE HAVEN

SALES REPORT

Sales Performance

Country

Multiple values

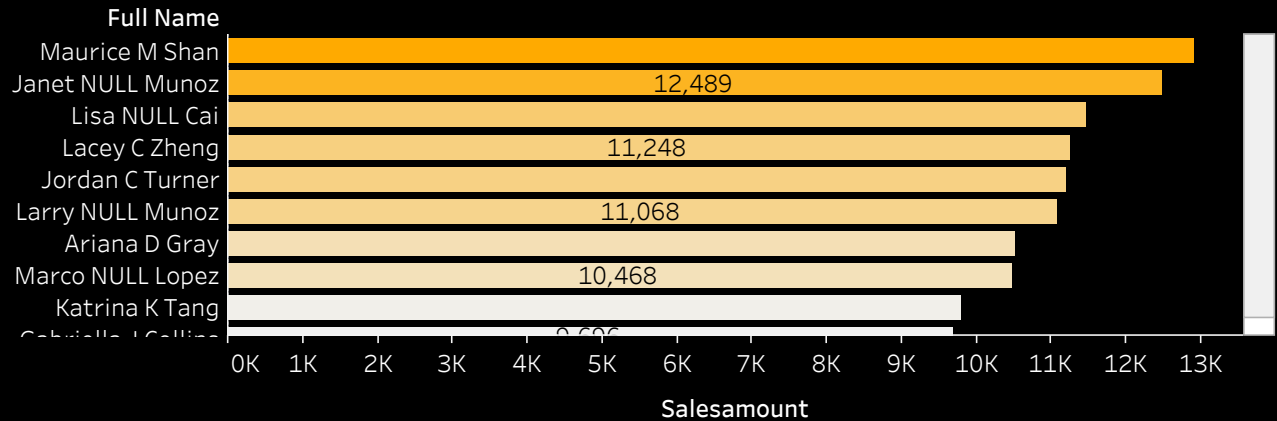
State

Multiple values


Month, Year of Fulldate

All


Top 10 customers



Top 10 products by sales amount



Product category vs. Sales amount



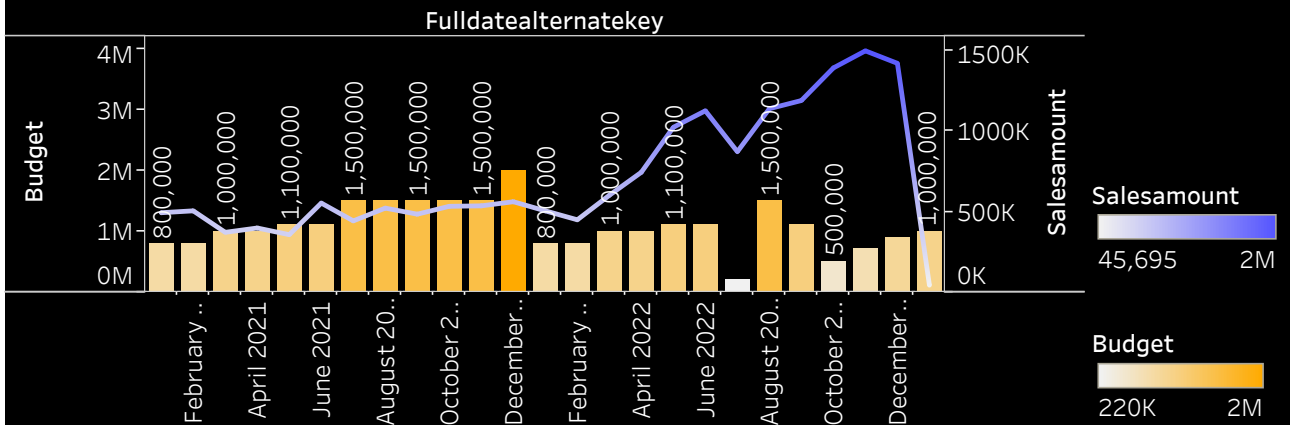


THE BIKE HAVEN

SALES PERFORMANCE

Revenue	Profit	Country	Month, Year of..		Sales Report
17,816,894	7,386,953	Multiple values	Multiple values		

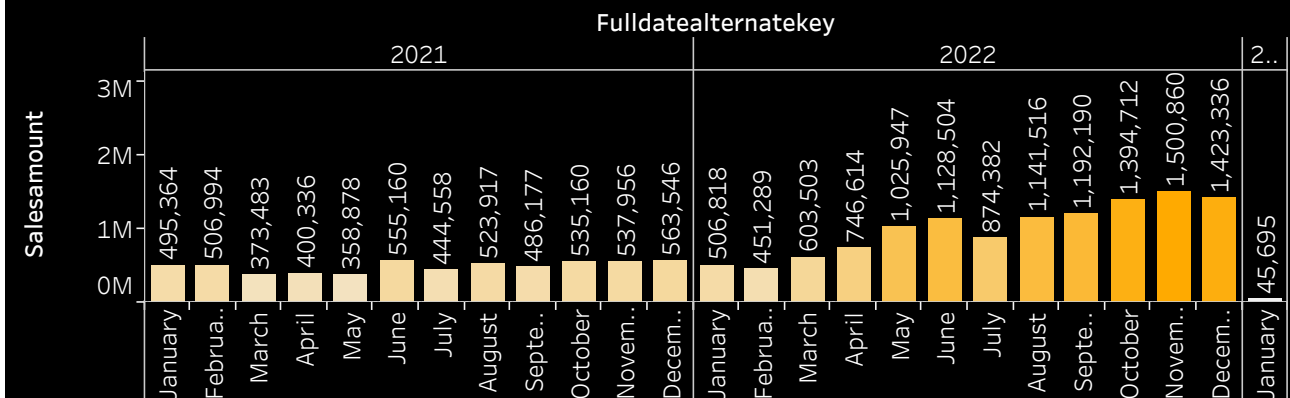
Sales figures vs. budget



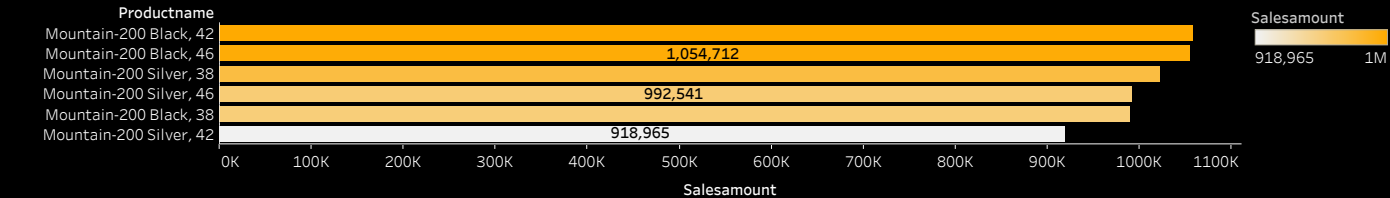
Sales figures by region/city



Monthly Sales




Top 10 products by sales amount



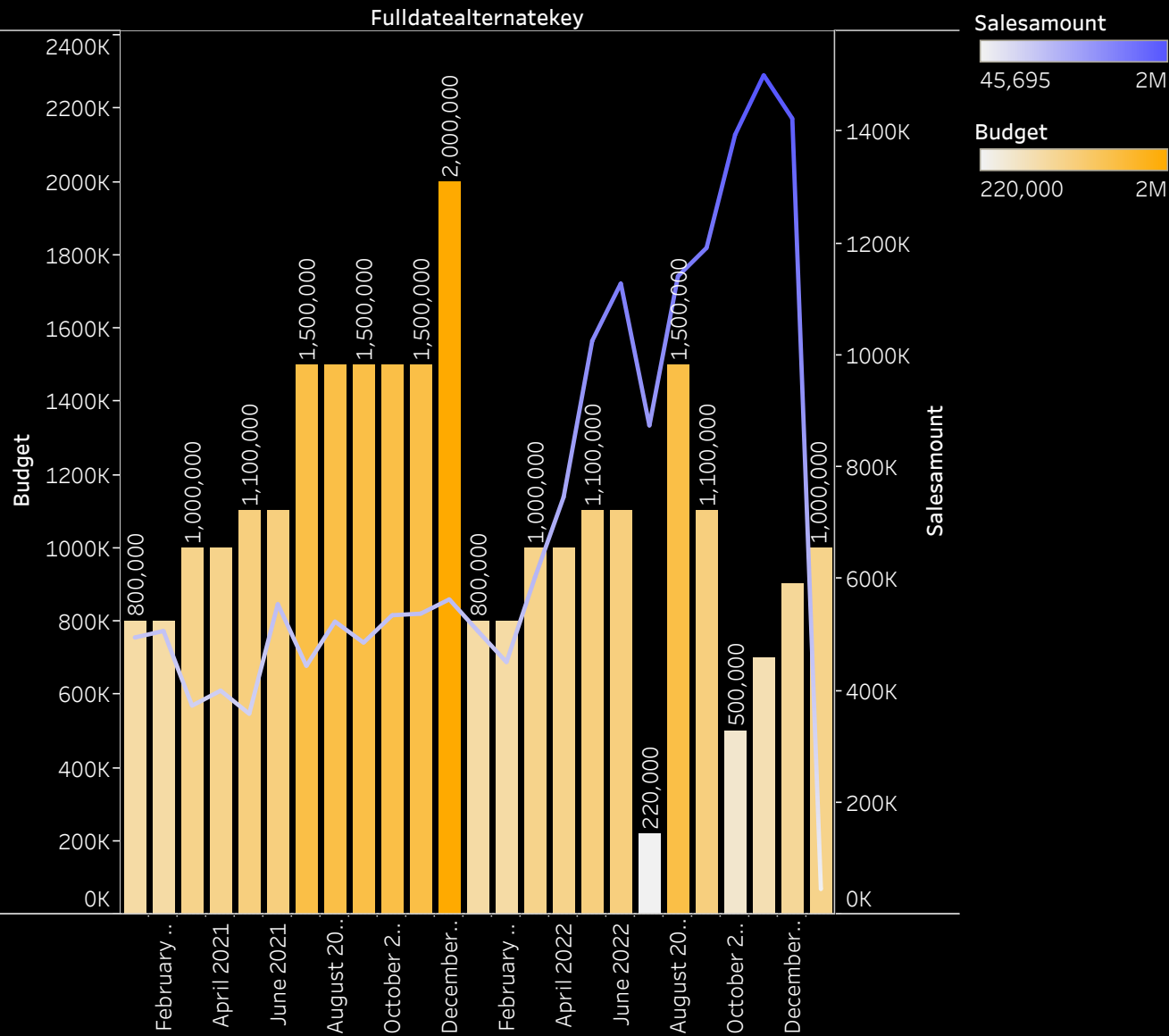
Sum of Salesamount for each Productname. Color shows sum of Salesamount. The marks are labeled by sum of Salesamount. The data is filtered on Country and Fulldatealternatekey (MY). The Country filter excludes Null. The Fulldatealternatekey (MY) filter keeps 37 of 37 members. The view is filtered on sum of Salesamount and Productname. The sum of Salesamount filter keeps non-Null values only. The Productname filter has multiple members selected.

Top 10 customers



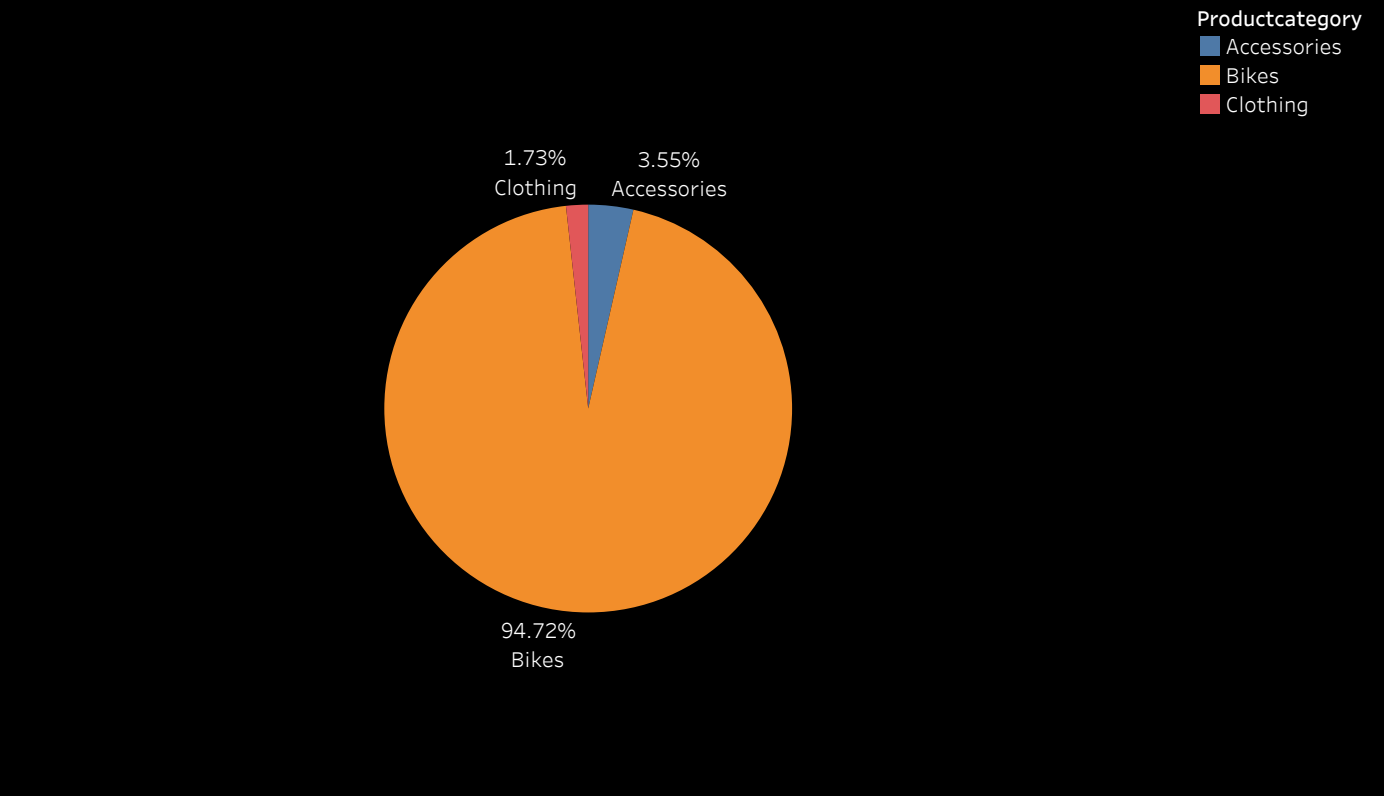
Sum of Salesamount for each Full Name. Color shows sum of Salesamount. The marks are labeled by sum of Salesamount. The data is filtered on Salesamount, Country and Fulldatealterenatekey (MY). The Salesamount filter keeps non-Null values only. The Country filter excludes Null. The Fulldatealterenatekey (MY) filter keeps 37 of 37 members. The view is filtered on Full Name, which has multiple members selected.

Sales figures vs. budget



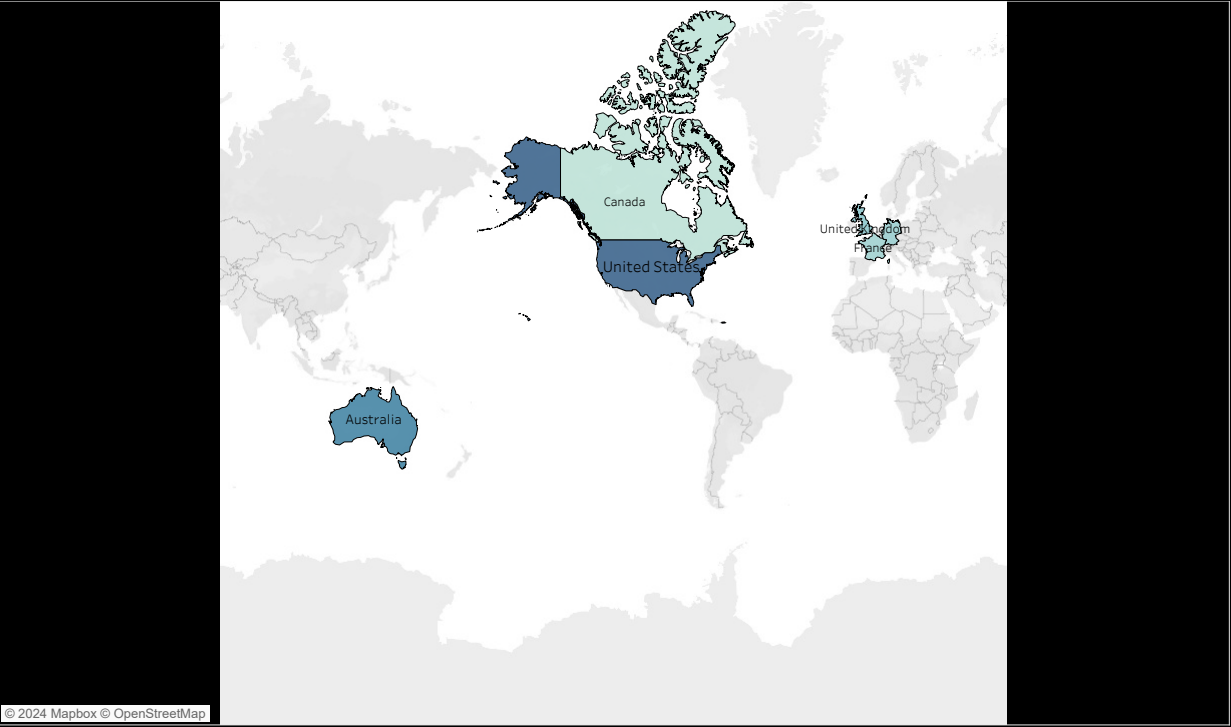
The trends of sum of Budget and sum of Salesamount for Fulldatealternatekey (MY). For pane Sum of Budget: Color shows sum of Budget. The marks are labeled by sum of Budget. For pane Sum of Salesamount: Color shows sum of Salesamount. The data is filtered on Salesamount, Country and State. The Salesamount filter keeps non-Null values only. The Country filter excludes Null. The State filter keeps multiple members. The view is filtered on Fulldatealternatekey (MY), which has multiple members selected.

Product category vs. Sales amount

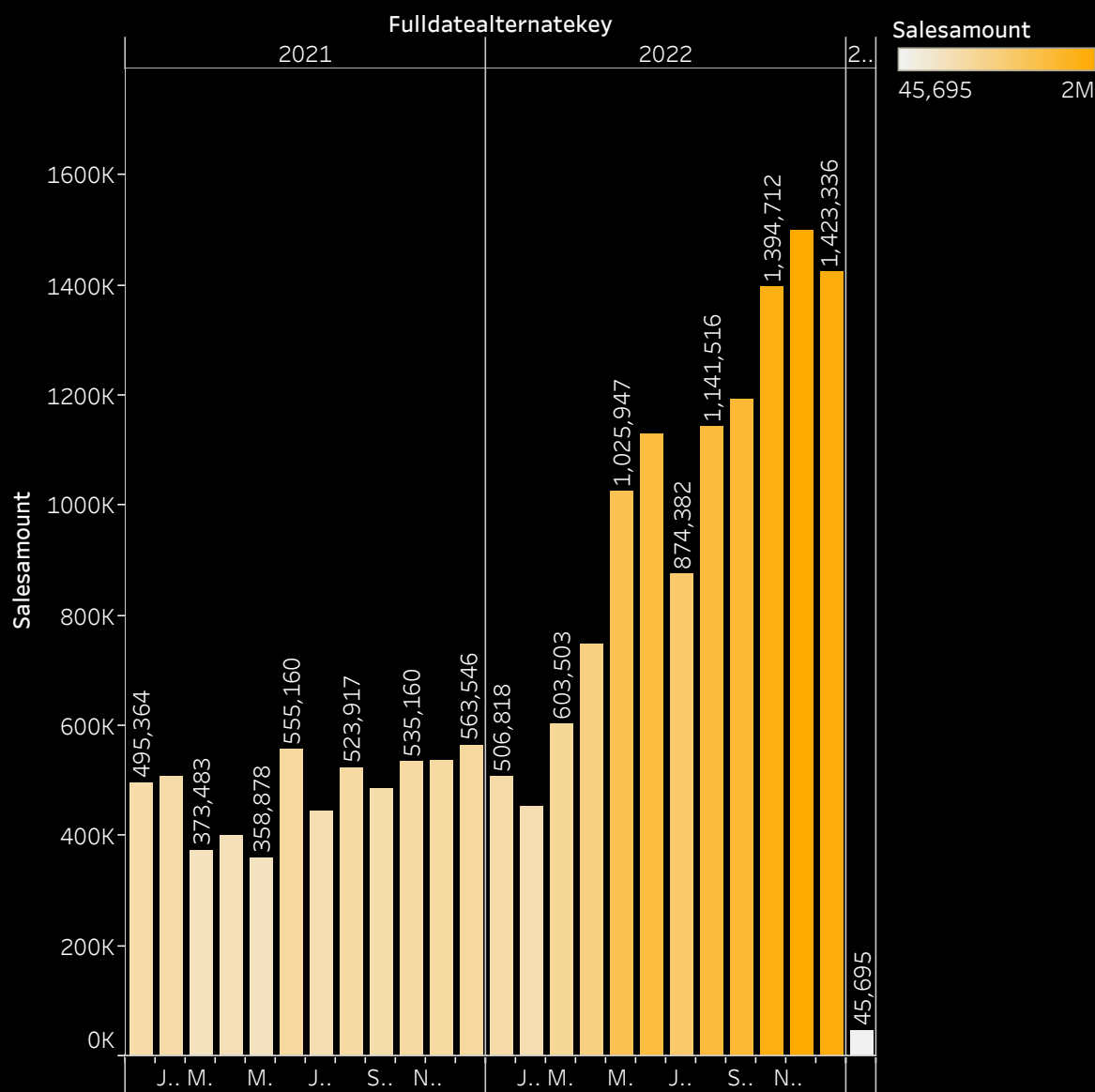


% of Total Salesamount and Productcategory. Color shows details about Productcategory. The marks are labeled by % of Total Salesamount and Productcategory. The data is filtered on Salesamount, Country and Fulldatealternatekey (MY). The Salesamount filter keeps non-Null values only. The Country filter excludes Null. The Fulldatealternatekey (MY) filter keeps multiple members.

Sales figures by region/city



Monthly Sales



Sum of Salesamount for each Fulldatealternatekey Month broken down by Fulldatealternatekey Year. Color shows sum of Salesamount. The marks are labeled by sum of Salesamount. The data is filtered on Salesamount, Fulldatealternatekey (MY), State and Country. The Salesamount filter keeps non-Null values only. The Fulldatealternatekey (MY) filter keeps 25 of 37 members. The State filter keeps multiple members. The Country filter excludes Null. The view is filtered on Fulldatealternatekey Year, which has multiple members selected.

Revenue

17,816,894

Sum of Sale-
samount. The
data is
filtered on
State, Full-
datealter-
natekey (MY)
and Country.
The State
filter keeps
multiple
members. The
Fulldatealter-
natekey (MY)
filter keeps
25 of 37
members. The
Country filter
excludes Null.

Profit

7,386,953

Profit. The data is filtered on State, Full-datealter-natekey (MY) and Country. The State filter keeps multiple members. The Full-datealter-natekey (MY) filter has multiple members selected. The Country filter excludes Null.