

Netvigate Logistics System (NLS) Browser Compatibility Guide

Document Control

System Name	Netvigate Logistics System (NLS)
Web Address	Internet: www.logistics.panasonic.com.sg Intranet: nls.asia.gds.panasonic.com
Document Title	NLS Browser Compatibility Guide
Business Owner	Panasonic Logistics Asia Pacific
NLS IT Support	Contact our friendly NLS IT support if you need further assistance in configuring your browser. PLAP(Singapore)/PANAMEX(Mexico)/PNAL(USA): nls.help@sg.panasonic.com PHK (Hong Kong): pischk.helpdesk@hk.panasonic.com

Document Version

Version	Author	Revision Date	Approved By	Approved Date
1.0	Erwin Hartanto	5 April 2019		
1.1	Erwin Hartanto	14 May 2019		
1.2	Erwin Hartanto	13 Apr 2021	Lay Chin	16 Apr 2021
1.3	Erwin Hartanto	8 Aug 2024		

Content

DOCUMENT CONTROL	2
1 BROWSER COMPATIBILITY REQUIREMENT	4
2 USING MICROSOFT INTERNET EXPLORER 11	4
3 USING MOZILLA FIREFOX.....	6

1 Browser Compatibility Requirement

The NLS is compatible with the following browsers for **PCs/desktops**:

Operating System (Minimum Requirement)	Browser Version
All Windows 10 Edition	Internet Explorer 11 (read more in Section 2)
	Firefox 84 (read more in Section 3)
	Microsoft Edge 87
	Google Chrome 87

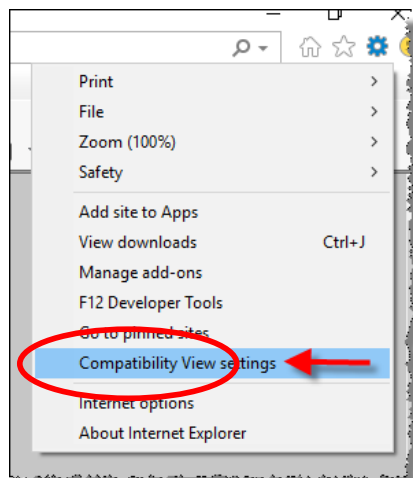
2 Using Microsoft Internet Explorer 11

You need to enable IE11 compatibility View setting if you are using IE 11 to browse NLS. Follow the below steps sequentially and do this configuration one time.

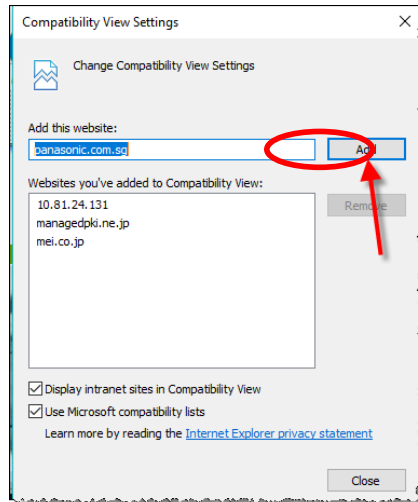
- Open IE 11 browser
- Go to NLS website
- Click the Tools icon located at the top right hand corner of browser



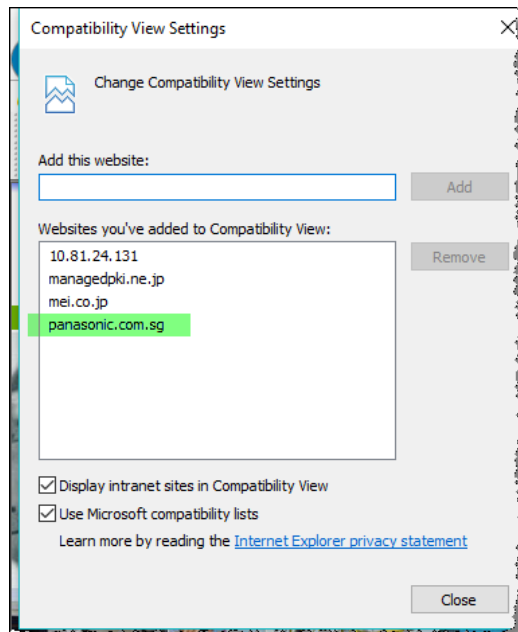
- Click Compatibility View settings



- e) In the Compatibility View Settings window, click Add button.



- f) NLS website domain **panasonic.com.sg** will be added to the IE11 Compatible View list. Click Close button to close the window and you may begin using IE11 to browse NLS.

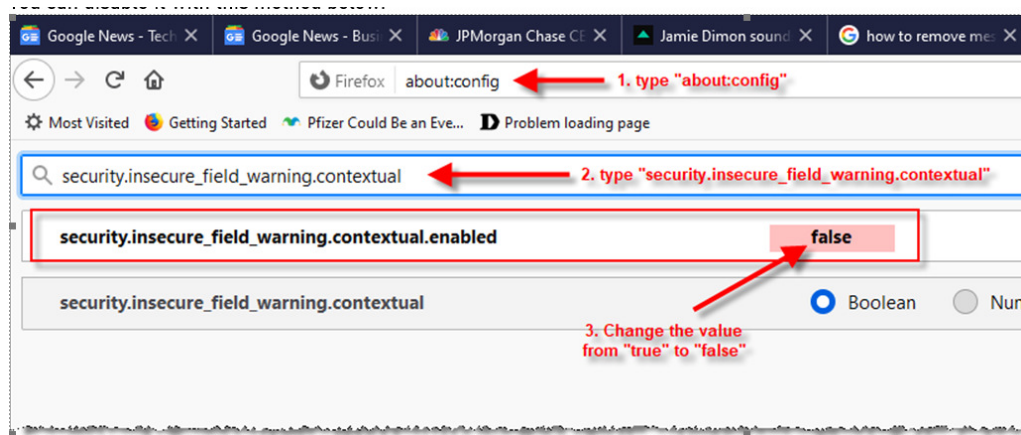


3 Using Mozilla Firefox

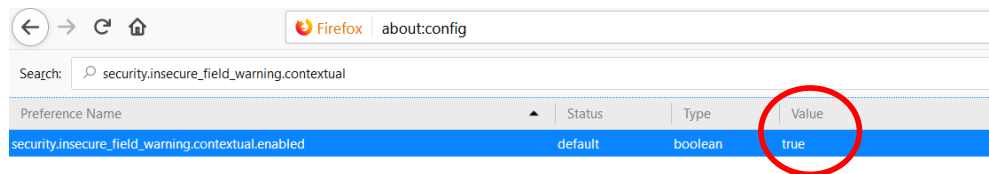
When you use Mozilla Firefox to browse NLS, you may see a warning message like “This connection is not secure. Logins entered here could be compromised. Learn More” will appear. There is no cause for concern, you may either ignore or turn off the warning message by follow the below steps. (If you did not see the warning message, you may skip this section and begin using Firefox to browse NLS.)



- Open Firefox browser
- Open Firefox Configuration Editor by typing in browser Address bar **about:config**
- To locate the exact Firefox setting, type the following string in the Search bar, **security.insecure_field_warning.contextual**



- d. If the value is true, double click anywhere within the blue space to change the value to false. The warning message goes away when the value is false.



- e. You may begin using Firefox to browse NLS.