

Credit Card Customer Report

Total Revenue

57M

Total Interest

8M

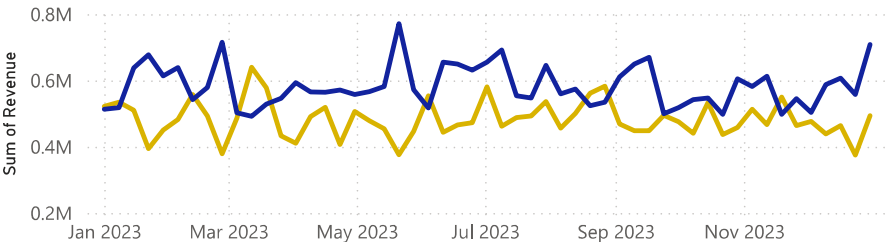
Income

588M

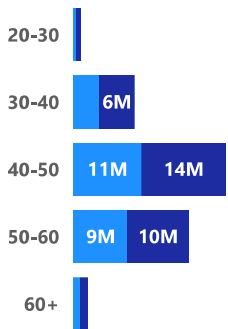
CSS

3.19

Revenue by Week



Revenue by Age Group



Q4

Q3

Q2

Q1

Week_Start_Date

All

M

F

31M

26M

Gold

Silver

Platinum

Blue

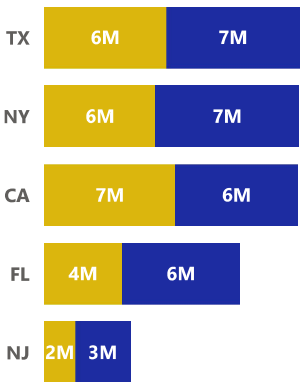
Online

Swipe

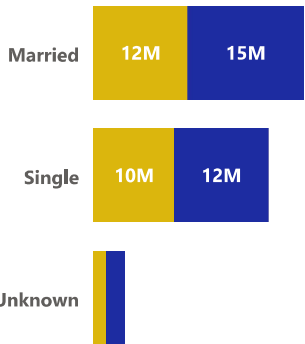
Chip

Customer_Job	Sum of Revenue	Sum of Interest_Earned	Sum of Income
Blue-collar	70,40,606	9,67,751	7,35,16,911
Businessman	1,76,97,472	25,84,604	19,03,50,431
Govt	83,35,534	11,82,231	9,08,34,727
Retirees	46,17,448	6,41,692	4,96,19,308
Selfemployeed	85,42,826	11,41,510	7,76,59,931
White-collar	1,02,83,124	14,64,691	10,56,18,475
Total	5,65,17,011	79,82,480	58,75,99,783

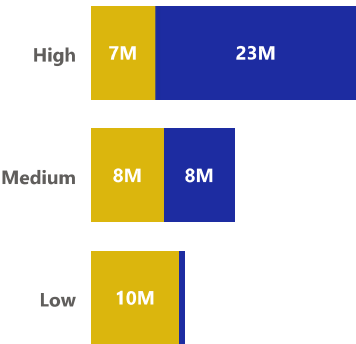
Top 5 States



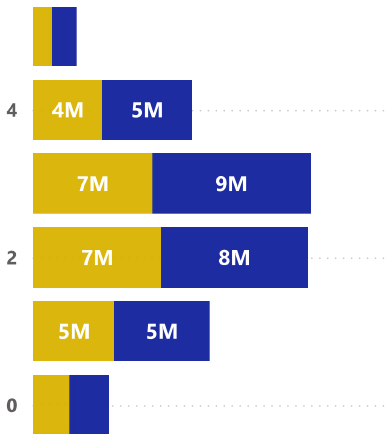
Revenue by Marital Status



Revenue by Income Group



Revenue by Dependent



Revenue by Education

