
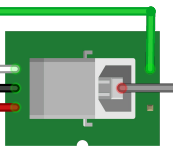


DO NOT TURN ON THE SWITCH WHEN THE PROGRAMMING USB PORT IS CONNECTED TO THE PC!!!

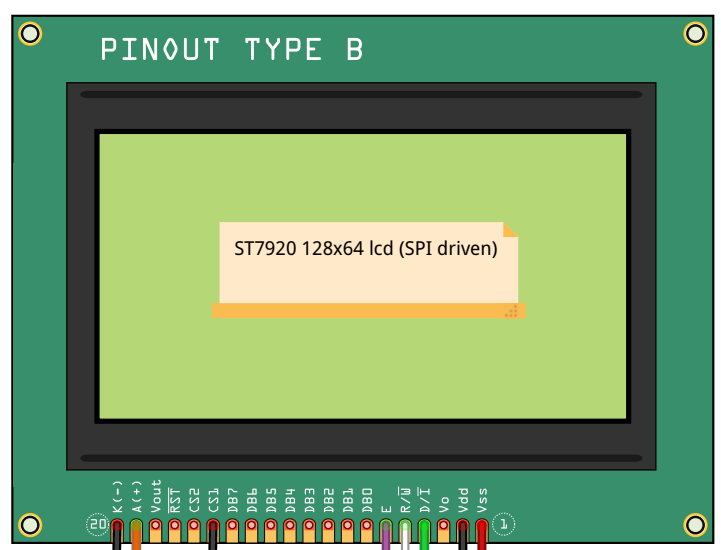
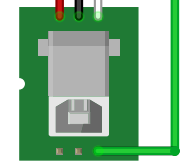
Any lipo or 18650 cell + charger/booster circuit



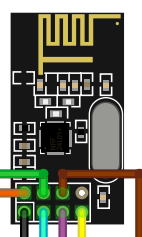
USB-B MALE PLUG
To be connected to the arduino. (- - - - - - - - - -)



PROGRAMMING USB PORT
USB-B FEMALE



NRF24L01 radio module



OTHER COMPONENTS:
6x Pot 10K (6mm shaft)
2x joystick breakout (ebay)
3x momentary button 12-14mm
2x flip switches 6mm shaft
1x on/off switch (standard size)
1x LED 5mm (color of choice)