



Overall



Vehicle Type



Revenue



Cancellation



Ratings

Total Bookings

103.02K

Total Booking Value

56.53M

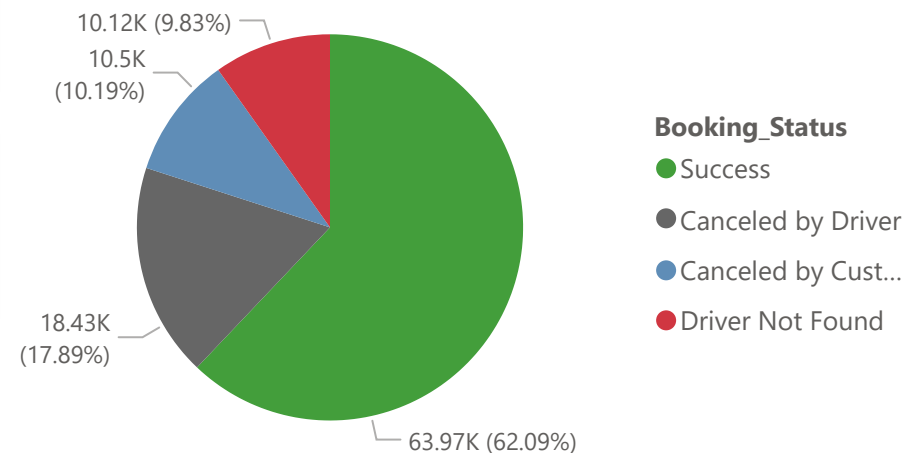
01-07-2024



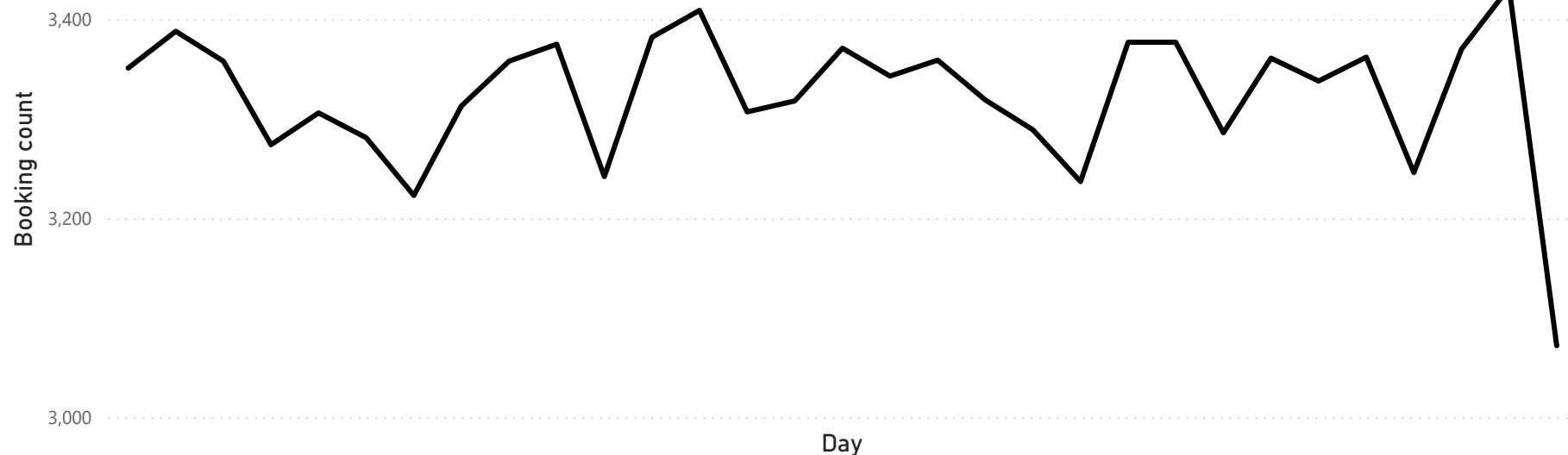
31-07-2024



Total Booking Value



Ride Volume Over Time





Overall



Vehicle Type



Revenue



Cancellation









Ratings

01-07-2024



31-07-2024



Vehicle Type	Total Booking Value	Success Booking Value	Avg. Distance Travelled	Total Distance Travelled
 Prime Sedan	8.30M	5.22M	15.76	235K
 Prime SUV	7.93M	4.88M	15.27	224K
 Prime Plus	7.99M	5.02M	15.45	227K
 Mini	7.99M	4.89M	15.51	226K
 Auto	8.09M	5.05M	6.24	92K
 Bike	7.99M	4.97M	15.53	228K
 E-Bike	8.18M	5.05M	15.58	231K



Overall



Vehicle Type



Revenue

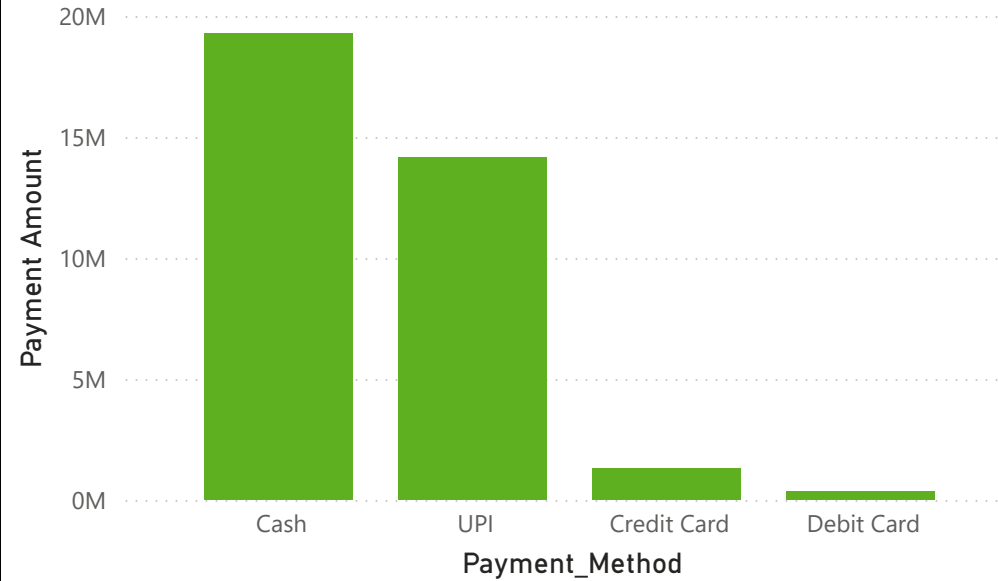


Cancellation



Ratings

Payment Amount by Payment_Method



Date

01-07-2024



31-07-2024



Customer_ID Sum of Booking_Value

CID836942 6019

CID353074 6110

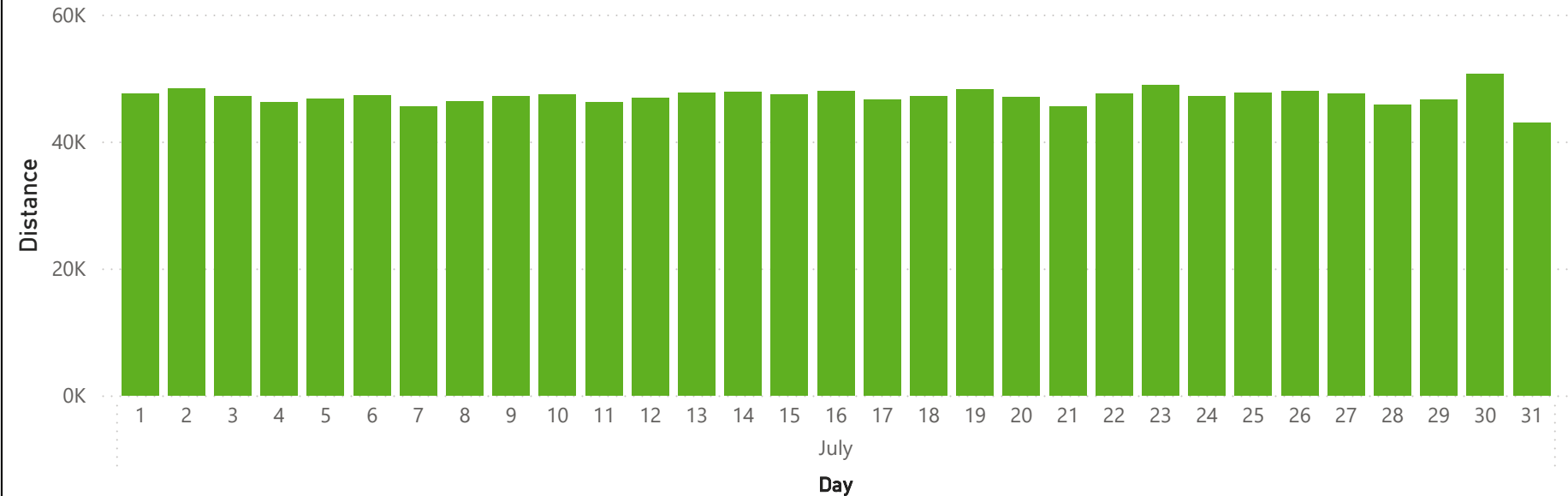
CID734557 6177

CID308763 6281

CID785112 8025

Total 32612

Distance by Month and Day





Overall



Vehicle Type



Revenue



Cancellation



Ratings

Date

01-07-2024



31-07-2024



Total Bookings

103.02K

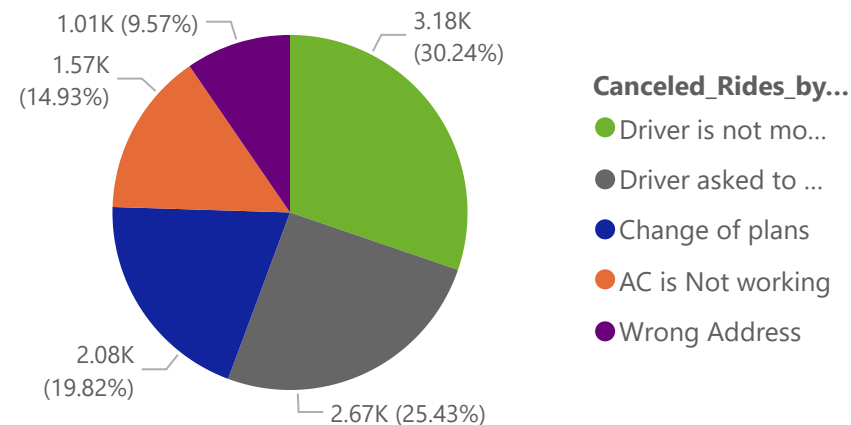
Success Bookings

63.97K

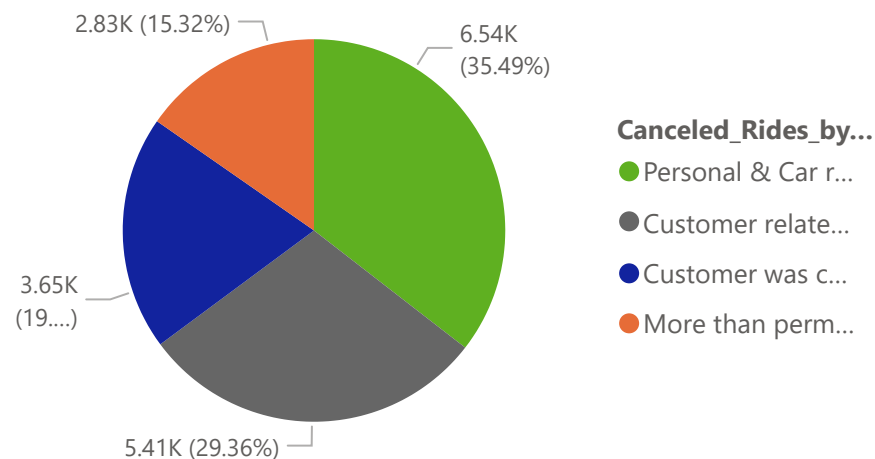
Total Earning

35.08M

Cancel_Rides_by_Customer



Cancel_Rides_by_Driver





Overall



Vehicle Type



Revenue



Cancellation



Ratings

Date

01-07-2024



31-07-2024



Drive Rating

Prime Sedan	Prime SUV	Prime Plus	Mini	Auto	Bike	E-Bike
2.52	2.46	2.47	2.48	2.49	2.48	2.48

Customer Rating

Prime Sedan	Prime SUV	Prime Plus	Mini	Auto	Bike	E-Bike
2.52	2.46	2.47	2.48	2.48	2.49	2.47