

# HR ANALYTICS DASHBOARD

DEPARTMENT

Human Resources

Research & Develop...

Sales

Attrition by Age

Male

Female

Count OF EMPid

1.416K

Sum of Attrition

229

AttritionRate

16.2%

Avg Age

36.92

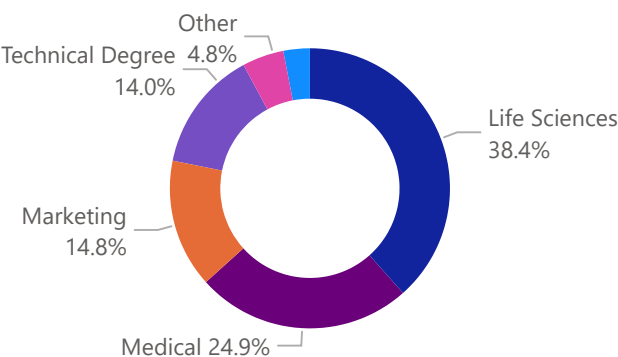
Avg Income

6.52K

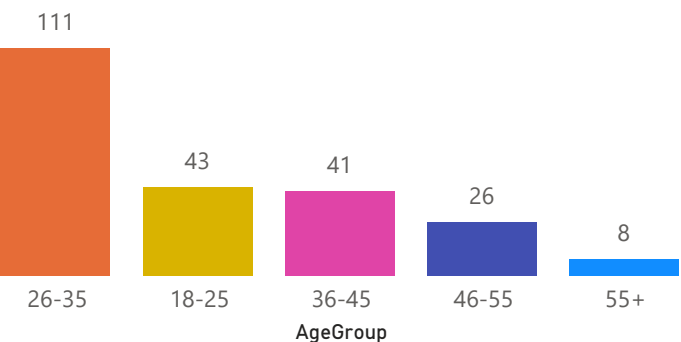
Avg Year at Company

7.04

Attrition by Education



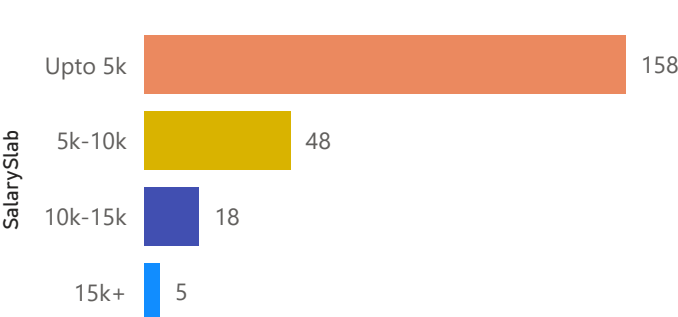
Attrition by Education



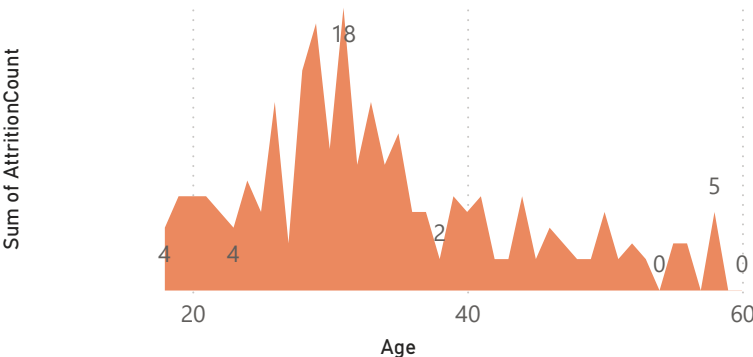
JobRole

	1	2	3	4	Total
Healthcare Representative	2	2	1	4	9
Human Resources	5	2	3	2	12
Laboratory Technician	18	8	21	13	60
Manager	1	2	1	1	5
Manufacturing Director	2	2	3	2	9
Research Director	0	1	1	0	2
Research Scientist	11	10	14	9	44
Sales Executive	16	9	18	12	55
Sales Representative	7	10	9	7	33
Total	62	46	71	50	229

Attrition by Education



Attrition by Age



Top 4 Attrition Companies

