

PIZZA SALES REPORT

Pizza Category

All

Day of Order

All

Month of Order

All



Home



Best/Worst Sellers

817.86K

Total Revenue

38.31

Average Order Value

49574

Total Pizzas Sold

21350

Total Orders

2.32

Average Pizzas Per Order

BUSIEST DAYS & TIMES

DAYS

Orders are highest on weekends, Friday/Saturday evenings.

MONTHLY

There are maximum orders from month of July and January.

SALES PERFORMANCE

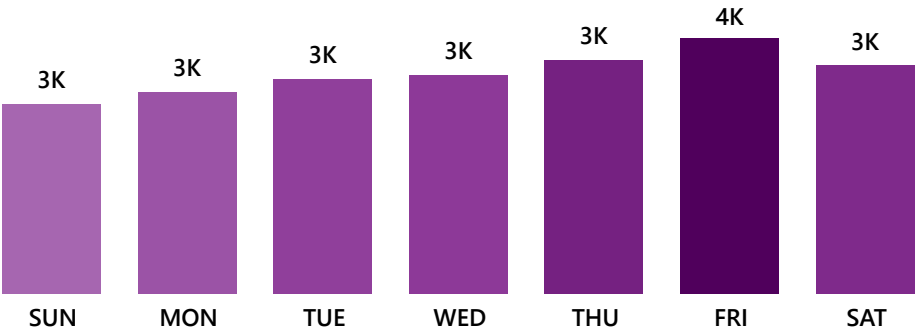
CATEGORY

Classic category of pizza contributes to Maximum Sales and Total Orders

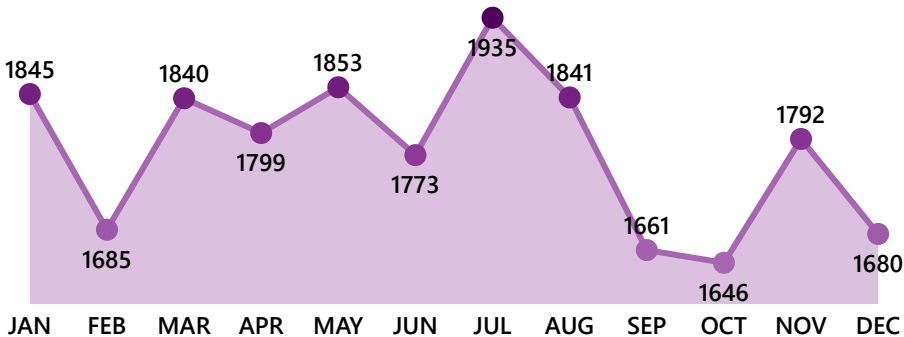
SIZE

Large Size Pizza contributes to Maximum Sales

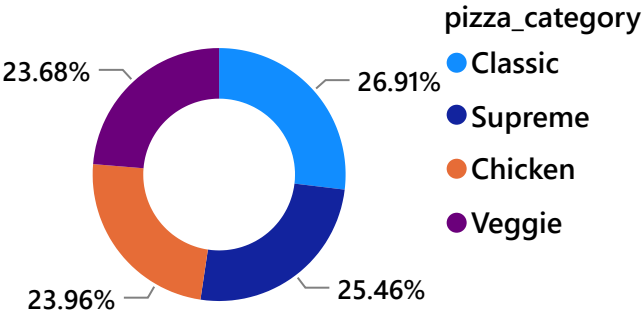
Daily Trend for Total Orders



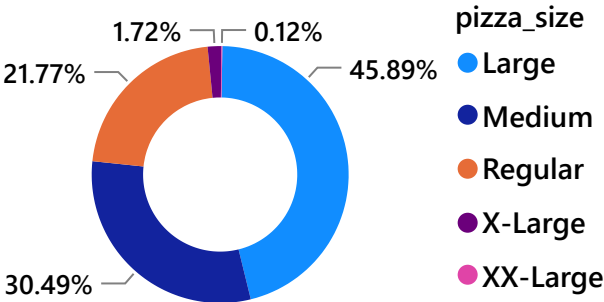
Monthly Trend for Total Orders



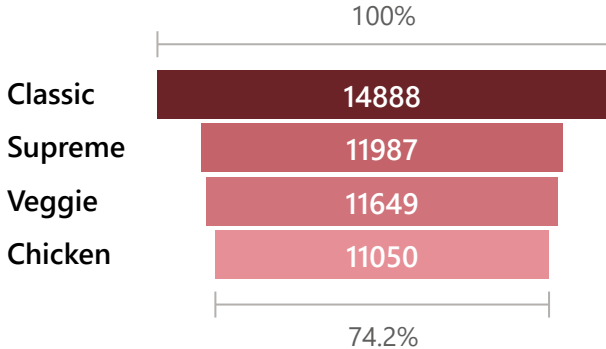
Percentage of Sales by Pizza Category



Percentage of Sales by Pizza Size



Total Pizzas Sold by Pizza Category



PIZZA SALES REPORT

Pizza Category

All

Day of Order

All

Month of Order

All



Home



Best/Worst Sellers

BEST SELLERS

REVENUE

The Thai Chicken Pizza contributes to maximum Revenue

QUANTITY

The Classic Deluxe Pizza contributes to maximum Revenue

TOTAL ORDERS

The Classic Deluxe Pizza contributes to maximum Revenue

WORST SELLERS

REVENUE

The Brie Carre Pizza has minimum Revenue

QUANTITY

The Brie Carre Pizza contributes to minimum Total Quantities

TOTAL ORDERS

The Brie Carre Pizza contributes to minimum Total Orders

817.86K

Total Revenue

38.31

Average Order Value

49574

Total Pizzas Sold

21350

Total Orders

2.32

Average Pizzas Per Order

Top 5 Pizzas by Revenue

The Thai C...	43.4K
The Barbe...	42.8K
The Califo...	41.4K
The Classi...	38.2K
The Spicy ...	34.8K

Top 5 Pizzas by Quantity

The Classi...	2.5K
The Barbe...	2.4K
The Hawai...	2.4K
The Peppe...	2.4K
The Thai C...	2.4K

Top 5 Pizzas by Total Orders

The Classi...	2.3K
The Hawai...	2.3K
The Peppe...	2.3K
The Barbe...	2.3K
The Thai C...	2.2K

Bottom 5 Pizzas by Revenue

The Spina...	15.6K
The Medit...	15.4K
The Spina...	15.3K
The Green...	14.0K
The Brie C...	11.6K

Bottom 5 Pizzas by Quantity

The Soppr...	1.0K
The Spina...	1.0K
The Calabr...	0.9K
The Medit...	0.9K
The Brie C...	0.5K

Bottom 5 Pizzas by Total Orders

The Chick...	16.7K
The Calabr...	15.9K
The Medit...	15.4K
The Spina...	15.3K
The Brie C...	11.6K