

FILTER PANEL

Outlet Location Type

All

Outlet Size

All

Item Type

All

1.20M

TOTAL SALES

140.99

AVERAGE SALES

9K

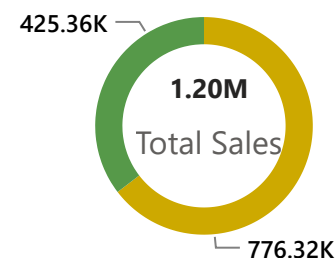
NUMBER OF ITMES

3.92

AVERAGE RATING

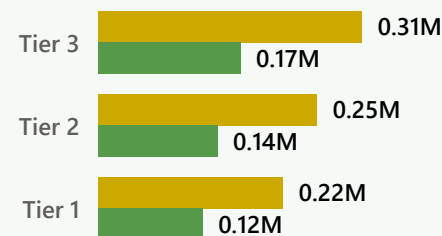
FAT CONTENT

Low Fat Regular

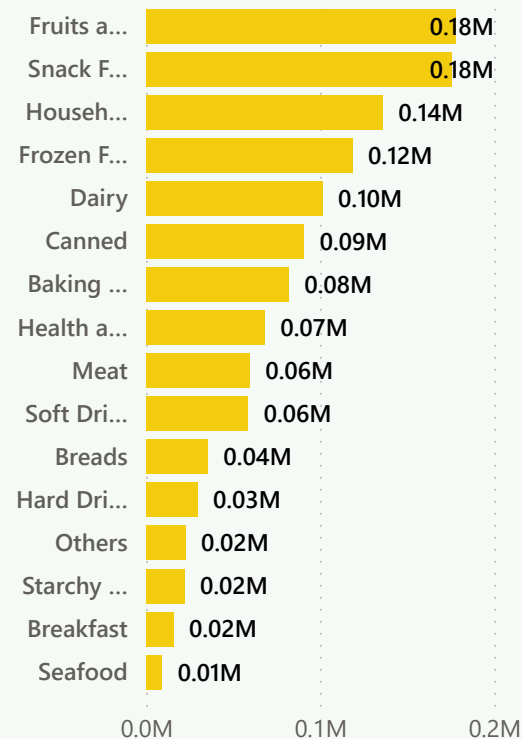


FAT BY OUTLET

Low Fat Regular



ITEM TYPE

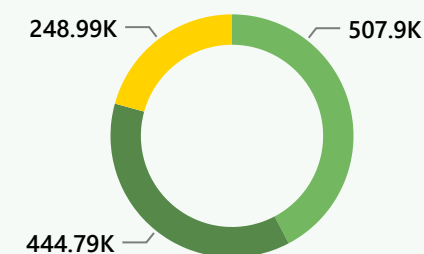


OUTLET ESTABLISHMENT

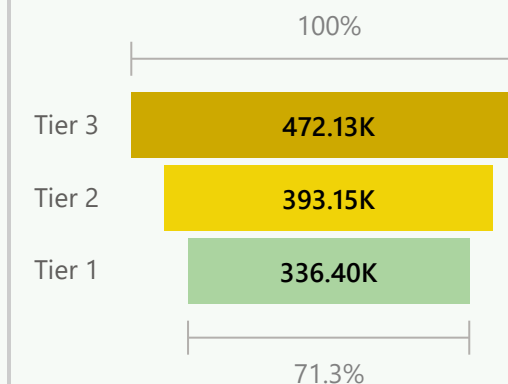


OUTLET SIZE

Medium Small High



OUTLET LOCATION



OUTLET TYPE

Outlet Type	Total Sales	No of items	Average Sales	Average Ratings	Item Visibility
Supermarket Type3	130.71K	935	139.80	3.91	54.80
Supermarket Type2	131.48K	928	141.68	3.93	56.62
Supermarket Type1	787.55K	5577	141.21	3.92	338.65
Grocery Store	151.94K	1083	140.29	3.93	113.57