

Credit Card Transaction Report

Count

655.7K

Total Interest

7.84M

Revenue

55.32M

Amount

44.5M

Week_Start_Date

All

Client_Num by IncomeGroup

Medium

Low

High

Client_Num by Card_Category

Silver

Blue

Gold

Platinum

Client_Num by Gender

F

M

Client_Num by Qtr

Q2

Q3

Q1

Q4

Client_Num by Qtr

Q4

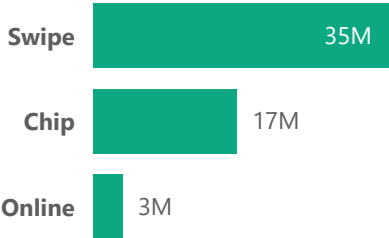
Q3

Q2

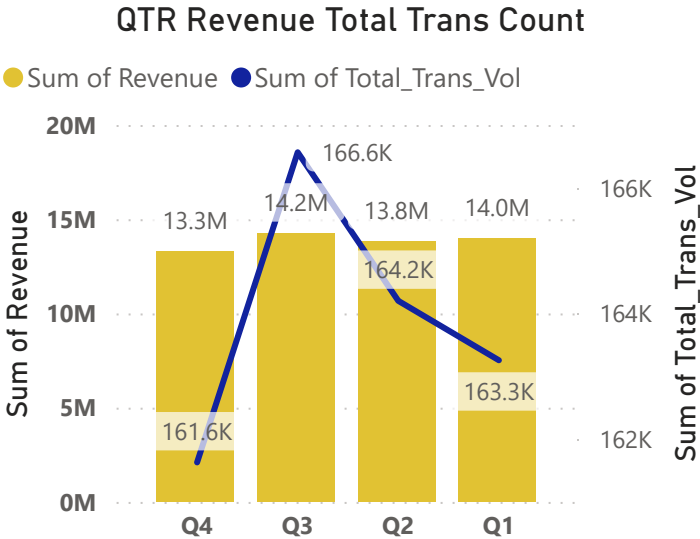
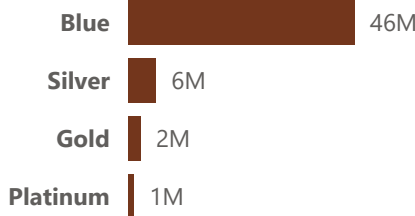
Q1

Card_Category	Sum of Interest_Earned	Sum of Revenue	Sum of Total_Trans_Amt
Blue	64,95,887.74	46139398	36957875
Gold	3,73,784.16	2454072	2024078
Platinum	1,61,629.05	1135608	953314
Silver	8,12,081.28	5586332	4586746
Total	78,43,382.23	55315410	44522013

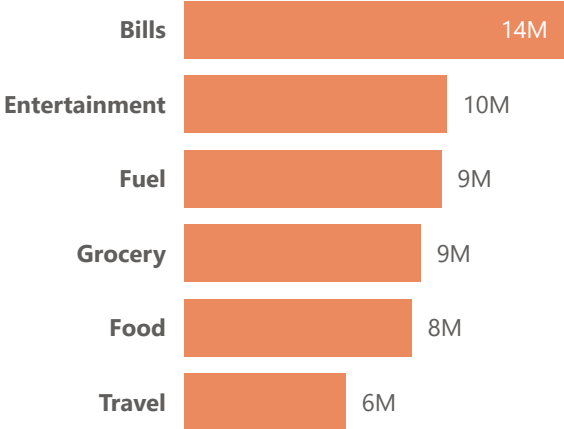
Sum of Revenue by Use Chip



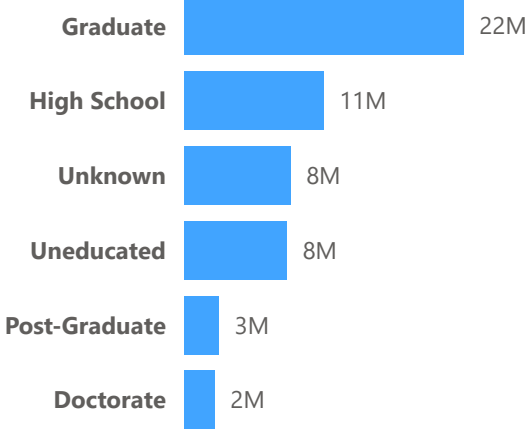
Sum of Revenue by Card_Category



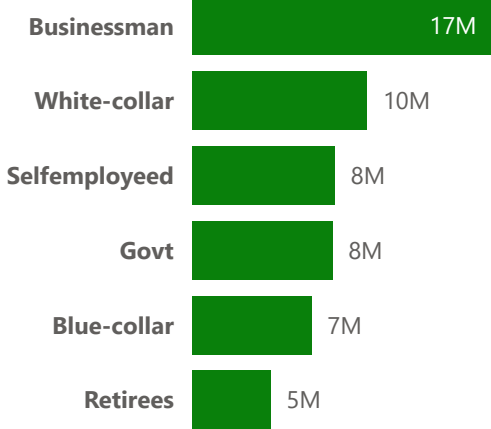
Sum of Revenue by Exp Type



Sum of Revenue by Education_Level



Sum of Revenue by Customer_Job



Credit Card Customer Report

Revenue

55.32M

Total Interest

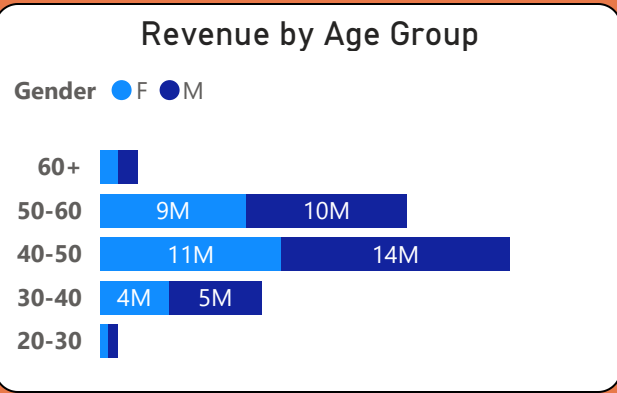
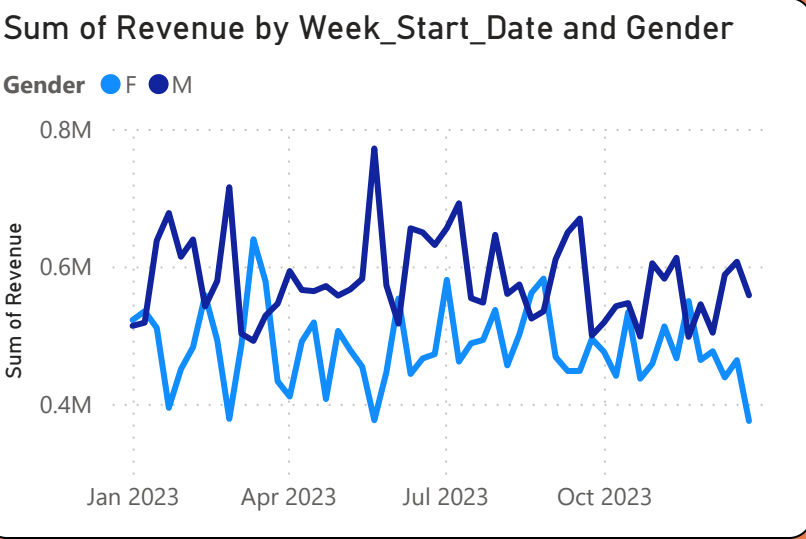
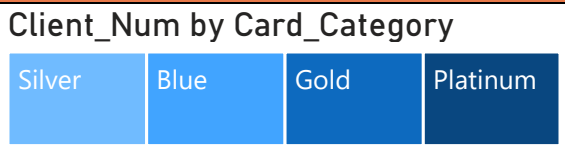
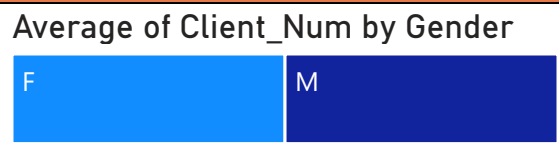
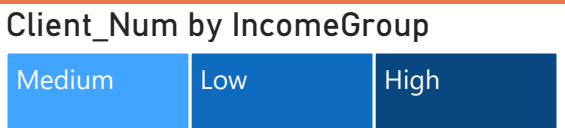
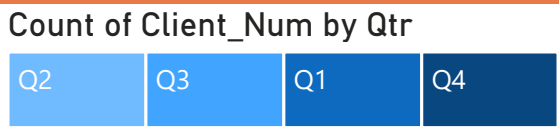
7.84M

Amount

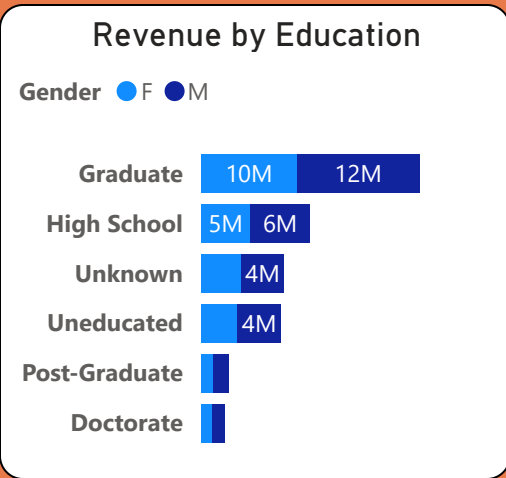
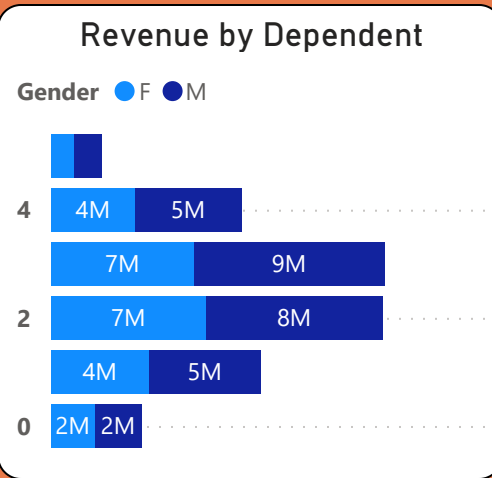
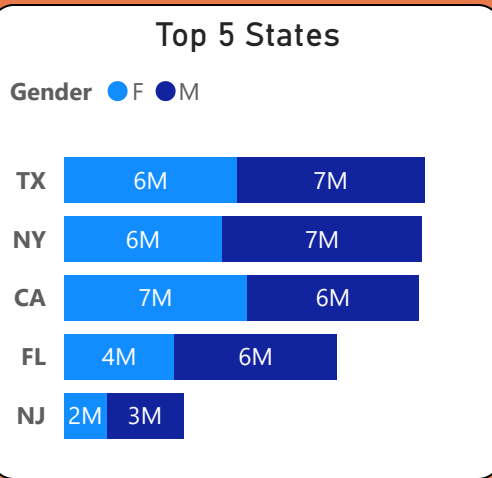
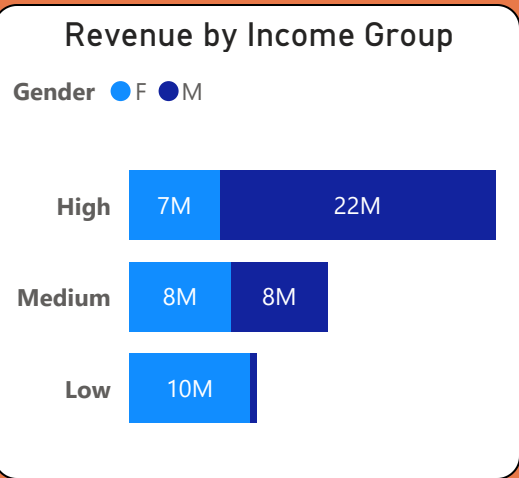
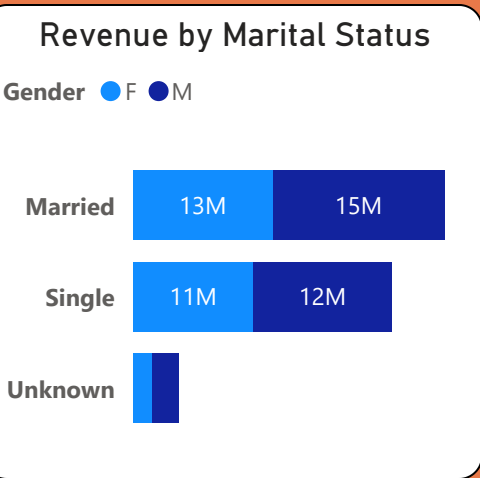
44.5M

CSS

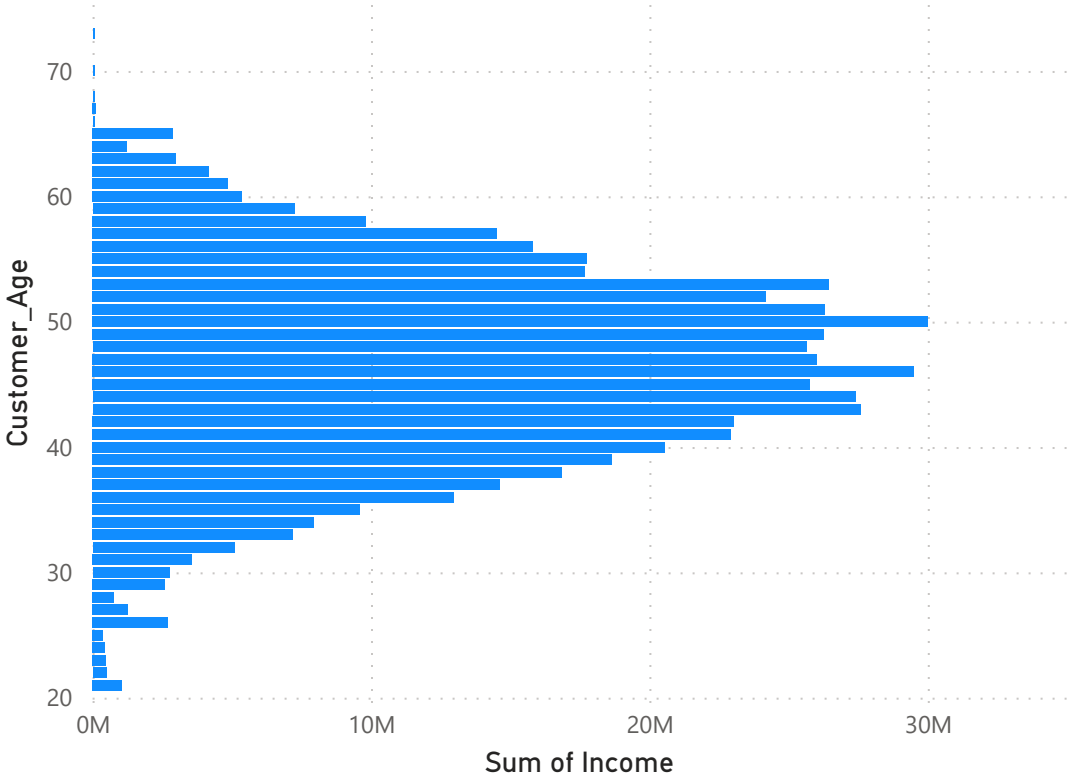
3.19



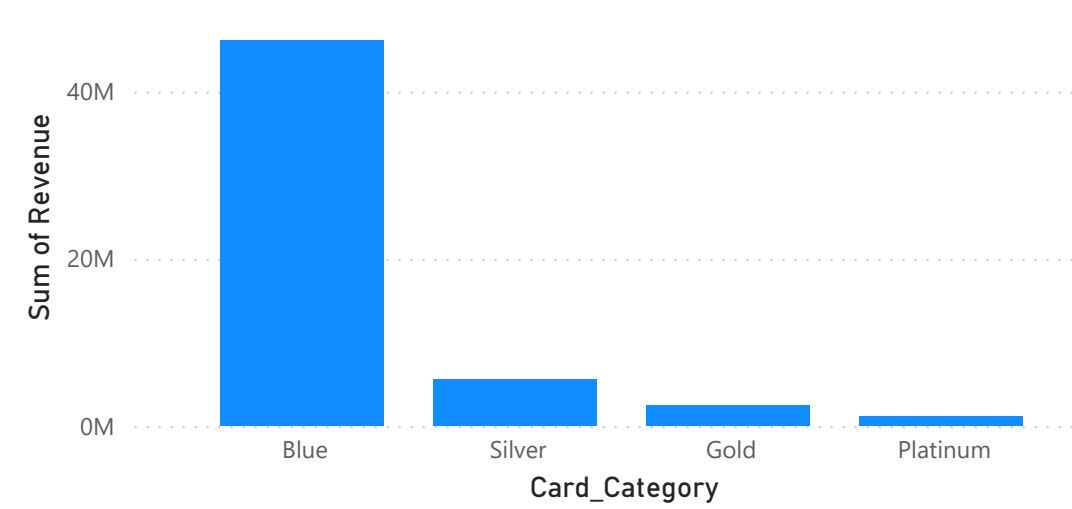
Customer_Job	Sum of Revenue	Sum of Interest_Earned	Sum of Income
Blue-collar	6904279	9,52,800.57	72262158
Businessman	17387832	25,39,390.31	186959919
Govt	8111701	11,60,016.37	88773989
Retirees	4535184	6,30,359.24	48675030
Selfemployed	8261758	11,19,741.81	75313288
White-collar	10114656	14,41,073.93	103930055
Total	55315410	78,43,382.23	575914439



Sum of Income by Customer_Age



Sum of Revenue by Card_Category



Week_Num	Week_num2	Sum of Revenue	Current_week_revenue	Previous_week_reven
Week-1	1	1035629	10,35,629.32	
Week-2	2	1053089	10,53,088.81	10,35,629.
Week-3	3	1148250	11,48,249.80	10,53,088.
Week-4	4	1071919	10,71,919.27	11,48,249.
Week-5	5	1064578	10,64,577.97	10,71,919.
Week-6	6	1121745	11,21,745.13	10,64,577.
Week-7	7	1099909	10,99,909.39	11,21,745.
Week-8	8	1071542	10,71,542.29	10,99,909.
Week-9	9	1093502	10,93,501.86	10,71,542.
Week-10	10	987820	9,87,820.46	10,93,501.
Week-11	11	1131281	11,31,280.79	9,87,820.
Week-12	12	1106533	11,06,532.92	11,31,280.
Week-13	13	978565	9,78,564.76	11,06,532.
Week-14	14	1003844	10,03,843.69	9,78,564.
Week-15	15	1056485	10,56,484.86	10,03,843.
Week-16	16	1082609	10,82,608.69	10,56,484.
Week-17	17	978441	9,78,441.30	10,82,608.
Total		55315410	9,33,134.43	10,70,439.