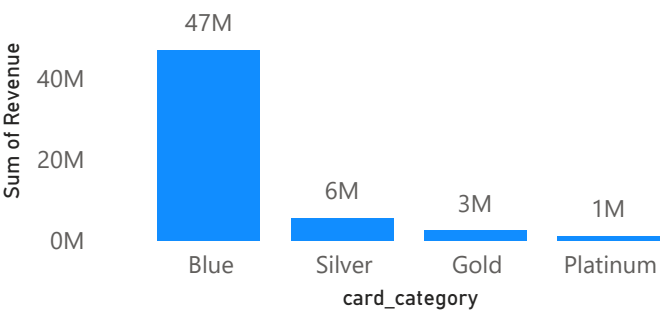


Sum of Revenue by card\_category



week_num2	previous_week_Revenue	current_week_Revenue	wow_revenue
53	933134	1201601	28.8%
52	1070439	933134	-12.8%
51	1026549	1070439	4.3%
50	980152	1026549	4.7%
49	1008777	980152	-2.8%

# Credit Card Transaction Report



week\_start\_date  
All

Revenue  
56.5M

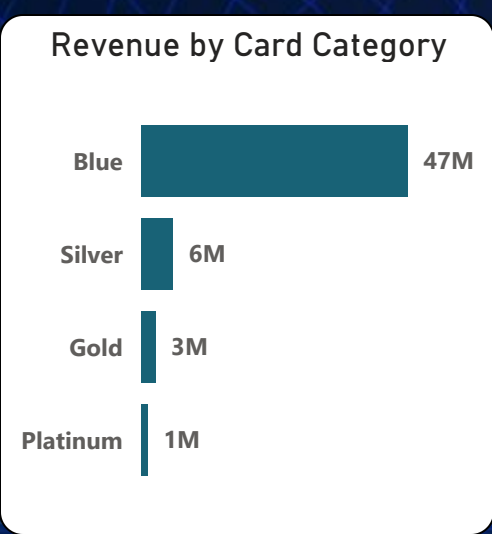
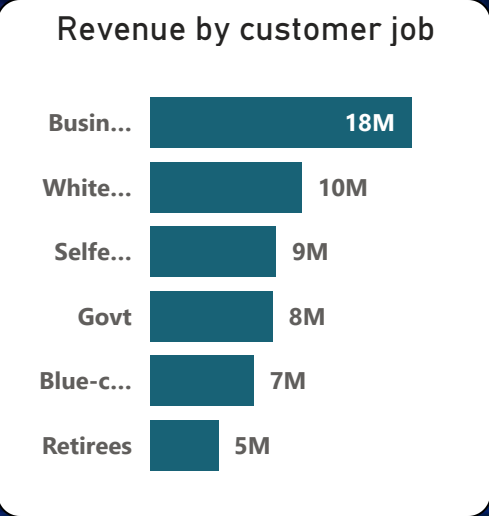
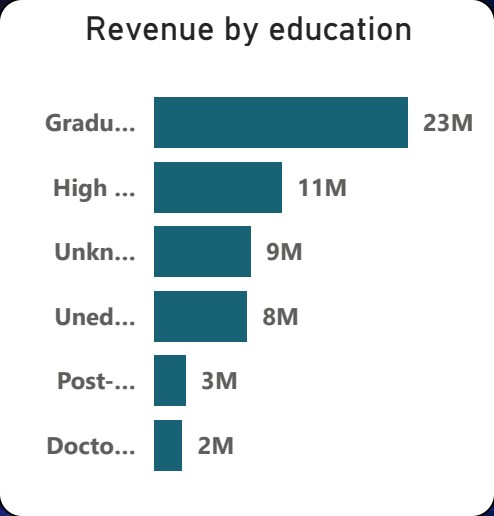
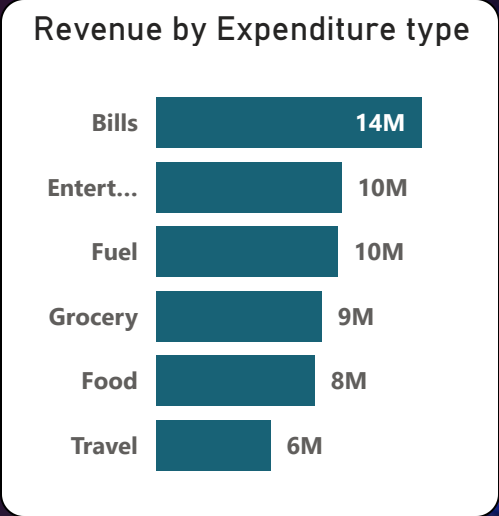
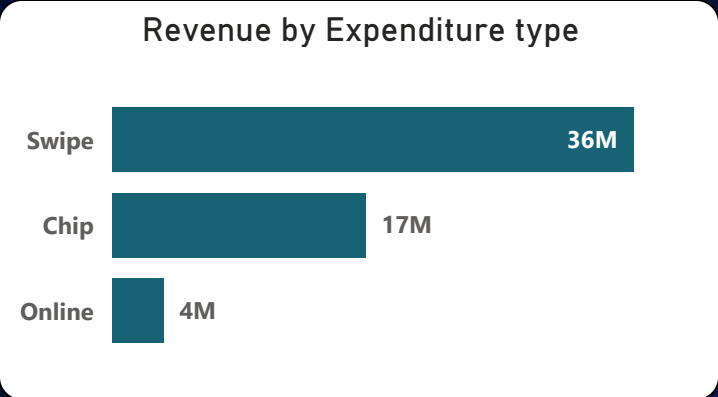
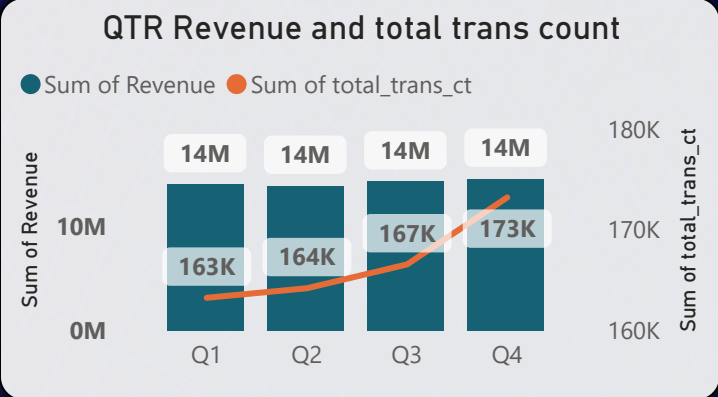
Amount  
45.5M

Count  
667.2K

Total interest  
8.0M



card_category	Sum of Revenue	Sum of total_trans_amt
Platinum	1135608	953314
Gold	2533682	2091362
Silver	5659109	4647596
Blue	47188612	37840749
Total	56517011	45533021



# Credit Card Customer Report

Q4

Q3

Q2

Q1

week\_start\_date

All

Total Revenue

56.5M

Total Income

588M

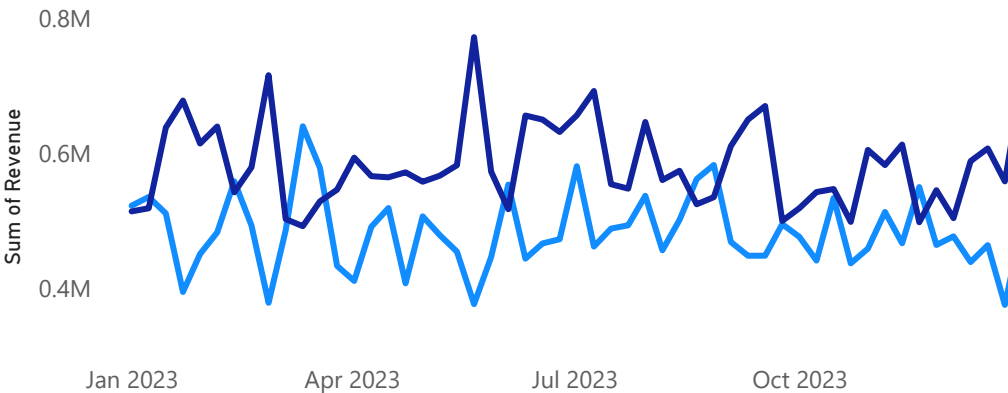
CSS

3.2

Total interest

46

Revenue by week



Revenue by Age Group

40-50

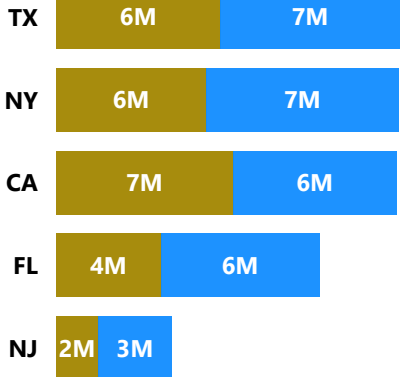
21M

25M

30-40

20-30

Top 5 State



Revenue by Marital stat

Married

13M

16M

Single

11M

13M

Unknown

Revenue by income group

Med

16M

30M

Low

10M

Revenue by Dependent count

2M

4

16M

2

15M

0

4M

Revenue by Education

Gradu...

10M

13M

High ...

5M

6M

Unkn...

4M

4M

Uned...

4M

5M

Post-...

4M

4M

Docto...

4M

4M

customer_job	Sum of Revenue	Sum of interest_earned
Businessman	17697472	25,84,604.01
White-collar	10283124	14,64,690.92
Govt	8335534	11,82,230.84
Selfemployeed	8542826	11,41,510.40
Blue-collar	7040606	9,67,751.42
Total	56517011	79,82,479.81