

HR ANALYSIS REPORT

All

Job Satisfaction

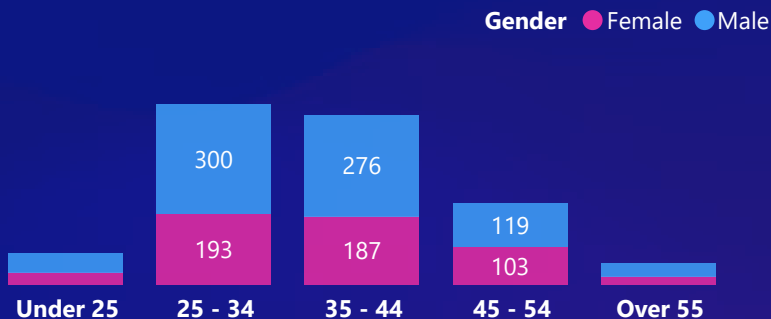
Job Role	1	2	3	4	Total
Healthcare Representative	25	18	38	41	122
Human Resources	8	14	9	11	42
Laboratory Technician	44	43	72	76	235
Manager	21	20	25	27	93
Manufacturing Director	23	27	48	34	132
Research Director	14	16	24	21	75
Research Scientist	48	49	85	87	269
Sales Executive	63	47	81	99	290
Sales Representative	8	19	21	18	66
Total	254	253	403	414	1324

Gender

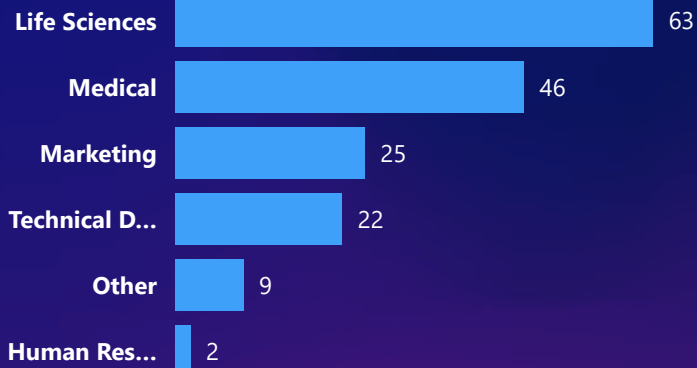
Female

Male

Employee by Age Group



Attrition by Education Field



Total employee

1324

Attrition count

167

Attrition rate

13%

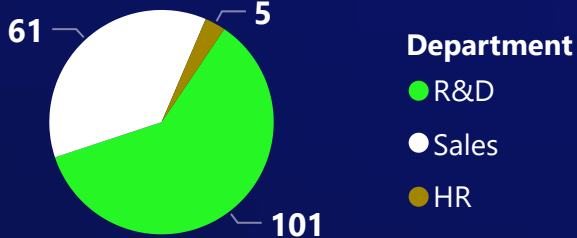
Active employee

1157

Average Age

37

Attrition count by Department



Attrition count by Gender for different Age Group

