

Tips Analysis

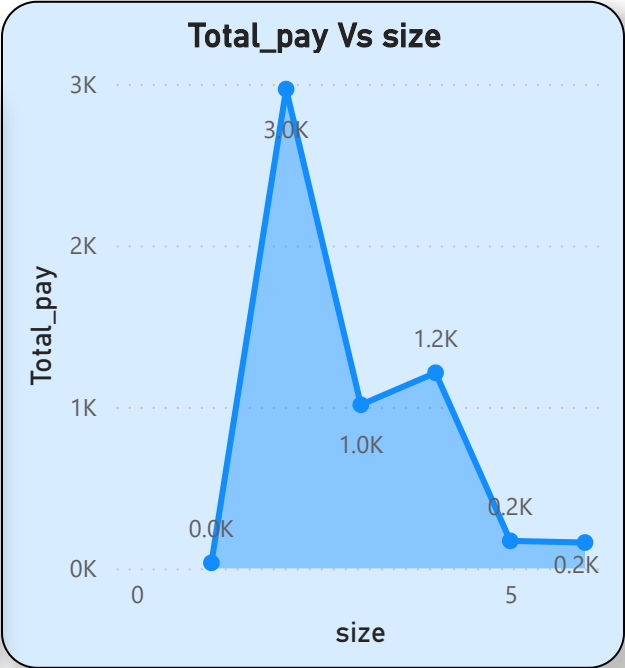
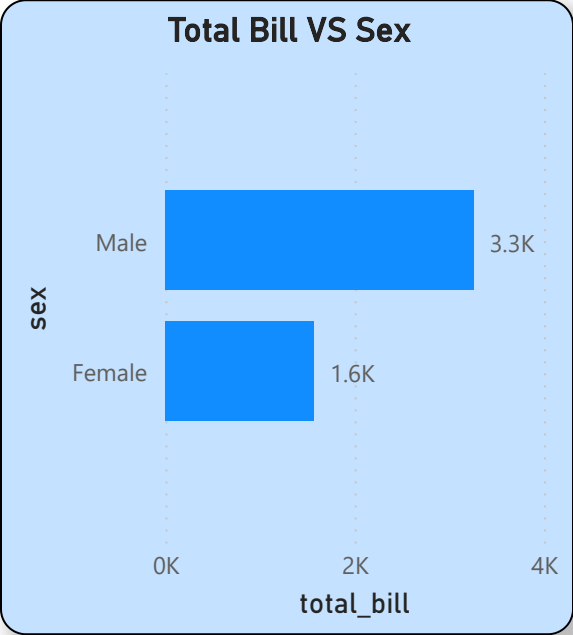
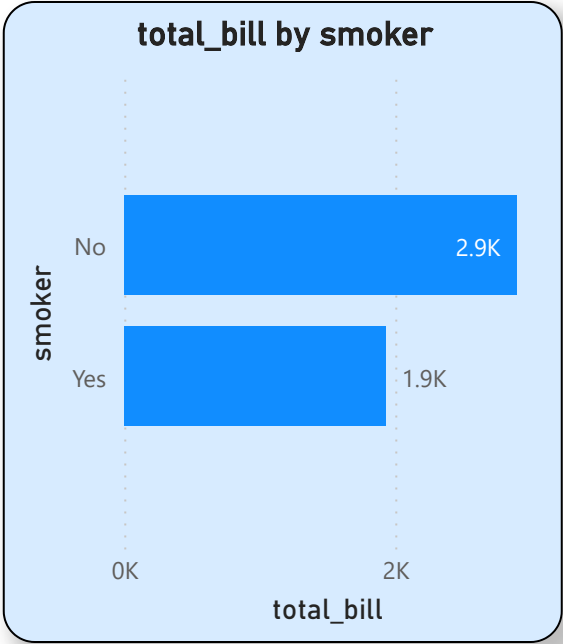
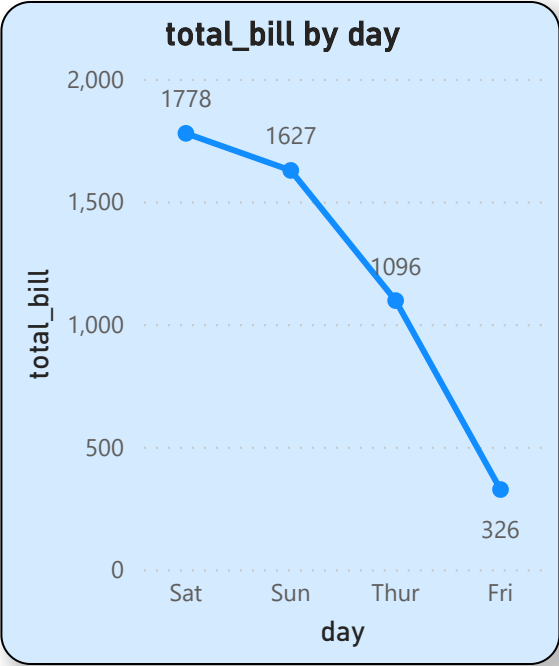
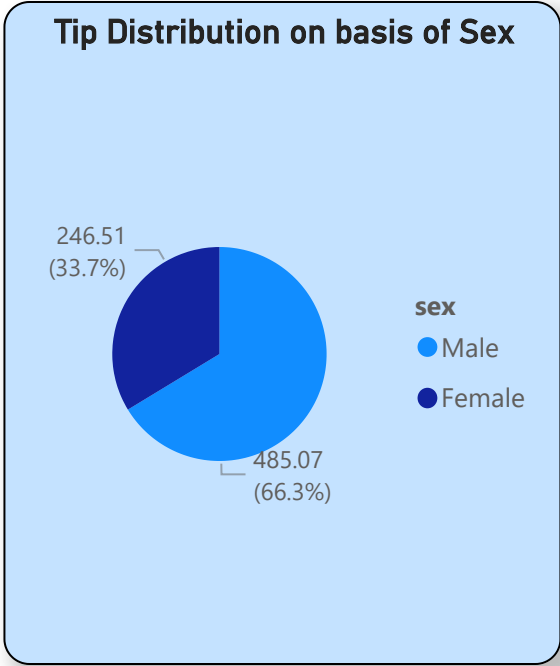


TABLE					
day	size	sex	tip	total_bill	Total_pay
Sun	163	Male	186.78	1,269.46	1,456.24
Sat	156	Male	181.95	1,227.35	1,409.30
Thur	73	Male	89.41	561.44	650.85
Thur	79	Female	82.42	534.89	617.31
Sat	63	Female	78.45	551.05	629.50
Sun	53	Female	60.61	357.70	418.31
Fri	21	Male	26.93	198.57	225.50
Fri	19	Female	25.03	127.31	152.34
Total	627		731.58	4,827.77	5,559.35

Report

At 1,778.40, Sat had the highest total_bill and was 445.72% higher than Fri, which had the lowest total_bill at 325.88.

Sat had the highest total_bill at 1,778.40, followed by Sun, Thur, and Fri.

Sat accounted for 36.84% of total_bill.

Female had 1,570.95 total_bill and Male had 3,256.82.

5.56K
Total_pay

60.81
Max of Total_pay

22.78
Average of Total_pay

4.07
Min of Total_pay