

# blinkit

India's Last Minute App

Outlet Location...

All

Outlet Size

All

Item Type

All

Clear all slicers

\$1.20M

TOTAL SALES

8523

NO OF ITEMS

\$141

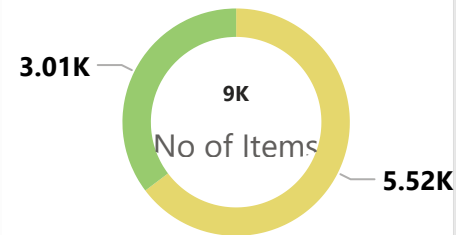
AVERAGE SALES

3.9

AVERAGE RATING

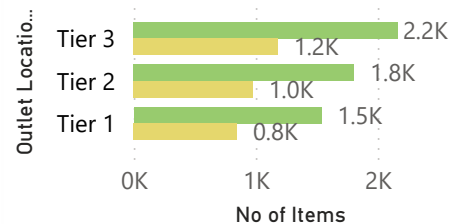
## Fat Content

Low Fat Regular

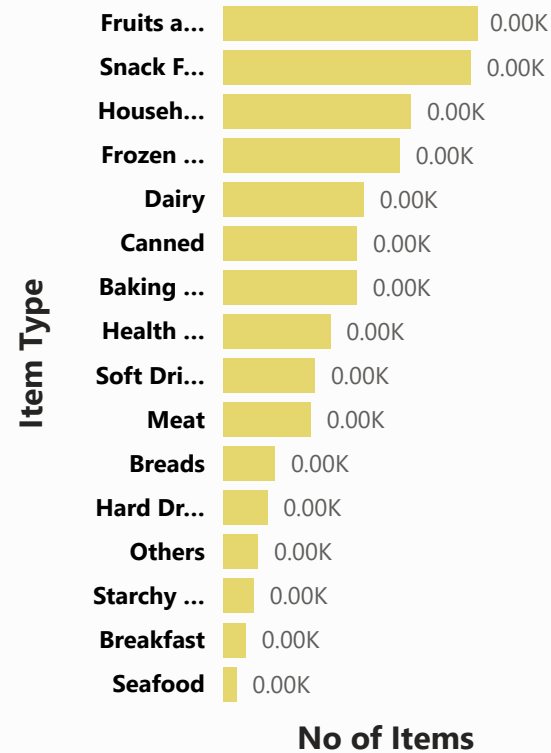


## Fat Content by Outlet Location

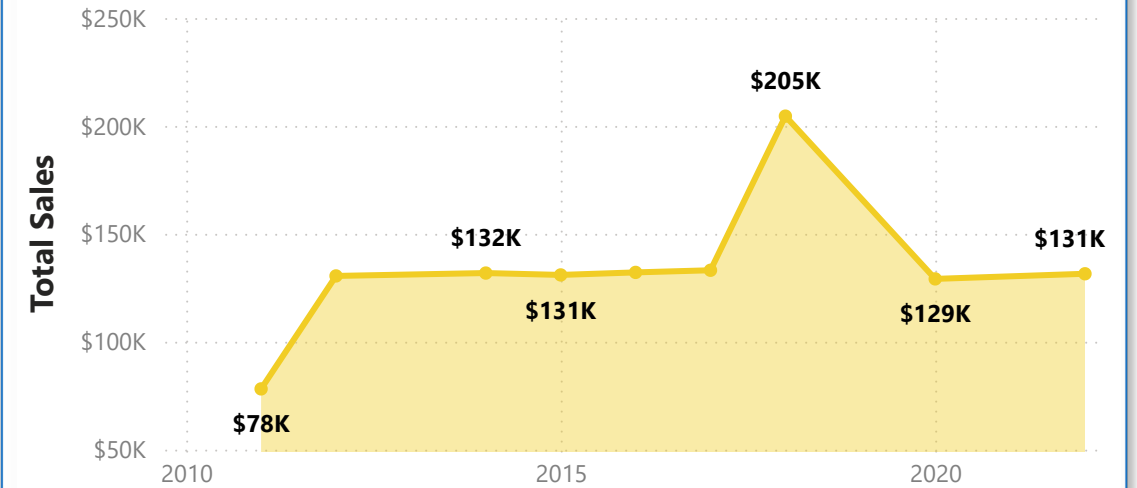
Low Fat Regular



## Item Type

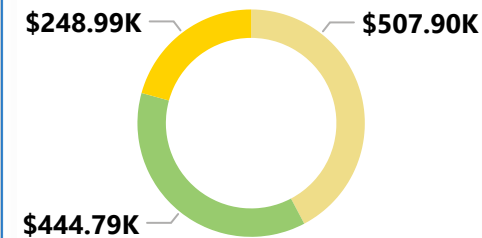


## Outlet Establishment Year

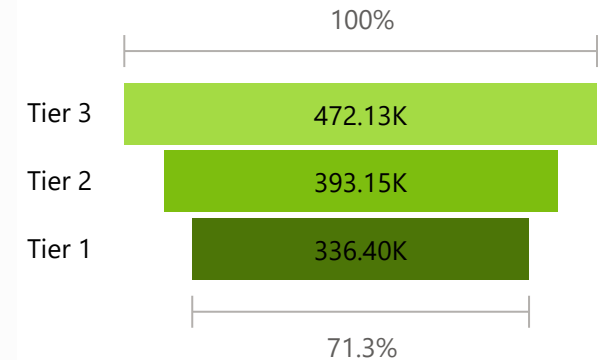


## Fat Content

Medium Small High



## Outlet Location Type



Outlet Type	Total Sales	No of Items	Average Sales	Average Rating	Sum of Item Visibility
Grocery Store	\$151.94K	1083	\$140.29	4	113.57
Supermarket Type1	\$787.55K	5577	\$141.21	4	338.65
Supermarket Type2	\$131.48K	928	\$141.68	4	56.62
Supermarket Type3	\$130.71K	935	\$139.80	4	54.80