



## Papollo Hospitals : Leads Flow Dashboard

Patient\_ID

All



Admit Date

05-Dec-22



Discharge Date

12-Jan-23



Follow Up Date

10-Dec-22



Bill Amount

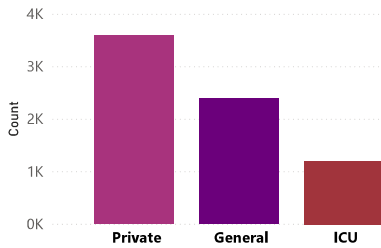
₹190.43M

Date Range

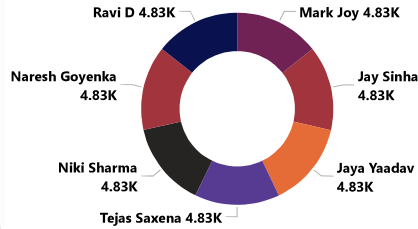
12-01-2023

07-03-2024

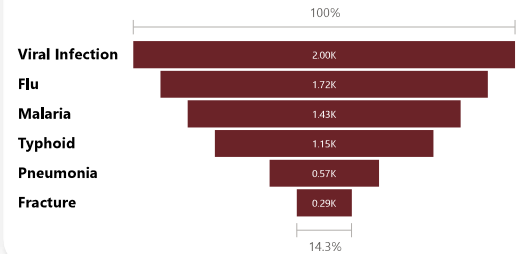
### Bed Occupancy



### Feedback Volume per Doctor



### Diagnosis-wise Patient Count



### Bed Occupancy

Health Insurance Amount • Billing Amount

